
# **Arizona State University**





**Five Year Campus Master Plan Update** Summary for Arizona Board of Regents June 2012

## **Purpose**

- Re-energize/<u>re-design the university</u> into an advanced physical/technical learning environment
- <u>Update plans and respond to changes</u> since the 2006 Comprehensive Master Plan was completed
- Provide campus <u>planning guidelines with flexibility</u> to respond to frequent changes in academic and research needs and priorities
- Identify site <u>opportunities and capacities</u> to meet 2020 space needs, based on <u>projected</u> <u>enrollment and research growth</u>
- Establish <u>architecture and landscape guidelines</u> to assist in achieving design excellence and campus cohesiveness
- Incorporate <u>ASU's sustainability goals and principles</u> into the master plan and guidelines and utilize all as teaching opportunities
- Illustrate <u>key planning elements</u> to guide growth and improvements, such as land use, building pads, open space, and access management



## Plan Influences

- ASU's 2020 Strategic Business Framework
- Increased research to +/- \$700 million annual (mega research class)
- Academic changes
- Increased focus on enhancing learning intensity and success
- On campus residential growth
- Commitment to sustainability
- Campus Physical Population Capacity:

**15,000** Downtown Phoenix Campus

**15,000** Polytechnic Campus

**15,000** West Campus

**60,000** Tempe Campus

105,000 Total





# **One University in Many Places**





## **Campus Metrics**

#### **Downtown Phoenix Campus**

	Existing	Plan Capacity
Headcount	10,296	15,000
Beds	1,225 (12%)	3,750 (25%)
Total GSF	1.6 mil.	3.8 mil.
Acad/Rsrch GSF	1.2 mil.	2.4 mil.
Parking Spaces	1,040	TBD
T-1-1 A	20	20
Total Acreage	20	20

#### **Polytechnic Campus**

	Existing	Plan Capacity
Headcount	4,877	15,000
Beds	1,306 (26%)	3,750 (25%)
Total GSF	2.1 mil.	4.8 mil.
Acad/Rsrch GSF	1.1 mil.	2.6 mil.
Parking Spaces	3,167	TBD
Academic/Research/Support Acres		295
Development Acres	-	318
Total Acreage	613	613

#### **West Phoenix Campus**

	Existing	Plan Capacity
Headcount	5,916	15,000
Beds	337 (6%)	3,000 (20%)
Total GSF	0.86 mil.	2.9 mil.
Acad/Rsrch GSF	0.75 mil.	1.8 mil.
Parking Spaces	2,811	TBD
Academic/Research/Support Acres	-	208
Development Acres	:*:	70
Total Acreage	278	278

#### **Tempe Campus**

	Existing	Plan Capacity
Headcount	51,469	60,000
Beds	10,432 (20%)	15,000 (25%)
Total GSF	15.9 mil.	19.3 mil.
Acad/Rsrch GSF	8.9 mil.	10.6 mil.
Parking Spaces	18,118	18,118
Academic/Research/Support Acres	•	498
Development Acres	*	136
Total Acreage	634	634
A STATE OF THE STA		



## **Architectural Guidelines**

#### **Guideline Goals:**

- Institute greater continuity into architectural design
- Integrate new buildings into existing campus fabric

### **Guideline Principles:**

- Pedestrian friendly "edges"
- Reflect neighboring materials
- Porosity at ground level
- Create exterior gathering spaces
- Central courtyards











Five Year Campus Master Plan Update: Summary for Arizona Board of Regents June 2012

## Landscape Architectural Guidelines

#### **Guideline Goals:**

- Form a common visual and functional environment
- Create individual campus identities
- Demonstrate commitment to sustainability

### **Guideline Principles:**

- Sustainable landscapes
- Cohesive visual identity
- Enhance human comfort












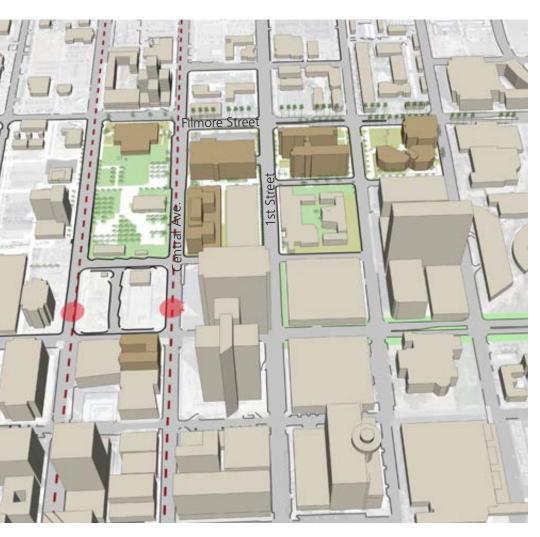
Five Year Campus Master Plan Update: Summary for Arizona Board of Regents June 2012

**Downtown Phoenix Campus Master Plan** 





## **Downtown Phoenix Campus Growth**







PROPOSED PARKING STRUCTURE

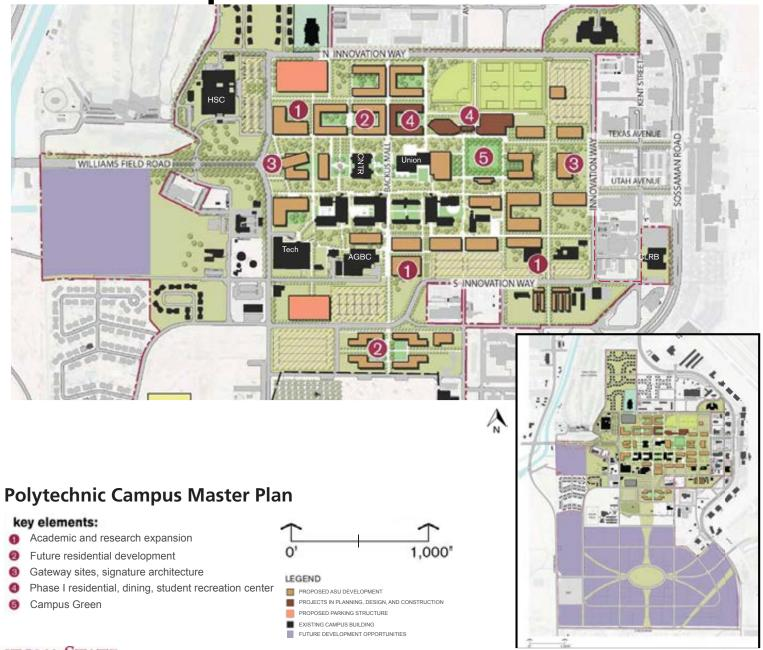
PROPOSED ACADEMIC

PROPOSED RESIDENTIAL/STUDENT LIFE





**Polytechnic Campus Master Plan** 






## **Polytechnic Campus Growth**



**Existing Conditions Model** 



**Proposed Conditions Model** 



PROPOSED RESIDENTIAL/STUDENT LIFE

**EXISTING BUILDINGS** 



## **West Campus Master Plan**



#### key elements:

- Academic expansion
- Future residential development
- Future development opportunity
- Phase I residential, dining, student recreation center





## **West Campus Growth**



EXISTING BUILDINGS

#### existing conditions



PROPOSED ACADEMIC

PROPOSED PARKING STRUCTURE

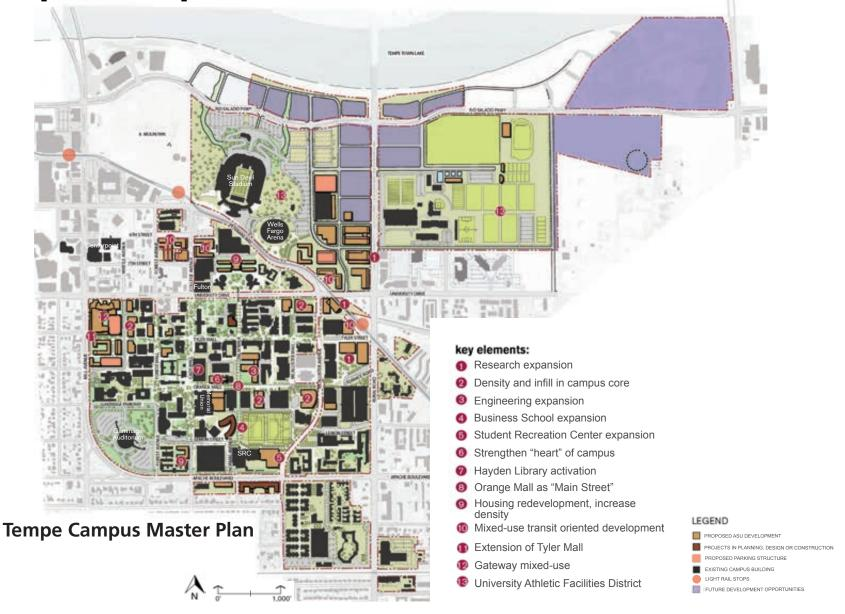
PROPOSED RESIDENTIAL/STUDENT LIFE

FUTURE DEVELOPMENT OPPORTUNITIES

recommendations

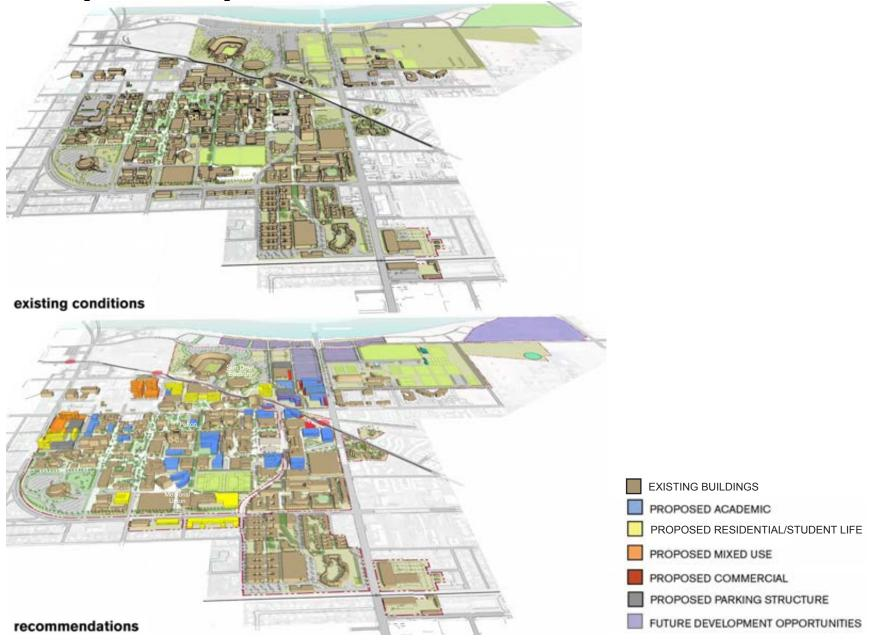


## **Tempe Campus Master Plan**





**Tempe Campus Growth** 













Five Year Campus Master Plan Update: Summary for Arizona Board of Regents June 2012