[MS-SSTR-Diff]:

Smooth Streaming Protocol

Intellectual Property Rights Notice for Open Specifications Documentation

- **Technical Documentation.** Microsoft publishes Open Specifications documentation ("this documentation") for protocols, file formats, data portability, computer languages, and standards support. Additionally, overview documents cover inter-protocol relationships and interactions.
- **Copyrights**. This documentation is covered by Microsoft copyrights. Regardless of any other terms that are contained in the terms of use for the Microsoft website that hosts this documentation, you can make copies of it in order to develop implementations of the technologies that are described in this documentation and can distribute portions of it in your implementations that use these technologies or in your documentation as necessary to properly document the implementation. You can also distribute in your implementation, with or without modification, any schemas, IDLs, or code samples that are included in the documentation. This permission also applies to any documents that are referenced in the Open Specifications documentation.
- No Trade Secrets. Microsoft does not claim any trade secret rights in this documentation.
- Patents. Microsoft has patents that might cover your implementations of the technologies described in the Open Specifications documentation. Neither this notice nor Microsoft's delivery of this documentation grants any licenses under those patents or any other Microsoft patents. However, a given Open Specifications document might be covered by the Microsoft Open Specifications Promise or the Microsoft Community Promise. If you would prefer a written license, or if the technologies described in this documentation are not covered by the Open Specifications Promise or Community Promise, as applicable, patent licenses are available by contacting iplq@microsoft.com.
- **License Programs**. To see all of the protocols in scope under a specific license program and the associated patents, visit the Patent Map.
- Trademarks. The names of companies and products contained in this documentation might be
 covered by trademarks or similar intellectual property rights. This notice does not grant any
 licenses under those rights. For a list of Microsoft trademarks, visit
 www.microsoft.com/trademarks.
- **Fictitious Names**. The example companies, organizations, products, domain names, email addresses, logos, people, places, and events that are depicted in this documentation are fictitious. No association with any real company, organization, product, domain name, email address, logo, person, place, or event is intended or should be inferred.

Reservation of Rights. All other rights are reserved, and this notice does not grant any rights other than as specifically described above, whether by implication, estoppel, or otherwise.

Tools. The Open Specifications documentation does not require the use of Microsoft programming tools or programming environments in order for you to develop an implementation. If you have access to Microsoft programming tools and environments, you are free to take advantage of them. Certain Open Specifications documents are intended for use in conjunction with publicly available standards specifications and network programming art and, as such, assume that the reader either is familiar with the aforementioned material or has immediate access to it.

Support. For questions and support, please contact dochelp@microsoft.com.

Revision Summary

Date	Revision History	Revision Class	Comments
6/4/2010	0.1	Major	First Release.
7/16/2010	0.1	None	No changes to the meaning, language, or formatting of the technical content.
8/27/2010	0.1	None	No changes to the meaning, language, or formatting of the technical content.
10/8/2010	0.2	Minor	Clarified the meaning of the technical content.
11/19/2010	0.2	None	No changes to the meaning, language, or formatting of the technical content.
1/7/2011	0.2	None	No changes to the meaning, language, or formatting of the technical content.
2/11/2011	0.2	None	No changes to the meaning, language, or formatting of the technical content.
3/25/2011	0.2	None	No changes to the meaning, language, or formatting of the technical content.
5/6/2011	0.2.1	Editorial	Changed language and formatting in the technical content.
6/17/2011	0.3	Minor	Clarified the meaning of the technical content.
9/23/2011	0.3	None	No changes to the meaning, language, or formatting of the technical content.
12/16/2011	1.0	Major	Updated and revised the technical content.
3/30/2012	2.0	Major	Updated and revised the technical content.
7/12/2012	2.1	Minor	Clarified the meaning of the technical content.
10/25/2012	3.0	Major	Updated and revised the technical content.
1/31/2013	3.0	None	No changes to the meaning, language, or formatting of the technical content.
8/8/2013	4.0	Major	Updated and revised the technical content.
11/14/2013	5.0	Major	Updated and revised the technical content.
2/13/2014	6.0	Major	Updated and revised the technical content.
5/15/2014	6.0	None	No changes to the meaning, language, or formatting of the technical content.
6/30/2015	6.0	None	No changes to the meaning, language, or formatting of the technical content.
7/14/2016	7.0	Major	Significantly changed the technical content.
6/1/2017	7.0	None	No changes to the meaning, language, or formatting of the technical content.
9/15/2017	8.0	Major	Significantly changed the technical content.

Date	Revision History	Revision Class	Comments
3/16/2018	9.0	<u>Major</u>	Significantly changed the technical content.

Table of Contents

1	Int	oduction	. 6
	1.1	Glossary	
	1.2	References	. 7
	1.2.		
	1.2.	2 Informative References	. 8
	1.3	Overview	. 8
	1.4	Relationship to Other Protocols	10
	1.5	Prerequisites/Preconditions	10
	1.6	Applicability Statement	
	1.7	Versioning and Capability Negotiation	
	1.8	Vendor-Extensible Fields	
	1.9	Standards Assignments	
		-	
2		ssages1	
	2.1	Transport	
	2.2	Message Syntax	
	2.2.		
	2.2.		
		2.2.1 SmoothStreamingMedia	
		2.2.2 ProtectionElement	
		2.2.3 StreamElement	
		2.2.4 UrlPattern	
	2.	2.2.5 TrackElement	
		2.2.2.5.1 CustomAttributesElement	
		2.2.6 StreamFragmentElement	
		2.2.2.6.1 TrackFragmentElement	
	2.2.		
	2.2.		
		2.4.1 MoofBox	
		2.4.2 MfhdBox	
	2.	2.4.3 TrafBox	
	2.	2.4.4 TfxdBox	
	2.	2.4.5 TfrfBox	
	2.	2.4.6 TfhdBox	31
	2.	2.4.7 TrunBox	32
	2.	2.4.8 MdatBox	
	2.	2.4.9 Fragment Response Common Fields	34
	2.2.	5 Sparse Stream Pointer	35
	2.2.	6 Fragment Not Yet Available	36
	2.2.	7 Live Ingest	36
	2.	2.7.1 FileType	37
	2.	2.7.2 StreamManifestBox	
		2.2.7.2.1 StreamSMIL	38
	2.	2.7.3 LiveServerManifestBox	38
		2.2.7.3.1 LiveSMIL	39
	2.	2.7.4 MoovBox	40
		2.7.5 Fragment	
		2.2.7.5.1 Track Fragment Extended Header	
	2.2.		
_		-	
3		tocol Details4	
	3.1	Client Details	
	3.1.		
		1.1.1 Presentation Description	
		3.1.1.1.1 Protection System Metadata Description	43

	3	1.1.1.2 Stream Description	44
		3.1.1.1.2.1.1 Custom Attribute Description	
	3.	.1.1.1.3 Fragment Reference Description	
	2.1	3.1.1.1.3.1 Track-Specific Fragment Reference Description	
		.1.2 Fragment Description	45
	3.1.2	.1.1.2.1 Sample Description	
	3.1.2	Timers	
	3.1.3	Higher-Layer Triggered Events	
		.4.1 Open Presentation	
		.4.2 Get Fragment	
		.4.3 Close Presentation	
	3.1.5	Processing Events and Sequencing Rules	٦/ 47
		.5.1 Manifest Request and Manifest Response	
		.5.2 Fragment Request and Fragment Response	50
	3.1.6	Timer Events	
	3.1.7	Other Local Events	
	3.2	Server Details	
	3.2.1	Abstract Data Model	
	3.2.2	Timers	
	3.2.3	Initialization	
	3.2.4	Higher-Layer Triggered Events	
	3.2.5	Processing Events and Sequencing Rules	52
	3.2.6	Timer Events	53
	3.2.7	Other Local Events	
	3.3	Live Encoder Details	
	3.3.1	Abstract Data Model	
	3.3.2	Timers	
	3.3.3	Initialization	
	3.3.4	Higher-Layer Triggered Events	54
	3.3	.4.1 Start Stream	54
	3.3	.4.2 Stop Stream	55
	3.3.5	Processing Events and Sequencing Rules	
	3.3.6	Timer Events	
	3.3.7	Other Local Events	55
1	Droto	ocol Examples	E6
	4.1	Manifest Response	
	4.1 4.2	Fragment Request	
	4.2 4.3	Live Ingest Request	
	4.4	Stream Manifest	
	4.5	Live Server Manifest	
	4.6	Server Ingest Request	
		rity	
	5.1	Security Considerations for Implementers	
	5.2	Index of Security Parameters	59
6	Appe	ndix A: Product Behavior	60
7	Chan	ge Tracking	61
8	Inde	x	62

1 Introduction

The Smooth Streaming Protocol describes the wire format that is used to deliver (via HTTP) live and on-demand digital media, such as audio and video, in the following manners: from an encoder to a web server, from a server to another server, and from a server to an HTTP client. The use of an MPEG-4 ([MPEG4-RA])-based data structure delivery over HTTP allows seamless switching in near-real-time between different quality levels of compressed media content. The result is a constant playback experience for the HTTP client end user, even if network and video rendering conditions change for the client computer or device.

Sections 1.5, 1.8, 1.9, 2, and 3 of this specification are normative. All other sections and examples in this specification are informative.

1.1 Glossary

This document uses the following terms:

bit rate: A measure of the average bandwidth that is required to deliver a track, in bits per second (bps).

composition time: The time that a sample needs to be presented to the client, as defined in [ISO/IEC-14496-12].

decoding: The reversal of the encoding process, used by a client or server to correctly interpret a received object.

document type definition (DTD): A language that can be used to define the rules of an XML document, as specified in [XML] section 2.8.

DVR window: The length of time that content is available as DVR content.

encoding: A process that specifies a Content-Transfer-Encoding for transforming character data from one form to another.

fragment: An independently downloadable unit of media that comprises one or more samples.

HTTP cache proxy: A proxy that can deliver a stored copy of a response to clients.

live: Content that is streamed while it is still being encoded by an encoder.

manifest: Metadata about the presentation that allows a client to make requests for media.

media: Compressed audio, video, and text data that is used by the client to play a presentation.

media format: A well-defined format for representing audio or video as a compressed sample.

on-demand: A presentation that is available in its entirety when playback begins.

packet: A unit of audio media that defines natural boundaries for optimizing audio decoding.

parent track: A track with which one or more sparse tracks is associated, and that is used to transmit timing information for the sparse track. Parent stream fragments always contain the time stamp for the last sparse fragment.

presentation: A set of audio and video data streams and related metadata that are synchronized for playback on a client.

request: An HTTP message sent from the client to the server, as defined in [RFC2616].

response: An HTTP message sent from the server to the client, as defined in [RFC2616].

sample: The smallest fundamental unit (such as a frame) in which media is stored and processed.

sparse stream: A stream that contains one or more sparse tracks.

sparse track: A track that is characterized by fragments that occur at irregular time intervals. It can be used to send metadata to clients to support scenarios such as ad signaling. This contrasts with non-sparse streams (for example, audio, video) in which fragments are sent at regular time intervals. A sparse track is always associated with a non-sparse parent track that is used to transmit timing information for the sparse track. Each sparse fragment includes a reference to any sparse track fragments that are created immediately before it.

stream: A set of tracks interchangeable at the client when playing media.

track: A time-ordered collection of samples of a particular type (such as audio or video).

MAY, SHOULD, MUST, SHOULD NOT, MUST NOT: These terms (in all caps) are used as defined in [RFC2119]. All statements of optional behavior use either MAY, SHOULD, or SHOULD NOT.

1.2 References

Links to a document in the Microsoft Open Specifications library point to the correct section in the most recently published version of the referenced document. However, because individual documents in the library are not updated at the same time, the section numbers in the documents may not match. You can confirm the correct section numbering by checking the Errata.

1.2.1 Normative References

We conduct frequent surveys of the normative references to assure their continued availability. If you have any issue with finding a normative reference, please contact dochelp@microsoft.com. We will assist you in finding the relevant information.

[IETFDRAFT-HLS] Pantos, R., Ed., and May, W., "HTTP Live Streaming", draft-pantos-http-live-streaming-06, March 2011, http://tools.ietf.org/html/draft-pantos-http-live-streaming-06

[ISO/IEC-14496-12] International Organization for Standardization, "Information technology -- Coding of audio-visual objects -- Part 12: ISO base media file format", ISO/IEC 14496-12:2008, http://www.iso.org/iso/iso_catalogue/catalogue_tc/catalogue_detail.htm?csnumber=51533

[ISO/IEC-14496-3] International Organization for Standardization, "Information technology -- Coding of audio-visual objects -- Part 3: Audio", ISO/IEC 14496-3:2009, http://www.iso.org/iso/iso_catalogue/catalogue_tc/catalogue_detail.htm?csnumber=53943

[MPEG4-RA] The MP4 Registration Authority, "MP4REG", http://www.mp4ra.org

[MS-DTYP] Microsoft Corporation, "Windows Data Types".

[RFC2119] Bradner, S., "Key words for use in RFCs to Indicate Requirement Levels", BCP 14, RFC 2119, March 1997, http://www.rfc-editor.org/rfc/rfc2119.txt

[RFC2396] Berners-Lee, T., Fielding, R., and Masinter, L., "Uniform Resource Identifiers (URI): Generic Syntax", RFC 2396, August 1998, http://www.rfc-editor.org/rfc/rfc2396.txt

[RFC2616] Fielding, R., Gettys, J., Mogul, J., et al., "Hypertext Transfer Protocol -- HTTP/1.1", RFC 2616, June 1999, http://www.rfc-editor.org/rfc/rfc2616.txt

[SMIL2.1] Bulterman, D., Grassel, G., Jansen, J., Koivisto, A., Layaida, N., et al., Eds., "Synchronized Multimedia Integration Language (SMIL 2.1)", W3C Recommendation, December, 2005, http://www.w3.org/TR/SMIL2/

[XML] World Wide Web Consortium, "Extensible Markup Language (XML) 1.0 (Fourth Edition)", W3C Recommendation 16 August 2006, edited in place 29 September 2006, http://www.w3.org/TR/2006/REC-xml-20060816/

1.2.2 Informative References

[ISO/IEC-14496-15] International Organization for Standardization, "Information technology -- Coding of audio-visual objects -- Part 15: Advanced Video Coding (AVC) file format", ISO 14496-15, http://www.iso.org/iso/iso_catalogue/catalogue_tc/catalogue_detail.htm?csnumber=38573

[MSDN-VIH] Microsoft Corporation, "VIDEOINFOHEADER structure", http://msdn.microsoft.com/en-us/library/dd407325(VS.85).aspx

[RFC2326] Schulzrinne, H., Rao, A., and Lanphier, R., "Real Time Streaming Protocol (RTSP)", RFC 2326, April 1998, http://www.ietf.org/rfc/rfc2326.txt

[RFC3548] Josefsson, S., Ed., "The Base16, Base32, and Base64 Data Encodings", RFC 3548, July 2003, http://www.rfc-editor.org/rfc/rfc3548.txt

[RFC5234] Crocker, D., Ed., and Overell, P., "Augmented BNF for Syntax Specifications: ABNF", STD 68, RFC 5234, January 2008, http://www.rfc-editor.org/rfc/rfc5234.txt

[VC-1] Society of Motion Picture and Television Engineers, "VC-1 Compressed Video Bitstream Format and Decoding Process", SMPTE 421M-2006, April 2006, http://standards.smpte.org/content/978-1-61482-555-5/st-421-2006/SEC1.body.pdf+html?sid=dc1cd243-8c31-45a2-87c6-1695c5bc63e5

Note There is a charge to download the specification.

[WFEX] Microsoft Corporation, "Multiple channel audio data and WAVE files", March 2007, http://www.microsoft.com/whdc/device/audio/multichaud.mspx

1.3 Overview

The Smooth Streaming Transport Protocol provides a means of delivering media from encoders to servers (in the case of live streaming) and from servers to clients in a way that can be cached by standard HTTP cache proxies in the communication chain. Allowing standard HTTP cache proxies to respond to requests on behalf of the server increases the number of clients that can be served by a single server.

The following figure depicts a typical communication pattern for the protocol.

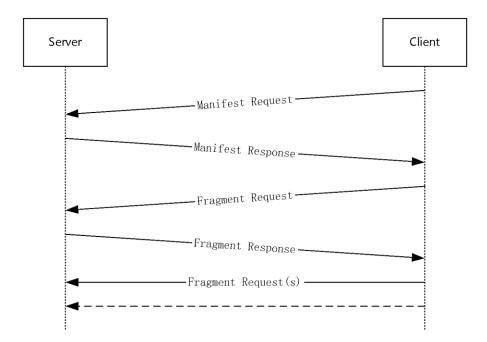


Figure 1: Typical communication sequence for the Smooth Streaming Transport Protocol

The first message in the communication pattern is a Manifest Request, to which the server replies with a Manifest Response. The client then makes one or more Fragment Requests, and the server replies to each with a Fragment Response. Correlation between requests and responses is handled by the underlying Hypertext Transport Protocol (HTTP) [RFC2616] layer.

The server role in the protocol is stateless, allowing each request from the client to be potentially handled by a different instance of the server, or by one or more HTTP cache proxies. The following figure depicts the communication pattern for requests for the same fragment, indicated as "Fragment Request X", when an HTTP cache proxy is used.

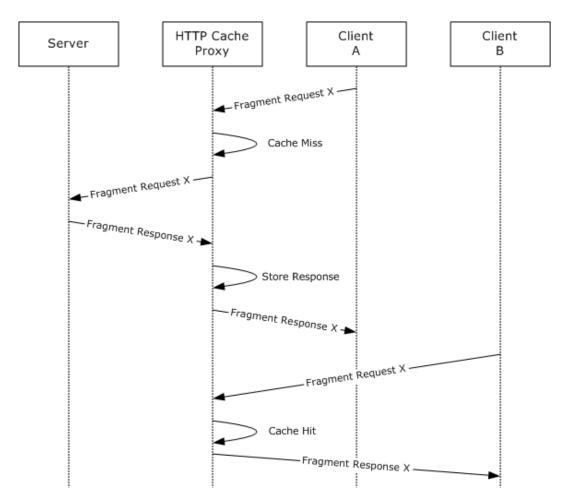


Figure 2: Typical communication pattern of requests for the same fragment

1.4 Relationship to Other Protocols

The Smooth Streaming Transport Protocol uses HTTP [RFC2616] as its underlying transport.

The Smooth Streaming Transport Protocol fulfills a similar function to established stateful media protocols, such as Real Time Streaming Protocol (RTSP) [RFC2326]. However, it provides significantly greater scalability in Internet scenarios due to effective use of HTTP cache proxies.

1.5 Prerequisites/Preconditions

This protocol assumes HTTP [RFC2616] connectivity from the client to the server.

It is also assumed that the client is integrated with a higher-layer implementation that supports any media formats that are used and can otherwise play the media that is transmitted by the server. <1>

1.6 Applicability Statement

This protocol is most appropriate for delivering media over the Internet or in environments where HTTP cache proxies can be used to maximize scalability. It can be used on any network where HTTP [RFC2616] connectivity to the server is available.

1.7 Versioning and Capability Negotiation

This document covers versioning issues in the following areas:

- **Protocol Versions:** The Smooth Streaming Transport Protocol is explicitly versioned through the **MajorVersion** and **MinorVersion** fields that are specified in section 2.2.2.1.
- **Security and Authentication Methods:** Security and authentication for the Smooth Streaming Transport Protocol is performed at the underlying transport layer (HTTP) and does not restrict which of the HTTP supported mechanisms can be used.

1.8 Vendor-Extensible Fields

The following fields in this protocol can be extended by vendors:

- Custom Attributes in the Manifest Response: This capability is provided by the VendorExtensionAttributes field, as specified in section 2.2.2. Implementers can ensure that extensions do not conflict by assigning extensions an XML namespace that is unique to their implementation.
- Custom Data Elements in the Manifest Response: This capability is provided by the VendorExtensionDataElement field, as specified in section 2.2.2.6.1. Implementers can ensure that extensions do not conflict by assigning extensions an XML namespace that is unique to their implementation.
- Custom Boxes in the Fragment Response: This capability is provided by the VendorExtensionUUID field, as specified in section 2.2.4.
- Custom Media Formats for Audio: This capability is provided by the AudioTag and CodecPrivateData fields, as specified in section 2.2.2.5. Implementers can ensure that extensions do not conflict by assigning extensions a GUID (as specified in [MS-DTYP] section 2.3.4.1) that is embedded in the CodecPrivateData field, as specified in [WFEX].
- Custom Descriptive Codes for Media Formats: This capability is provided by the FourCC field, as specified in section 2.2.2.5. Implementers can ensure that extensions do not conflict by registering extension codes with the MPEG4-RA, as specified in [ISO/IEC-14496-12].
- **Custom HTTP Headers in the Manifest Response:** This capability is provided by the underlying transport layer (HTTP), as specified in [RFC2616] section 6.
- **Custom HTTP Headers in the Fragment Response:** This capability is provided by the underlying transport layer (HTTP), as specified in [RFC2616] section 6.
- **Custom HTTP Headers in the Fragment Request:** This capability is provided by the underlying transport layer (HTTP), as specified in [RFC2616] section 5.
- **Custom HTTP Headers in the Manifest Request:** This capability is provided by the underlying transport layer (HTTP), as specified in [RFC2616] section 5.

1.9 Standards Assignments

None.

2 Messages

2.1 Transport

The Manifest Request and Fragment Request messages MUST be represented as HTTP request messages, as specified by the Request rule of [RFC2616], subject to the following constraints:

- The method MUST be "GET".
- For the Manifest Request message, the RequestURI MUST adhere to the syntax of the **ManifestRequest** field, specified in section 2.2.1.
- For the Fragment Request message, the RequestURI MUST adhere to the syntax of the FragmentRequest field, specified in section 2.2.3.
- The HTTP-Version SHOULD be HTTP/1.1.

The Manifest Response and Fragment Response messages MUST be represented as HTTP response messages, as specified by the Response rule of [RFC2616], subject to the following constraints:

- The Status-Code SHOULD be 200.
- For the Manifest Response message, the message body MUST adhere to the syntax of the **ManifestResponse** field, specified in section 2.2.2.
- For the Fragment Response message, the message body MUST adhere to the syntax to the **FragmentResponse** field, specified in section 2.2.4.
- The HTTP-Version SHOULD be HTTP/1.1.

The Live Ingest Request MUST be represented as an HTTP request message, as specified by the Request rule of [RFC2616], subject to the following constraints:

- The Method MUST be "POST".
- The "Transfer-Encoding: Chunked" header SHOULD replace the "Content-Length" header.
- The RequestURI MUST adhere to the syntax of the LiveIngestRequest field, specified in section 2.2.7.
- The HTTP-Version SHOULD be HTTP/1.1.

2.2 Message Syntax

The Smooth Streaming Transport Protocol defines five types of messages:

- Manifest Request (section 2.2.1)
- Manifest Response (section 2.2.2)
- Fragment Request (section 2.2.3)
- Fragment Response (section 2.2.4)
- Live Ingest Request (section 2.2.7)

The following fields are commonly used across the message set. The syntax of each field is specified in Augmented Backus–Naur Form (ABNF) [RFC5234].

TRUE: A case-insensitive string value for true, for use in XML attributes.

```
TRUE = "true"
```

FALSE: A case-insensitive string value for false, for use in XML attributes.

```
FALSE = "false"
```

STRING_UINT64: An unsigned decimal integer that is less than 2^64, written as a string.

```
STRING UINT64 = 1*DIGIT
```

STRING_UINT32: An unsigned decimal integer that is less than 2^32, written as a string.

```
STRING UINT32 = 1*DIGIT
```

STRING_UINT16: An unsigned decimal integer that is less than 2^16, written as a string.

```
STRING UINT16 = 1*DIGIT
```

STRING_UINT8: An unsigned decimal integer that is less than 2^8, written as a string.

```
STRING UINT8 = 1*DIGIT
```

S: Whitespace legal inside an XML document, as defined in [XML].

```
S = 1* ( %x20 / %x09 / %x0D / %x0A )
```

Eq: An equality expression that is used for attributes, as defined in [XML].

```
Eq = S "=" S
```

SQ: A single-quote character that contains attributes, as defined in [XML].

```
SQ = %x27
```

DQ: A double-quote character that contains attributes, as defined in [XML].

```
DQ = %x22
```

URL_SAFE_CHAR: A character that can safely appear in a Uniform Resource Identifier (URI), as specified in [RFC2396].

```
URL SAFE CHAR = <URL-safe character as defined in [RFC2616]>
```

URL_ENCODED_CHAR: A character that is encoded to safely appear in a URI, as specified in [RFC2396].

```
URL ENCODED CHAR = "%" HEXDIG HEXDIG
```

HEXCODED_BYTE: A hexadecimal coding of a byte, with the first character for the four high bits and the second character for the four low bits.

```
HEXCODED_BYTE = HEXDIG HEXDIG
```

XML_CHARDATA: XML data without elements, as specified by the "CharData" field in [XML].

```
XML_CHARDATA = <XML character data as defined by CharData in [XML]>
```

IDENTIFIER: An identifier that is safe for use in data fields.

```
IDENTIFIER = *URL SAFE CHAR
```

IDENTIFIER_NONNUMERIC: A nonnumeric identifier that is safe for use in data fields.

```
IDENTIFIER = ALPHA / UNDERSCORE *URL_SAFE_CHAR
UNDERSCORE = " "
```

URISAFE_IDENTIFIER: An identifier that is safe for use in data fields that are part of a URI [RFC2396].

```
IDENTIFIER = *(URL_SAFE_CHAR / URL_ENCODED_CHAR)
```

URISAFE_IDENTIFIER_NONNUMERIC: A nonnumeric identifier that is safe for use in data fields that are part of a URI [RFC2396].

```
IDENTIFIER = ALPHA / UNDERSCORE *(URL_SAFE_CHAR / URL_ENCODED_CHAR)
UNDERSCORE = " "
```

2.2.1 Manifest Request

The **ManifestRequest** field and related fields contain data that is required to request a manifest from the server.

ManifestRequest (variable): The URI [RFC2396] of the manifest resource.

- **FileExtension (variable):** The extension of the manifest file. It MUST be set to "isml" for live streaming.
- **HLSExtension (variable):** An optional field to specify HTTP Live Streaming ([IETFDRAFT-HLS] section 6.2.2). It MUST be used for playback on iOS devices.

The syntax of the fields that are defined in this section, specified in ABNF [RFC5234], is as follows.

```
ManifestRequest = PresentationURI "/" "Manifest"
PresentationURI = [ "/" VirtualPath ] "/" PublishingPointName "." FileExtension
VirtualPath = URISAFE_IDENTIFIER
PublishingPointName = URISAFE_IDENTIFIER
FileExtension = "ism" / "isml" [HLSExtension / VendorExtensionFileExtension]
HLSExtension = "(format=m3u8-aapl)"
VendorExtensionFileExtension = ALPHA * ( ALPHA / DIGIT )
```

2.2.2 Manifest Response

The **ManifestResponse** field and related fields contain metadata that is required by the client to construct subsequent **FragmentRequest** messages and play back the received data.

ManifestResponse (variable): Metadata that is required by the client to play back the presentation. This field MUST be a well-formed XML document [XML] that is subject to the following constraints:

- The document's root element is a SmoothStreamingMedia field.
- The document's XML declaration's major version is 1.
- The document's XML declaration's minor version is 0.
- The document does not use a document type definition (DTD).
- The document uses encoding that is supported by the client implementation.
- The XML elements that are specified in this document do not use XML namespaces.

Prolog (variable): The **Prolog** field, as specified in [XML].

Misc (variable): The **Misc** field, as specified in [XML].

SmoothStreamingMedia (variable): The SmoothStreamingMedia field, as specified in section 2.2.2.1.

HTTPLiveStreamingMedia (variable): The HTTPLiveStreamingMedia field, as specified in [IETFDRAFT-HLS] section 6.2.2.

The syntax of the fields that are defined in this section, specified in ABNF [RFC5234], is as follows.

```
ManifestResponse = prolog [SmoothStreamingMedia / HTTPLiveStreamingMedia] Misc
```

2.2.2.1 SmoothStreamingMedia

The **SmoothStreamingMedia** field and related fields encapsulate metadata that is required to play the presentation.

SmoothStreamingMedia (variable): An XML element that encapsulates all metadata that is required by the client to play back the presentation.

- SmoothStreamingMediaAttributes (variable): The collection of XML attributes for the SmoothStreamingMedia element. Attributes can appear in any order. However, the following fields are required and MUST be present in SmoothStreamingMediaAttributes:

 MajorVersionAttribute, MinorVersionAttribute, and DurationAttribute.
- MajorVersion (variable): The major version of the Manifest Response message. MUST be set to 2.
- **MinorVersion (variable):** The minor version of the Manifest Response message. MUST be set to 0 or 2.
- **TimeScale (variable):** The timescale of the Duration attribute, specified as the number of increments in 1 second. The default value is 10000000.
- **Duration (variable):** The duration of the presentation, specified as the number of time increments indicated by the value of the **TimeScale** field.
- **IsLive (variable):** Specifies the presentation type. If this field contains a TRUE value, it specifies that the presentation is a live presentation. Otherwise, the presentation is an on-demand presentation.
- **LookaheadCount (variable):** Specifies the size of the server buffer, as an integer number of fragments. This field MUST be omitted for on-demand presentations.
- **DVRWindowLength (variable):** The length of the DVR window, specified as the number of time increments indicated by the value of the **TimeScale** field. If this field is omitted for a live presentation or set to 0, the DVR window is effectively infinite. This field MUST be omitted for ondemand presentations.

```
SmoothStreamingMedia = "<" SmoothStreamingMediaElementName S
                       SmoothStreamingMediaAttributes S ">"
                       S SmoothStreamingMediaContent S?
                       "</" SmoothStreamingMediaElementName ">"
SmoothStreamingMediaElementName = "SmoothStreamingMedia"
SmoothStreamingMediaAttributes = *(
                                    MajorVersionAttribute
                                    / MinorVersionAttribute
                                    / TimeScaleAttribute
                                    / DurationAttribute
                                    / IsLiveAttribute
                                    / LookaheadCountAttribute
                                    / DVRWindowLengthAttribute
                                    / VendorExtensionAttribute
MajorVersionAttribute = S MajorVersionAttributeName S Eq S
                       (DQ MajorVersion DQ) / (SQ MajorVersion SQ) S?
MajorVersionAttributeName = "MajorVersion"
MajorVersion = "2"
MinorVersionAttribute = S MinorVersionAttributeName S Eq S
                      (DQ MinorVersion DQ) / (SQ MinorVersion SQ) S?
MinorVersionAttributeName = "MinorVersion"
MinorVersion = "0" / "2"
TimeScaleAttribute = S TimeScaleAttributeName S Eq S
                    (DQ TimeScale DQ) / (SQ TimeScale SQ) S?
TimeScaleAttributeName = "TimeScale"
TimeScale = STRING UINT64
DurationAttribute = S DurationAttributeName S Eq S
                    (DQ Duration DQ) / (SQ Duration SQ) S?
DurationAttributeName = "Duration"
Duration = STRING UINT64
IsLiveAttribute = S IsLiveAttributeName S Eq S
                 (DQ IsLive DQ) / (SQ IsLive SQ) S?
IsLiveAttributeName = "IsLive"
IsLive = TRUE / FALSE
```

2.2.2.2 ProtectionElement

The **ProtectionElement** field and related fields encapsulate metadata that is required to play back protected content.

ProtectionElement (variable): An XML element that encapsulates metadata that is required by the client to play back protected content.

ProtectionHeaderElement (variable): An XML element that encapsulates content-protection metadata for a specific content-protection system.

SystemID (variable): A UUID that uniquely identifies the Content Protection System to which this **ProtectionElement** field pertains.

ProtectionHeaderContent (variable): Opaque data that the Content Protection System that is identified in the **SystemID** field can use to enable playback for authorized users, encoded using base64 encoding [RFC3548].

The syntax of the fields that are defined in this section, specified in ABNF [RFC5234], is as follows.

```
ProtectionElement = "<" ProtectionElementName S ">"
                    S 1*( ProtectionHeaderElement S?)
                    "</" ProtectionElementName ">"
ProtectionElementName = "Protection"
ProtectionHeaderElement = "<" ProtectionHeaderElementName S</pre>
                          ProtectionHeaderAttributes S ">"
                          S ProtectionHeaderContent S?
                          "</" ProtectionHeaderElementName ">"
ProtectionHeaderAttributes = SystemIDAttribute
SystemIDAttribute = S SystemIDAttributeName S Eq S
                   (DQ SystemID DQ) / (SQ SystemID SQ) S?
SystemIDAttributeName = "SystemID"
SystemID = "{"
           4*4 HEXCODED BYTE "-"
           2*2 HEXCODED BYTE "-"
           2*2 HEXCODED BYTE "-"
           2*2 HEXCODED BYTE "-"
           6*6 HEXCODED_BYTE "-"
           " } "
ProtectionHeaderContent = STRING BASE64
```

2.2.2.3 StreamElement

The **StreamElement** field and related fields encapsulate metadata that is required to play a specific stream in the presentation.

StreamElement (variable): An XML element that encapsulates all metadata that is required by the client to play back a stream.

StreamAttributes (variable): The collection of XML attributes for the **SmoothStreamingMedia** element. Attributes can appear in any order. However, the following field is required and MUST be present in **StreamAttributes: TypeAttribute.** The following additional fields are required and MUST be present in **StreamAttributes** unless an Embedded Track is used in the **StreamContent** field: **NumberOfFragmentsAttribute**, **NumberOfTracksAttribute**, and **UrlAttribute**.

StreamContent (variable): Metadata describing available tracks and fragments.

Type (variable): The type of the stream: video, audio, or text. If the specified type is text, the following field is required and MUST appear in **StreamAttributes**: **SubtypeAttribute**. Unless the specified type is video, the following fields MUST NOT appear in **StreamAttributes**: **StreamMaxWidthAttribute**, **StreamMaxHeightAttribute**, **DisplayWidthAttribute**, and **DisplayHeightAttribute**.

StreamTimeScale (variable): The timescale for duration and time values in this stream, specified as the number of increments in 1 second.

Name (variable): The name of the stream.

Number OfFragments (variable): The number of fragments that are available for this stream.

NumberOfTracks (variable): The number of tracks that are available for this stream.

Subtype (variable): A four-character code that identifies the intended use category for each sample in a text track. However, the **FourCC** field, specified in section 2.2.2.5, is used to identify the media format for each sample. The following range of values is reserved, with the following semantic meanings:

- "SCMD": Triggers for actions by the higher-layer implementation on the client.
- "CHAP": Chapter markers.
- "SUBT": Subtitles that are used for foreign-language audio.
- "CAPT": Closed captions for people who are deaf.
- "DESC": Media descriptions for people who are deaf.
- "CTRL": Events that control the application business logic.
- "DATA": Application data that does not fall into any of the previous categories.

Url (variable): A pattern that is used by the client to generate Fragment Request messages.

SubtypeControlEvents (variable): Control events for applications on the client.

StreamMaxWidth (variable): The maximum width of a video sample, in pixels.

StreamMaxHeight (variable): The maximum height of a video sample, in pixels.

DisplayWidth (variable): The suggested display width of a video sample, in pixels.

DisplayHeight (variable): The suggested display height of a video sample, in pixels.

ParentStream (variable): Specifies the non-sparse stream that is used to transmit timing information for this stream. If the **ParentStream** field is present, it indicates that the stream that is described by the containing **StreamElement** field is a sparse stream. If present, the value of this field MUST match the value of the **Name** field for a non-sparse stream in the presentation.

ManifestOutput (variable): Specifies whether sample data for this stream appears directly in the manifest as part of the **ManifestOutputSample** field, specified in section 2.2.2.6.1, if this field

contains a TRUE value. Otherwise, the **ManifestOutputSample** field for fragments that are part of this stream MUST be omitted.

```
StreamElement = "<" StreamElementName S
                StreamAttributes S ">"
                S StreamContent S?
                "</" StreamElementName ">"
Name = "StreamIndex"
StreamAttributes = *(
                      TypeAttribute
                       / SubtypeAttribute
                       / StreamTimeScaleAttribute
                      / NameAttribute
                       / NumberOfFragmentsAttribute
                      / NumberOfTracksAttribute
                      / UrlAttribute
                      / StreamMaxWidthAttribute
                      / StreamMaxHeightAttribute
                       / DisplayWidthAttribute
                      / DisplayHeightAttribute
                       / ParentStreamAttribute
                      / ManifestOutputAttribute
                       / VendorExtensionAttribute
TypeAttribute = S TypeAttributeName S Eq S
              (DQ Type DQ) / (SQ Type SQ) S?
TypeAttributeName = "Type"
Type = "video" / "audio" / "text"
SubtypeAttribute = S SubtypeAttributeName S Eq S
                  (DQ Subtype DQ) / (SQ Subtype SQ) S?
SubtypeAttributeName = "Subtype"
Subtype = 4*4 ALPHA
StreamTimeScaleAttribute = S StreamTimeScaleAttributeName S Eq S
                           (DQ StreamTimeScale DQ) / (SQ StreamTimeScale SQ) S?
StreamTimeScaleAttributeName = "TimeScale"
StreamTimeScale = STRING UINT64
NameAttribute = S NameAttributeName S Eq S
              (DQ Name DQ) / (SQ Name SQ) S?
NameAttributeName = "Name"
Name = ALPHA * ( ALPHA / DIGIT / UNDERSCORE / DASH )
NumberOfFragmentsAttribute = S NumberOfFragmentsAttributeName S Eq S
                              (DQ NumberOfFragments DQ) / (SQ NumberOfFragments SQ)
                             S?
NumberOfFragmentsAttributeName = "Chunks"
NumberOfFragments = STRING UINT32
NumberOfTracksAttribute = \overline{S} NumberOfTracksAttributeName S Eq S
                          (DQ NumberOfTracks DQ) / (SQ NumberOfTracks SQ) S?
NumberOfTracksAttributeName = "QualityLevels"
NumberOfTracks = STRING UINT32
UrlAttribute = S UrlAttributeName S Eq S
              (DQ Url DQ) / (SQ Url SQ) S?
UrlAttributeName = "Url"
Url = UrlPattern
StreamMaxWidthAttribute = S StreamMaxWidthAttributeName S Eq S
                          (DQ StreamMaxWidth DQ) / (SQ StreamMaxWidth SQ) S?
StreamMaxWidthAttributeName = "MaxWidth"
StreamMaxWidth = STRING UINT32
StreamMaxHeightAttribute = S StreamMaxHeightAttributeName S Eq S
                          (DQ StreamMaxHeight DQ) / (SQ StreamMaxHeight SQ) S?
StreamMaxHeightAttributeName = "MaxHeight"
StreamMaxHeight = STRING UINT32
DisplayWidthAttribute = S DisplayWidthAttributeName S Eq S
                        (DQ DisplayWidth DQ) / (SQ DisplayWidth SQ) S?
DisplayWidthAttributeName = "DisplayWidth"
DisplayWidth = STRING UINT32
```

```
DisplayHeightAttribute = S DisplayHeightAttributeName S Eq S

(DQ DisplayHeight DQ) / (SQ DisplayHeight SQ) S?

DisplayHeightAttributeName = "DisplayHeight"

DisplayHeight = STRING_UINT32

ParentStreamAttribute = S ParentStreamAttributeName S Eq S

(DQ ParentStream DQ) / (SQ ParentStream SQ) S?

ParentStreamAttributeName = "ParentStreamIndex"

ParentStream = ALPHA * (ALPHA / DIGIT / UNDERSCORE / DASH )

ManifestOutputAttribute = S ManifestOutputAttributeName S Eq S

(DQ ManifestOutputAttributeName S Eq S

(DQ ManifestOutput DQ) / (SQ ManifestOutput SQ) S?

ManifestOutputAttributeName = "ManifestOutput"

ManifestOutput = TRUE / FALSE

StreamContent = 1* (TrackElement S?) * (StreamFragment S?)
```

2.2.2.4 UrlPattern

The **UrlPattern** field and related fields define a pattern that can be used by the client to make semantically valid Fragment Requests for the presentation.

UrlPattern (variable): This field Encapsulates a pattern for constructing Fragment Requests.

BitrateSubstitution (variable): A placeholder expression for the bit rate of a track.

CustomAttributesSubstitution (variable): A placeholder expression for the attributes that are used to disambiguate a track from other tracks in the stream.

TrackName (variable): A unique identifier that applies to all tracks in a stream.

StartTimeSubstitution (variable): A placeholder expression for the time of a fragment.

The syntax of the fields that are defined in this section, specified in ABNF [RFC5234], is as follows.

```
UrlPattern = QualityLevelsPattern "/" FragmentsPattern
QualityLevelsPattern = QualityLevelsNoun "(" QualityLevelsPredicatePattern ")"
QualityLevelsNoun = "QualityLevels"
QualityLevelsPredicate = BitrateSubstitution ["," CustomAttributesSubstitution ]
Bitrate = "{bitrate}" / "{Bitrate}"
CustomAttributesSubstitution = "{CustomAttributes}"
FragmentsPattern = FragmentsNoun "(" FragmentsPatternPredicate ")";
FragmentsNoun = "Fragments"
FragmentsPatternPredicate = TrackName "=" StartTimeSubstitution;
TrackName = URISAFE_IDENTIFIER_NONNUMERIC
StartTimeSubstitution = "{start_time}" / "{start_time}"
```

2.2.2.5 TrackElement

The **TrackElement** field and related fields encapsulate metadata that is required to play a specific track in the stream.

TrackElement (variable): An XML element that encapsulates all metadata that is required by the client to play a track.

TrackAttributes (variable): The collection of XML attributes for TrackElement. Attributes can appear in any order. However, the following fields are required and MUST be present in TrackAttributes: IndexAttribute and BitrateAttribute. If the track is contained in a stream whose Type is video, the following additional fields are also required and MUST be present in TrackAttributes: MaxWidthAttribute, MaxHeightAttribute, and CodecPrivateDataAttribute. If the track is contained in a stream whose Type is audio, the following additional fields are also required and MUST be present in TrackAttributes: MaxWidthAttribute, MaxHeightAttribute, CodecPrivateDataAttribute,

SamplingRateAttribute, ChannelsAttribute, BitsPerSampleAttribute, PacketSizeAttribute, AudioTagAttribute, and FourCCAttribute.

Index (variable): An ordinal that identifies the track and MUST be unique for each track in the stream. Index SHOULD start at 0 and increment by 1 for each subsequent track in the stream.

Bitrate (variable): The average bandwidth that is consumed by the track, in bits per second (bps). The value 0 MAY be used for tracks whose bit rate is negligible relative to other tracks in the presentation.

MaxWidth (variable): The maximum width of a video sample, in pixels.

MaxHeight (variable): The maximum height of a video sample, in pixels.

SamplingRate (variable): The Sampling Rate of an audio track, as defined in [ISO/IEC-14496-12].

Channels (variable): The Channel Count of an audio track, as defined in [ISO/IEC-14496-12].

AudioTag (variable): A numeric code that identifies which media format and variant of the media format is used for each sample in an audio track. The following range of values is reserved with the following semantic meanings:

- "1": The sample media format is Linear 8 or 16-bit pulse code modulation.
- "353": Microsoft Windows Media Audio v7, v8 and v9.x Standard (WMA Standard)
- "353": Microsoft Windows Media Audio v9.x and v10 Professional (WMA Professional).
- "85": International Organization for Standardization (ISO) MPEG-1 Layer III (MP3).
- "255": ISO Advanced Audio Coding (AAC).
- "65534": Vendor-extensible format. If specified, the CodecPrivateData field SHOULD contain a hexadecimal-encoded version of the WAVE_FORMAT_EXTENSIBLE structure [WFEX].

BitsPerSample (variable): The sample size of an audio track, as defined in [ISO/IEC-14496-12].

PacketSize (variable): The size of each audio packet, in bytes.

FourCC (variable): A four-character code that identifies which media format is used for each sample. The following range of values is reserved with the following semantic meanings:

- "H264": Video samples for this track use Advanced Video Coding, as described in [ISO/IEC-14496-15].
- "WVC1": Video samples for this track use VC-1, as described in [VC-1].
- "AACL": Audio samples for this track use AAC (Low Complexity), as specified in [ISO/IEC-14496-3].
- "WMAP": Audio samples for this track use WMA Professional.
- A vendor extension value containing a registered with MPEG4-RA, as specified in [ISO/IEC-14496-12].

CodecPrivateData (variable): Data that specifies parameters that are specific to the media format and common to all samples in the track, represented as a string of hexadecimal-coded bytes. The format and semantic meaning of byte sequence varies with the value of the **FourCC** field as follows:

• The **FourCC** field equals "H264": The **CodecPrivateData** field contains a hexadecimal-coded string representation of the following byte sequence, specified in ABNF [RFC5234]:

- SPSField contains the Sequence Parameter Set (SPS).
- PPSField contains the SlicePicture Parameter Set (PPS).
- The **FourCC** field equals "WVC1": The **CodecPrivateData** field contains a hexadecimal-coded string representation of the VIDEOINFOHEADER structure, specified in [MSDN-VIH].
- The FourCC field equals "AACL": The CodecPrivateData field SHOULD be empty.
- The FourCC field equals "WMAP": The CodecPrivateData field contains the WAVEFORMATEX structure, specified in [WFEX], if the AudioTag field equals "65534". Otherwise, it SHOULD be empty.
- The **FourCC** field is a vendor extension value: The format of the **CodecPrivateData** field is also vendor-extensible. Registration of the **FourCC** field value with MPEG4-RA, as specified in [ISO/IEC-14496-12], can be used to avoid collision between extensions.

NALUnitLengthField (variable): The number of bytes that specifies the length of each Network Abstraction Layer (NAL) unit. This field SHOULD be omitted unless the value of the **FourCC** field is "H264". The default value is 4.

```
Track = TrackWithoutContent / TrackWithContent
TrackWithoutContent = "<" TrackElementName S TrackAttributes S "/>"
TrackWithContent = "<" TrackElementName S TrackAttributes S ">"
                   S TrackContent S "</" TrackElementName ">"
TrackElementName = "QualityLevel"
TrackAttributes = *(
                     IndexAttribute
                     / BitrateAttribute
                     / CodecPrivateDataAttribute
                     / MaxWidthAttribute
                     / MaxHeightAttribute
                     / SamplingRateAttribute
                     / ChannelsAttribute
                     / BitsPerSampleAttribute
                     / PacketSizeAttribute
                     / AudioTagAttribute
                     / FourCCAttribute
                     / NALUnitLengthFieldAttribute
                     / VendorExtensionAttribute
IndexAttribute = S IndexAttributeName S Eq S
                (DQ Index DQ) / (SQ Index SQ) S
IndexAttributeName = "Index"
Index = STRING UINT32
BitrateAttribute = S BitrateAttributeName S Eq S
                 (DQ Bitrate DQ) / (SQ Bitrate SQ) S
BitrateAttributeName = "Bitrate"
Index = STRING UINT32
MaxWidthAttribute = S MaxWidthAttributeName S Eq S
                   (DQ MaxWidth DQ) / (SQ MaxWidth SQ) S
MaxWidthAttributeName = "MaxWidth"
MaxWidth = STRING UINT32
MaxHeightAttribute = S MaxHeightAttributeName S Eq S
                    (DQ MaxHeight DQ) / (SQ MaxHeight SQ) S
MaxHeightAttributeName = "MaxHeight"
MaxHeight = STRING UINT32
CodecPrivateDataAttribute = S CodecPrivateDataAttributeName S Eq S
                           (DQ CodecPrivateData DQ) / (SQ CodecPrivateData SQ) S
```

```
CodecPrivateDatatAttributeName = "CodecPrivateData"
CodecPrivateData = *HEXCODED BYTE
SamplingRateAttribute = S SamplingRateAttributeName S Eq S
                       (DQ SamplingRate DQ) / (SQ SamplingRate SQ) S
SamplingRateAttributeName = "SamplingRate"
SamplingRate = STRING UINT32
ChannelsAttribute = S ChannelsAttributeName S Eq S
                       (DQ Channels DQ) / (SQ Channels SQ) S
ChannelsAttributeName = "Channels"
Channels = STRING UINT16
BitsPerSampleAttribute = S BitsPerSampleAttributeName S Eq S
                         (DQ BitsPerSample DQ) / (SQ BitsPerSample SQ) S
BitsPerSampleAttributeName = "BitsPerSample"
BitsPerSample = STRING UINT16
PacketSizeAttribute = S PacketSizeAttributeName S Eq S
                         (DQ PacketSize DQ) / (SQ PacketSize SQ) S
PacketSizeAttributeName = "PacketSize"
PacketSize = STRING UINT32
AudioTagAttribute = S AudioTagAttributeName S Eq S
                    (DQ AudioTag DQ) / (SQ AudioTag SQ) S
PacketSizeAttributeName = "AudioTag"
AudioTag = STRING UINT32
FourCCAttribute = S FourCCAttributeName S Eq S
                   (DQ FourCC DQ) / (SQ FourCC SQ) S
FourCCAttributeName = "AudioTag"
FourCC = 4*4 ALPHA
NALUnitLengthFieldAttribute = S NALUnitLengthFieldAttributeName S Eq S
                             (DQ NALUnitLengthField DQ)
/ (SQ NALUnitLengthField SQ) S NALUnitLengthFieldAttributeName = "NALUnitLengthField"
NALUnitLengthField = STRING UINT16
TrackContent = CustomAttributes?
```

2.2.2.5.1 CustomAttributesElement

The **CustomAttributesElement** field and related fields are used to specify metadata that disambiguates tracks in a stream.

CustomAttributes (variable): Metadata that is expressed as key/value pairs that disambiguate tracks.

CustomAttributeName (variable): The name of a custom attribute for a track.

CustomAttributeValue (variable): The value of a custom attribute for a track.

2.2.2.6 StreamFragmentElement

The **StreamFragmentElement** field and related fields are used to specify metadata for one set of related fragments in a stream. The order of repeated **StreamFragmentElement** fields in a containing **StreamElement** field is significant for the correct function of the Smooth Streaming Transport Protocol. To this end, the following elements make use of the terms "preceding" and "subsequent" **StreamFragmentElement** in reference to the order of these fields.

- StreamFragmentElement (variable): An XML element that encapsulates metadata for a set of related fragments. Attributes can appear in any order. However, either one or both of the following fields are required and MUST be present in StreamFragmentAttributes:
 FragmentDuration and FragmentTime. Additionally, a contiguous sequence of fragments MUST be represented using one of the following schemes. A sequence of fragments is termed contiguous if, with the exception of the first fragment, the StreamFragmentElement's FragmentTime field of any fragment in the sequence is equal to the sum of the StreamFragmentElement's FragmentTime field and the FragmentDuration field of the preceding fragment.
- Start-time coding Each fragment in the sequence has an explicit value for the
 StreamFragmentElement's FragmentTime field and an implicit value for the
 StreamFragmentElement's FragmentDuration field, except the last fragment, for which the value of the StreamFragmentElement's FragmentDuration field is explicit.
- Duration coding Each fragment in the sequence has an explicit value for the
 StreamFragmentElement's FragmentDuration field and an implicit value for the
 StreamFragmentElement's FragmentTime field, except the first fragment, whose start-time is
 explicit unless the implicit value of zero is desired.
- **FragmentNumber (variable):** The ordinal of the **StreamFragmentElement** field in the stream. If **FragmentNumber** is specified, its value MUST monotonically increase with the value of the **FragmentTime** field.
- FragmentDuration (variable): The duration of the fragment, specified as a number of increments defined by the implicit or explicit value of the containing StreamElement's StreamTimeScale field. If the FragmentDuration field is omitted, its implicit value MUST be computed by the client by subtracting the value of the preceding StreamFragmentElement's FragmentTime field from the value of this StreamFragmentElement's FragmentTime field. If no preceding StreamFragmentElement exists, the implicit value of the FragmentDuration field MUST be computed by the client by subtracting the value of this StreamFragmentElement FragmentTime field from the subsequent StreamFragmentElement's FragmentTime field.

If no preceding or subsequent **StreamFragmentElement** field exists, the implicit value of the **FragmentDuration** field is the value of the **SmoothStreamingMedia's Duration** field.

- FragmentTime (variable): The time of the fragment, specified as a number of increments defined by the implicit or explicit value of the containing StreamElement's StreamTimeScale field. If the FragmentTime field is omitted, its implicit value MUST be computed by the client by adding the value of the preceding StreamFragmentElement's FragmentTime field to the value of the preceding StreamFragmentElement's FragmentDuration field. If no preceding StreamFragmentElement exists, the implicit value of the FragmentTime field is 0.
- FragmentRepeat (variable): The repeat count of the fragment, specified as the number of contiguous fragments with the same duration defined by the StreamFragmentElement's FragmentTime field. This value is one-based. (A value of 2 means two fragments in the contiguous series). The SmoothStreamingMedia's MajorVersion and MinorVersion fields MUST both be set to 2.

```
StreamFragmentElement = "<" StreamFragmentElementName S</pre>
                        StreamFragmentAttributes S ">"
                        S StreamFragmentContent S?
                        "</" StreamFragmentElementName ">"
StreamFragmentElementname = "c"
StreamFragmentAttributes = *(
                              FragmentNumberAttribute
                               / FragmentDurationAttribute
                               / FragmentTimeAttribute
FragmentNumberAttribute = S FragmentNumberAttributeName S Eq S
                          (DQ FragmentNumber DQ) / (SQ FragmentNumber SQ) S?
FragmentNumberAttributeName = "n"
FragmentNumber = STRING UINT32
FragmentDurationAttribute = S FragmentDurationAttributeName S Eq S
                        (DQ FragmentDuration DQ) / (SQ FragmentDuration SQ) S?
FragmentDurationAttributeName = "d"
{\tt FragmentDuration = STRING\_UINT64}
FragmentTimeAttribute = S FragmentTimeAttributeName S Eq S
                     (DQ FragmentTime DQ) / (SQ FragmentTime SQ) S?
FragmentTimeAttributeName = "t"
FragmentTime = STRING UINT64
FragmentRepeatAttribute = S FragmentRepeatAttributeName S Eq S?
                        (DQ FragmentRepeat DQ) / (SQ FragmentRepeat SQ) S?
FragmentRepeatAttributeName = "r"
FragmentRepeat = STRING UINT64
StreamFragmentContent = *( TrackFragment S )
TrackFragment = "<" TrackFragmentElementName S</pre>
                TrackFragmentAttributes S ">"
                S 1*(TrackFragmentContent S?)
                "</" TrackFragmentElementName ">"
TrackFragmentAttributes = *(
                              TrackFragmentIndexAttribute
                              / VendorExtensionAttribute
                            )
TrackFragmentIndexAttribute = S TrackFragmentIndexAttribute S Eq S
                              (DQ TrackFragmentIndex DQ)
                             / (SQ TrackFragmentIndex SQ) S?
TrackFragmentIndexAttribute = "i"
TrackFragmentIndex = STRING UINT32
TrackFragmentContent = VendorExtensionTrackData
VendorExtensionTrackData = XML CHARDATA
```

2.2.2.6.1 TrackFragmentElement

The **TrackFragmentElement** field and related fields are used to specify metadata pertaining to a fragment for a specific track, rather than all versions of a fragment for a stream.

TrackFragmentElement (variable): An XML element that encapsulates informative track-specific metadata for a specific fragment. Attributes can appear in any order. However, the following field is required and MUST be present in **TrackFragmentAttributes**: **TrackFragmentIndexAttribute**.

TrackFragmentIndex (variable): An ordinal that MUST match the value of the **Index** field for the track to which this **TrackFragment** field pertains.

ManifestOutputSample (variable): A string that contains the base64-encoded representation of the raw bytes of the sample data for this fragment. This field MUST be omitted unless the **ManifestOutput** field for the corresponding stream contains a TRUE value.

2.2.3 Fragment Request

The **FragmentRequest** field and related fields contain data that is required to request a fragment from the server.

FragmentRequest (variable): The URI [RFC2616] of the fragment resource.

BitratePredicate (variable): The bit rate of the requested fragment.

CustomAttributesPredicate (variable): An attribute of the requested fragment that is used to disambiguate tracks.

CustomAttributesKey (variable): The name of the attribute that is specified in the **CustomAttributesPredicate** field.

CustomAttributesValue (variable): The value of the attribute that is specified in the **CustomAttributesPredicate** field.

FragmentsNoun (variable): The type of response that is expected by the client.

StreamName (variable): The name of the stream that contains the requested fragment.

Time (variable): The time of the requested fragment.

HLSPredicate (variable): An optional variable to request a fragment that is delivered with the HTTP Live Streaming protocol as specified in [IETFDRAFT-HLS] section 6.2.2.

```
FragmentRequest = PresentationURI "/" QualityLevelsSegment "/" FragmentsSegment
                ; PresentationURI is specified in section 2.2.1
QualityLevelsSegment = QualityLevelsNoun "(" QualityLevelsPredicate ")"
QualityLevelsNoun = "QualityLevels"
QualityLevelsPredicate = BitratePredicate *( "," CustomAttributesPredicate )
BitratePredicate = STRING_UINT32
CustomAttributesPredicate = CustomAttributesKey "=" CustomAttributesValue
CustomAttributesKey = URISAFE IDENTIFIER NONNUMERIC
CustomAttributesValue = URISAFE IDENTIFIER
FragmentsSegment = FragmentsNoun "(" FragmentsPredicate ")"
FragmentsNoun = FragmentsNounFullResponse
                / FragmentsNounMetadataOnly
                / FragmentsNounDataOnly
                / FragmentsNounIndependentOnly
FragmentsNounFullResponse = "Fragments"
FragmentsNounMetadataOnly = "FragmentInfo"
FragmentsNounDataOnly = "RawFragments"
FragmentsNounIndependentOnly = "KeyFrames"
FragmentsPredicate = StreamName "=" Time [ HLSPredicate ]
```

```
StreamName = URISAFE_IDENTIFIER_NONNUMERIC
Time = STRING_UINT64
HLSPredicate = ", " "format=m3u8-aapl"
```

2.2.4 Fragment Response

The **FragmentResponse** field and/or related fields encapsulate media and metadata that are specific to the requested fragment.

FragmentResponse (variable): The media and/or related metadata for a fragment.

FragmentFullResponse (variable): A Fragment Response that contains data and metadata.

FragmentMetadataResponse (variable): A Fragment Response that contains only metadata.

FragmentDataResponse (variable): A Fragment Response that contains only data.

FragmentMetadata (variable): Metadata for the fragment.

FragmentData (variable): Media data for the fragment.

The syntax of the fields that are defined in this section, specified in ABNF [RFC5234], is as follows.

The **SampleData** field, in the preceding ABNF syntax, is specified in section 2.2.4.8.

2.2.4.1 MoofBox

The **MoofBox** field and related fields encapsulate metadata that is specific to the requested fragment. The syntax of **MoofBox** is a strict subset of the syntax of the Movie Fragment Box that is specified in [ISO/IEC-14496-12].

MoofBox (variable): The top-level metadata container for the requested fragment. The following fields are required and MUST be present in **MoofBoxChildren**: **MfhdBox** and **TrafBox**.

MoofBoxLength (4 bytes): The length of the MoofBox field, in bytes, including the MoofBoxLength field. If the value of the MoofBoxLength field is %00.00.00.01, the MoofBoxLongLength field MUST be present.

MoofBoxLongLength (8 bytes): The length of the **MoofBox** field, in bytes, including the **MoofBoxLongLength** field.

2.2.4.2 MfhdBox

The **MfhdBox** field and related fields specify the fragment's position in the sequence for the track. The syntax of the **MfhdBox** field is a strict subset of the syntax of the Movie Fragment Header Box that is defined in [ISO/IEC-14496-12].

MfhdBox (variable): The metadata container for the sequence information for the track.

- MfhdBoxLength (4 bytes): The length of the MfhdBox field, in bytes, including the MfhdBoxLength field. If the value of the MfhdBoxLength field is %00.00.00.01, the MfhdBoxLongLength field MUST be present.
- **MfhdBoxLongLength (8 bytes):** The length of the **MfhdBox** field, in bytes, including the **MfhdBoxLongLength** field.
- **SequenceNumber (4 bytes):** An ordinal for the fragment in the track timeline. The **SequenceNumber** value for a fragment that appears later in the timeline MUST be greater than the value for a fragment that appears earlier in the timeline, but **SequenceNumber** values for consecutive fragments are not required to be consecutive.

The syntax of the fields that are defined in this section, specified in ABNF [RFC5234], is as follows.

2.2.4.3 TrafBox

The **TrafBox** field and related fields encapsulate metadata that is specific to the requested fragment and track. The syntax of the **TrafBox** field is a strict subset of the syntax of the Track Fragment Box that is defined in [ISO/IEC-14496-12].

- **TrafBox (variable):** The top-level metadata container for track-specific metadata for the fragment. The following fields are required and MUST be present in **TrafBoxChildren: TfhdBox** and **TrunBox**.
- **TrafBoxLength (4 bytes):** The length of the **TrafBox** field, in bytes, including the **TrafBoxLength** field. If the value of the **TrafBoxLength** field is %00.00.00.01, the **TrafBoxLongLength** field MUST be present.
- **TrafBoxLongLength (8 bytes):** The length of the **TrafBox** field, in bytes, including the **TrafBoxLongLength** field.

2.2.4.4 TfxdBox

The **TfxdBox** field and related fields encapsulate the absolute timestamp and duration of a fragment in a live presentation. This field SHOULD be ignored if it appears in an on-demand presentation.

TfxdBox (variable): The metadata container for per-sample defaults.

- **TfxdBoxLength (4 bytes):** The length of the **TfxdBox** field, in bytes, including the **TfxdBoxLength** field. If the value of the **TfxdBoxLength** field is %00.00.00.01, the **TfxdBoxLongLength** field MUST be present.
- **TfxdBoxLongLength (8 bytes):** The length of the **TfxdBox** field, in bytes, including the **TfxdBoxLongLength** field.
- **TfxdBoxVersion (1 byte):** The box version. If this field contains the value %x01, the **TfxdBoxDataFields64** field MUST be present inside the **TfxdBoxFields** field. Otherwise, the **TfxdBoxDataFields32** field MUST be present inside the **TfxdBoxFields** field.
- **FragmentAbsoluteTime32 (4 bytes):** The absolute timestamp of the first sample of the fragment, in timescale increments for the track.
- **FragmentDuration32 (4 bytes):** The total duration of all samples in the fragment, in timescale increments for the track.
- **FragmentAbsoluteTime64 (8 bytes):** The absolute timestamp of the first sample of the fragment, in timescale increments for the track.
- **FragmentDuration64 (8 bytes):** The total duration of all samples in the fragment, in timescale increments for the track.

The syntax of the fields that are defined in this section, specified in ABNF [RFC5234], is as follows.

```
TfxdBox = TfxdBoxLength TfxdBoxType [TfxdBoxLongLength] TfxdBoxUUID TfxdBoxFields
         TfxdBoxChildren
TfxdBoxType = %d117 %d117 %d105 %d100
TfxdBoxLength = BoxLength
TfxdBoxLongLength = LongBoxLength
TfxdBoxUUID = %x6D %x1D %x9B %x05 %x42 %xD5 %x44 %xE6
              %x80 %xE2 %x14 %x1D %xAF %xF7 %x57 %xB2
TfxdBoxFields = TfxdBoxVersion
                TfxdBoxFlags
                TfxdBoxDataFields32 / TfxdBoxDataFields64
TfxdBoxVersion = %x00 / %x01
TfxdBoxFlags = 24*24 RESERVED BIT
TfxdBoxDataFields32 = FragmentAbsoluteTime32
                      FragmentDuration32
TfxdBoxDataFields64 = FragmentAbsoluteTime64
                      FragmentDuration64
FragmentAbsoluteTime64 = UNSIGNED INT32
FragmentDuration64 = UNSIGNED INT32
FragmentAbsoluteTime64 = UNSIGNED INT64
FragmentDuration64 = UNSIGNED INT\overline{64}
TfxdBoxChildren = *( VendorExtensionUUIDBox )
```

2.2.4.5 TfrfBox

The **TfrfBox** field and related fields encapsulate the absolute timestamp and duration for one or more subsequent fragments of the same track in a live presentation. This field SHOULD be ignored if it appears in an on-demand presentation. For a live presentation, this field MUST be present unless one of the following conditions is true:

- The containing track for this fragment is a sparse track.
- The number of subsequent fragments in the track is less than the value of the **LookaheadCount** field, specified in section 2.2.2.1, for the presentation.
- The LookaheadCount field is set to 0.
- **TfrfBox (variable):** The metadata container for per-sample defaults.
- **TfrfBoxLength (4 bytes):** The length of the **TfrfBox** field, in bytes, including the **TfrfBoxLength** field. If the value of the **TfrfBoxLength** field is %x00.00.00.01, the **TfrfBoxLongLength** field MUST be present.
- **TfrfBoxLongLength (8 bytes):** The length of the **TfrfBox** field, in bytes, including the **TfrfBoxLongLength** field.
- **TfrfBoxVersion (1 byte):** The box version. If this field contains the value %x01, the **TfrfBoxDataFields64** field MUST be present inside the **TfrfBoxFields** field. Otherwise, the **TfrfBoxDataFields32** field MUST be present inside the **TfrfBoxFields** field.
- **FragmentCount (4 byte):** The number of fragments for which the **TfrfBox** field contains information.
- **TfrfBoxDataFields32 (variable):** The absolute timestamps and durations for a set of subsequent fragments, represented as 32-bit values. If the value of the **TfrfBoxVersion** field is %x00, the number of instances of this field MUST be exactly the value of **FragmentCount**.
- **TfrfBoxDataFields64 (variable):** The absolute timestamps and durations for a set of subsequent fragments, represented as 64-bit values. If the value of the **TfrfBoxVersion** field is %x00, the number of instances of this field MUST be exactly the value of **FragmentCount**.
- **FragmentAbsoluteTime32 (4 bytes):** The absolute timestamp of the first sample of a subsequent fragment, in timescale increments for the track.
- **FragmentDuration32 (4 bytes):** The total duration of all samples in a subsequent fragment, in timescale increments for the track.
- **FragmentAbsoluteTime64 (8 bytes):** The absolute timestamp of the first sample of a subsequent fragment, in timescale increments for the track.
- **FragmentDuration64 (8 bytes):** The total duration of all samples in a subsequent fragment, in timescale increments for the track.

```
TfrfBox = TfrfBoxLength TfrfBoxType [TfrfBoxLongLength] TfrfBoxUUID TfrfBoxFields
         TfrfBoxChildren
TfrfBoxType = %d117 %d117 %d105 %d100
TfrfBoxLength = BoxLength
TfrfBoxLongLength = LongBoxLength
TfrfBoxUUID = %xD4 %x80 %x7E %xF2 %xCA %x39 %x46 %x95
              %x8E %x54 %x26 %xCB %x9E %x46 %xA7 %x9F
TfrfBoxFields = TfrfBoxVersion
               TfrfBoxFlags
               FragmentCount
               (1* TfrfBoxDataFields32) / (1* TfrfBoxDataFields64)
TfrfBoxVersion = %x00 / %x01
TfrfBoxFlags = 24*24 RESERVED BIT
FragmentCount = UINT8
TfrfBoxDataFields32 = FragmentAbsoluteTime32
                     FragmentDuration32
TfrfBoxDataFields64 = FragmentAbsoluteTime64
```

```
FragmentDuration64
FragmentAbsoluteTime64 = UNSIGNED_INT32
FragmentDuration64 = UNSIGNED_INT32
FragmentAbsoluteTime64 = UNSIGNED_INT64
FragmentDuration64 = UNSIGNED_INT64
TfrfBoxChildren = *( VendorExtensionUUIDBox )
```

2.2.4.6 TfhdBox

The **TfhdBox** field and related fields encapsulate defaults for per-sample metadata in the fragment. The syntax of the **TfhdBox** field is a strict subset of the syntax of the Track Fragment Header Box that is defined in [ISO/IEC-14496-12].

TfhdBox (variable): The metadata container for per-sample defaults.

- **TfhdBoxLength (4 bytes):** The length of the **TfhdBox** field, in bytes, including the **TfhdBoxLength** field. If the value of the **TfhdBoxLength** field is %00.00.00.01, the **TfhdBoxLongLength** field MUST be present.
- **TfhdBoxLongLength (8 bytes):** The length of the **TfhdBox** field, in bytes, including the **TfhdBoxLongLength** field.
- **BaseDataOffset (8 bytes):** The offset, in bytes, from the beginning of the **MdatBox** field to the sample field in the **MdatBox** field.
- **SampleDescriptionIndex (4 bytes):** The ordinal of the sample description for the track that is applicable to this fragment. This field SHOULD be omitted.
- **DefaultSampleDuration (4 bytes):** The default duration of each sample, in increments that are defined by the **TimeScale** field for the track.
- **DefaultSampleSize (4 bytes):** The default size of each sample, in bytes.

DefaultSampleFlags (4 bytes): The default value of the **SampleFlags** field for each sample.

```
TfhdBox = TfhdBoxLength TfhdBoxType [TfhdBoxLongLength] TfhdBoxFields
          TfhdBoxChildren
TfhdBoxType = %d116 %d102 %d104 %d100
TfhdBoxLength = BoxLength
TfhdBoxLongLength = LongBoxLength
TfhdBoxFields = TfhdBoxVersion
                TfhdBoxFlags
                [ BaseDataOffset ]
                [ SampleDescriptionIndex ]
                [ DefaultSampleDuration ]
                [ DefaultSampleSize ]
                [ DefaultSampleFlags ]
TfhdBoxVersion = %x00
TfhdBoxFlags = 18*18 RESERVED BIT
               DefaultSampleFlagsPresent
               DefaultSampleSizePresent
               DefaultSampleDurationPresent
               RESERVED BIT
               SampleDescriptionIndexPresent
               BaseDataOffsetPresent
BaseDataOffset = UNSIGNED INT64
SampleDescriptionIndex = UNSIGNED INT32
DefaultSampleDuration = UNSIGNED INT32
DefaultSampleSize = UNSIGNED INT32
DefaultSampleFlags = SampleFlags
```

2.2.4.7 TrunBox

The **TrunBox** field and related fields encapsulate per-sample metadata for the requested fragment. The syntax of **TrunBox** is a strict subset of the syntax of the Track Fragment Run Box that is defined in [ISO/IEC-14496-12].

- **TrunBox (variable):** The container for per-sample metadata.
- **TrunBoxLength (4 bytes):** The length of the **TrunBox** field, in bytes, including the **TrunBoxLength** field. If the value of the **TrunBoxLength** field is %00.00.00.01, the **TrunBoxLongLength** field MUST be present.
- **TrunBoxLongLength (8 bytes):** The length of the **TrunBox** field, in bytes, including the **TrunBoxLongLength** field.
- SampleCount (4 bytes): The number of samples in the fragment.
- <u>MoofBox</u> field (section 2.2.4.1). If only one <u>TrunBox</u> is specified, then the <u>DataOffset</u> field MUST be the sum of the lengths of the <u>MoofBox</u> and all the fields in the <u>MdatBox</u> field (section 2.2.4.8).
- **FirstSampleFlagsPresent (1 bit):** Indicates that the default flags for the first sample are replaced if this field takes the value %b1.
- **SampleSizePresent (1 bit):** Indicates that each sample has its own size if this field takes the value %b1. If this field is not present, the default value that is specified by the **DefaultSampleSize** field is used.
- **SampleDurationPresent (1 bit):** Indicates that each sample has its own duration if this field takes the value %b1. If this field is not present, the default value that is specified by the **DefaultSampleDuration** field is used.
- **SampleFlagsPresent (1 bit):** Indicates that each sample has its own flags if this field takes the value %b1. If this field is not present, the default value that is specified by the **DefaultSampleFlags** field is used.
- **SampleCompositionTimeOffsetPresent (1 bit):** Indicates that each sample has a composition time offset if this field takes the value %b1.
- **FirstSampleFlags (4 bytes):** The value of the **SampleFlags** field for the first sample. This field MUST be present if and only if the **FirstSampleFlagsPresent** field takes the value %b1.
- **SampleSize (4 bytes):** The size of each sample, in bytes. This field MUST be present if and only if the **SampleSizePresent** field takes the value %b1. If this field is not present, its implicit value is the value of the **DefaultSampleSize** field.
- **SampleDuration (4 bytes):** The duration of each sample, in increments that are defined by the **TimeScale** for the track. This field MUST be present if and only if the **SampleDurationPresent** field takes the value %b1. If this field is not present, its implicit value is the value of the **DefaultSampleDuration** field.
- **TrunBoxSampleFlags (4 bytes):** The sample flags of each sample. This field MUST be present if and only if the **SampleFlagsPresent** field takes the value %b1. If this field is not present, its implicit value is the value of the **DefaultSampleFlags** field. If the **FirstSampleFlags** field is present and this field is omitted, this field's implicit value for the first sample in the fragment MUST be the value of the **FirstSampleFlags** field.

<u>DataOffsetPresent (1 bit):</u> Specifies whether the <u>DataOffset</u> field is present. This field MUST be set.

SampleCompositionTimeOffset (4 bytes): The Sample Composition Time offset of each sample, as defined in [ISO/IEC-14496-12]. This field MUST be present if and only if the **SampleCompositionTimeOffsetPresent** field takes the value %b1.

The syntax of the fields that are defined in this section, specified in ABNF [RFC5234], is as follows.

```
TrunBox = TrunBoxLength TrunBoxType [TrunBoxLongLength] TrunBoxFields
         TrunBoxChildren
TrunBoxType = %d116 %d114 %d117 %d110
TrunBoxLength = BoxLength
TrunBoxLongLength = LongBoxLength
TrunBoxFields = TrunBoxVersion
                TrunBoxFlags
                SampleCount
                DataOffset
                [ FirstSampleFlags ]
                *( TrunBoxPerSampleFields )
                ; TrunBoxPerSampleFields MUST be repeated exactly SampleCount times
TrunBoxFlags = 12*12 RESERVED BIT
               SampleCompositionTimeOffsetPresent
               SampleFlagsPresent
               SampleSizePresent
               SampleDurationPresent
               RESERVED BIT
               RESERVED BIT
               RESERVED_BIT
               RESERVED BIT
               RESERVED BIT
               FirstSampleFlagsPresent
               RESERVED BIT
               RESERVED BIT
               DataOffsetPresent
SampleCompositionTimeOffsetPresent = BIT
SampleFlagsPresent = BIT
SampleSizePresent = BIT
SampleDurationPresent = BIT
FirstSampleFlagsPresent = BIT
FirstSampleFlags = SampleFlags
TrunBoxPerSampleFields = [ SampleDuration ]
                         [ SampleSize ]
                         [ TrunBoxSampleFlags ]
                         [ SampleCompositionTimeOffset ]
SampleDuration = UNSIGNED INT32
SampleSize = UNSIGNED INT32
TrunBoxSampleFlags = SampleFlags
SampleCompositionTimeOffset = UNSIGNED INT32
TrunBoxChildren = *( VendorExtensionUUIDBox )
```

2.2.4.8 MdatBox

The **MdatBox** field and related fields encapsulate media data for the requested fragment. The syntax of the **MdatBox** field is a strict subset of the syntax of the Media Data Container Box that is defined in [ISO/IEC-14496-12].

MdatBox (variable): The media data container.

MdatBoxLength (4 bytes): The length of the MdatBox field, in bytes, including the MdatBoxLength field. If the value of the MdatBoxLength field is %00.00.00.01, the MdatBoxLongLength field MUST be present.

MdatBoxLongLength (8 bytes): The length of the MdatBox field, in bytes, including the MdatBoxLongLength field.

SampleData (variable): A single sample of media. Sample boundaries in the **MdatBox** field are defined by the values of the **DefaultSampleSize** and **SampleSize** fields in the **TrunBox** field.

The syntax of the fields that are defined in this section, specified in ABNF [RFC5234], is as follows.

2.2.4.9 Fragment Response Common Fields

This section defines the common fields that are used in the Fragment Response message for the following fields: **MoofBox**, **MfhdBox**, **TrafBox**, **TfxdBox**, **TfxfBox**, **TfhdBox**, and **TrunBox**.

SampleFlags (4 bytes): A comprehensive sample flags field.

SampleDependsOn (2 bits): Specifies whether this sample depends on another sample.

SampleDependsOnUnknown (2 bits): Unknown whether this sample depends on other samples.

SampleDependsOnOthers (2 bits): This sample depends on other samples.

SampleDoesNotDependOnOthers (2 bits): This sample does not depend on other samples.

SampleIsDependedOn (2 bits): Specifies whether other samples depend on this sample.

SampleIsDependedOnUnknown (2 bits): Unknown whether other samples depend on this sample.

SampleIsNotDisposable (2 bits): Other samples depend on this sample.

SampleIsDisposable (2 bits): No other samples depend on this sample.

SampleHasRedundancy (2 bits): Specifies whether this sample uses redundant coding.

RedundantCodingUnknown (2 bits): Unknown whether this sample uses redundant coding.

RedundantCoding (2 bits): This sample uses redundant coding.

NoRedundantCoding (2 bits): This sample does not use redundant coding.

SampleIsDifferenceValue (1 bit): A value of %b1 specifies that the sample is not a random access point in the stream.

SamplePaddingValue (3 bits): The sample padding value, as specified in [ISO/IEC-14496-12].

SampleDegradationPriority (2 bytes): The sample degradation priority, as specified in [ISO/IEC-14496-12].

VendorExtensionUUIDBox (Variable): A user extension box, as specified in [ISO/IEC-14496-12].

```
SampleFlags = 6*6 RESERVED BIT
                     SampleDependsOn
                     SampleIsDependedOn
                     SampleHasRedundancy
                     SamplePaddingValue
                     SampleIsDifferenceValue
                     SampleDegradationPriority
SampleDependsOn = SampleDependsOnUnknown
                 / SampleDependsOnOthers
                 / SampleDoesNotDependsOnOthers
SampleDependsOnUnknown = %b0 %b0
SampleDependsOnOthers = %b0 %b1
SampleDoesNotDependOnOthers = %b1 %b0
SampleIsDependedOn = SampleIsDependedOnUnknown
                    / SampleIsNotDisposable
                    / SampleIsDisposable
SampleIsDependedOnUnknown = %b0 %b0
SampleIsNotDisposable = %b0 %b1
SampleIsDisposable = %b1 %b0
SampleHasRedundancy = RedundantCodingUnknown
                     / RedundantCoding
                     / NoRedundantCoding
RedundantCodingUnknown = %b0 %b0
RedundantCoding = %b0 %b1
NoRedundantCoding = %b1 %b0
SamplePaddingValue = 3*3 BIT
SampleIsDifferenceValue = BIT
SampleDegradationPriority = UNSIGNED INT16
VendorExtensionUUIDBox = UUIDBoxLengTh UUIDBoxType [UUIDBoxLongLength] UUIDBoxUUID
                        UUIDBoxData
UUIDBoxType = %d117 %d117 %d105 %d100
UUIDBoxLength = BoxLength
UUIDBoxLongLength = LongBoxLength
UUTDBoxUUTD = UUTD
UUIDBoxData = *BYTE
BoxLength = UNSIGNED INT32
LongBoxLength = UNSIGNED INT64
UNSIGNED INT64 = 8*8 BYTE
RESERVED UNSIGNED INT32 = %x00 %x00 %x00 %x00
UNSIGNED INT32 = 4*4 BYTE
RESERVED UNSIGNED INT16 = %x00 %x00
UNSIGNED_INT16 = \overline{2}*2 BYTE
RESERVED BYTE = %x00
BYTE = 8 \times 8 BIT
RESERVED BIT = %b0
BIT = %b0 / %b1
```

2.2.5 Sparse Stream Pointer

The **SparseStreamPointer** field and related fields contain data that is required to locate the latest fragment of a sparse stream. This message is used in conjunction with a Fragment Response message.

SparseStreamPointer (variable): A set of data that indicates the latest fragment for all related sparse streams.

SparseStreamSet (variable): The set of latest fragment pointers for all sparse streams that are related to a single requested fragment.

SparseStreamFragment (variable): The latest fragment pointer for a single related sparse stream.

SparseStreamName (variable): The stream name of the related sparse name. The value of this field MUST match the **Name** field of the **StreamElement** field that describes the stream, specified in section 2.2.2.3, in the Manifest Response.

SparseStreamTimeStamp (variable): The timestamp of the latest timestamp for a fragment for the sparse stream that occurs at the same time or earlier than the presentation than the requested fragment.

The syntax of the fields that are defined in this section, specified in ABNF [RFC5234], is as follows.

```
SparseStreamPointer = (HeaderData DELIMETER)? "ChildTrack" "="
DQ SparseStreamSet *(DELIMETER SparseStreamSet) DQ
HeaderData = 1*CHAR
DELIMETER = ";"
SparseStreamSet = SparseStreamFragment *( ", " SparseStreamFragment)
SparseStreamFragment = SparseStreamName "=" SparseStreamTimeStamp
SparseStreamTimeStamp = STRING UINT64
```

2.2.6 Fragment Not Yet Available

The Fragment Not Yet Available message is an HTTP response that has an empty message body field and the HTTP status code 412 Precondition Failed, as specified in [RFC2616].

2.2.7 Live Ingest

The **LiveIngest** field and related fields contain data that is required to request the start of a live broadcast.

LiveIngestRequest (variable): The URI [RFC2396] to which the LiveIngestRequest field is sent.

Identifier (variable): A unique URISAFE_IDENTIFIER that enables the server to differentiate between different streams. Each identifier can have at most one active connection.

EventID (variable): An optional identifier that enables the reuse of URLs without collision due to downstream cache pollution. Publishing streams that have different event names to the same published URL simultaneously is an error. All encoders MUST use the same **EventID** identifier, either blank or a string. The default value is the empty string.

StreamID (variable): A unique identifier that is used to collate fragments in the case of encoder failover. It allows separate encoder nodes to POST to separate URLs, but multiple active connection URLs that have the same **StreamID** identifier can be used for redundancy. In that case, the server will filter out duplicated or out-of-order fragments. This identifier is commonly used to distinguish between video quality (for example, "Streams(1080p)", "Streams(720p)", "Streams(480p)").

The syntax of the fields that are defined in this section, specified in ABNF [RFC5234], is as follows.

```
LiveIngestRequest = Protocol "://" BroadcastURL Identifier Protocol = "http" / "https"
BroadcastURL = ServerAddress "/" PresentationPath ServerAddress = URISAFE_IDENTIFIER
PresentationPath = URISAFE_IDENTIFIER ".isml"
Identifier = [EventID ]StreamID
EventID = "/Events(" URISAFE_IDENTIFIER ")"
StreamID = "/Streams(" URISAFE_IDENTIFIER ")"
```

LiveIngestMessage (variable): The structure of the long-running POST operation requests that are sent from the encoder to the **LiveIngestRequest** field.

2.2.7.1 FileType

FileType (variable): Specifies the subtype and intended use of the MPEG-4 ([MPEG4-RA]) file, and high-level attributes.

MajorBrand (variable): Specified the major brand of the media file. MUST be set to "isml".

MinorVersion (variable): Specifies the minor version of the media file. MUST be set to 1.

CompatibleBrands (variable): Specifies the supported brands of MPEG-4. MUST include "piff" and "iso2".

The syntax of the fields that are defined in this section, specified in ABNF [RFC5234], is as follows.

```
FileType = MajorBrand MinorVersion CompatibleBrands
MajorBrand = STRING_UINT32
MinorVersion = STRING_UINT32
CompatibleBrands = "piff" "iso2" 0*(STRING_UINT32)
```

2.2.7.2 StreamManifestBox

The **StreamManifestBox** field and related fields contain metadata that is required to inform the client of all comprising streams in a broadcast. If **StreamManifestBox** is present in a POST request, the server sends a response, but it does not initialize the broadcast until all of the streams that are enumerated in the **StreamManifest** have sent an initial POST request. If the desired functionality is for the server broadcast to begin as soon as the first encoder connects, **StreamManifestBox** MUST be omitted.

StreamManifestBox (variable): Contains the StreamManifest and associated metadata.

The syntax of the fields that are defined in this section, specified in ABNF [RFC5234], is as follows.

```
StreamManifestBox = SMBoxType SMBoxLength SMBoxUUID SMVersion SMFlagsStreamManifest SMBoxType = %d117 %d117 %d105 %d100 SMBoxLength = BoxLength SMBoxUUID = %x3C %x2F %xE5 %x1B %xEF %xEE %x40 %xA3 %xAE %x81 %x53 %x00 %x19 %x9D %xC3 %x48 SMVersion = STRING_UINT8 SMFlags = 24*24 RESERVED BIT
```

StreamManifest (variable): Specifies a Synchronized Multimedia Integration Language (SMIL) 2.0-compliant document [SMIL2.1] that informs the server of all streams to allow broadcast delay until all are acquired. This field MUST be a well-formed XML document [XML] that is subject to the following constraints:

- The document's root element is a SMIL element.
- The document's XML declaration's major version is 1.
- The document's XML declaration's minor version is 0.
- The document does not use a document type definition (DTD).
- The document uses an encoding that is supported by the client implementation.

The XML elements that are specified in this document MUST use "http://www.w3.org/2001/SMIL20/Language" for a namespace. Instead of the default namespace, a named namespace MAY be used. In that case, all the following tags MUST have the namespace prefix that maps to this XML namespace.

Prolog (variable): The **Prolog** field, as specified in [XML].

StreamSMIL (variable): The body of the document field, as specified in section 2.2.7.2.1.

Misc (variable): The **Misc** field, as specified in [XML].

The syntax of the fields that are defined in this section, specified in ABNF [RFC5234], is as follows.

```
StreamManifest = prolog StreamSMIL Misc
```

2.2.7.2.1 StreamSMIL

The **StreamSMIL** field and related fields encapsulate the data that is required for the client to identify all the streams in a presentation.

SMIL (variable): Encapsulates all the metadata that is required for the client to identify all the streams in a presentation.

SMILReference (variable): Specifies a single stream. The server MUST wait for this stream before starting the broadcast. The **src** attribute is required and specifies the stream's relative URL.

The syntax of the fields that are defined in this section, specified in ABNF [RFC5234], is as follows.

2.2.7.3 LiveServerManifestBox

The **LiveServerManifestBox** field and related fields comprise the data that is provided to the server by the encoder. The data enables the server to interpret the incoming live stream and assign semantic meaning to the stream's tracks.

LiveServerManifestBox (variable): Contains the **LiveServerManifestBox** and associated metadata.

The syntax of the fields that are defined in this section, specified in ABNF [RFC5234], is as follows.

LiveServerManifest (variable): A SMIL 2.0-compliant document [SMIL2.1] that specifies the metadata for all the tracks that appear in a live presentation. This field MUST be a well-formed XML document [XML] that is subject to the following constraints:

- The document's root element is a SMIL field.
- The document's XML declaration's major version is 1.
- The document's XML declaration's minor version is 0.
- The document does not use a document type definition (DTD).
- The document uses an encoding that is supported by the client implementation.
- The XML elements that are specified in this document MUST use "http://www.w3.org/2001/SMIL20/Language" for a namespace. Instead of the default namespace, a named namespace MAY be used. In that case, all the following tags MUST have the namespace prefix that maps to this XML namespace.
- The XML elements that are specified in this document do not use XML namespaces.

Prolog (variable): The **Prolog** field, as specified in [XML].

LiveSMIL (variable): The body of the document field, as specified in section 2.2.7.3.1.

Misc (variable): The **Misc** field, as specified in [XML].

The syntax of the fields that are defined in this section, specified in ABNF [RFC5234], is as follows.

LiveServerManifest = prolog LiveSMIL Misc

2.2.7.3.1 LiveSMIL

The **LiveSMIL** field and related fields comprise the data that is required for the client to identify all the streams in a presentation.

SMIL (variable): The root container that is used by SMIL 2.0 [SMIL2.1]. The **xmIns** field MUST be set to http://www.w3.org/2001/SMIL20/Language.

SMILLiveHead (variable): The head element that contains the presentation-level metadata.

SMILLiveMeta (variable): The metadata of the presentation. The following attributes are supported:

name: Specifies the semantic meaning of metadata. This attribute MUST be present.

content: Specifies the value of metadata. This attribute MUST be present.

SMILLiveBody (variable): The body element that contains track information and references to other media.

SMILTrack (variable): One of the comprising tracks in the presentation. Can be video, audio, or text. The following attributes are supported:

- **src**: Specifies the file in which the track resides. This attribute is optional. For all Live Smooth Streaming manifests, the **src** attribute SHOULD be set to "Streams".
- **systemBitrate**: Specifies the bit rate of the track. This attribute MUST be present.

SMILParam (variable): Specifies a single parameter for a particular **SMILTrack**. The following attributes are supported:

- name: Specifies the name of the parameter. This attribute MUST be present.
- value: Specifies the parameter's value. This attribute MUST be present.

• **valuetype**: Specifies "type" of value attribute. This attribute MUST be present and MUST be set to "data".

The valid range and semantic meaning of the name and value attributes vary as described in the following table, depending on the value of the name attribute.

Name	Value	
trackID (required)	A required attribute that MUST be present. It specifies the ID of the track containing the described video, audio, or textstream element. This value correlates to the track_ID field in the tfhd and trak boxes for the track.	
trackName	An optional parameter that specifies the client-facing name of the track and appears in the Fragments() noun as part of the URL. All the tracks that have the same value for systemBitrate and attributes MUST have distinct track names. If this parameter is omitted, the following default track names are assigned by IIS: video tracks: value="video" audio tracks: value="audio" textstream tracks: value="textstream"	
manifestOutput	An optional parameter that specifies whether sample data for the particular track is accumulated into the manifest and therefore made immediately available to the client. Valid values for this parameter are TRUE or FALSE. If omitted, the default value is FALSE and sample data is not accumulated in the manifest.	
parentTrackName	An optional parameter that identifies the track as being a sparse track and also specifies the name of its parent track. If this track is a control track, its data is downloaded transparently with the data from the parent track. Valid values for this parameter are trackName parameters for other tracks in the presentation. The tracks that are referenced by parentTrackName MUST NOT be control tracks and MUST NOT be sparse tracks.	
{namepace}_{custom attribute}	An optional parameter allowing the definition of additional extended attributes for a track. The namespace and custom attribute are defined on a per-use basis with the brackets omitted. This parameter can be used to discriminate between tracks having the same track name and bit rate.	
timescale	An optional parameter that specifies the timescale for this track, as the number of units that pass in 1 second. If this parameter is not present, the default value that is used is 10,000,000, which maps to increments of 100 nanoseconds.	
Subtype	An optional parameter that specifies information that can be used by the client to identify characteristics of the track.	

The syntax of the fields that are defined in this section, specified in ABNF [RFC5234], is as follows.

```
SMIL = "<" SMILMediaElementName SMILMediaNamespace ">" S?
       SMILLiveHead S SMILLiveBody S?
       "</" SMILMediaElementName ">"
SMILMediaElementName = "smil"
SMILMediaNamespace = "xmlns" Eq DQ "http://www.w3.org/2001/SMIL20/Language" DQ
SMILLiveHead = "<head"> S SMILLiveMeta S "</head>""
{\tt SMILLiveMeta = "<\!meta " S "name" Eq DQ IDENTIFIER DQ S "content" Eq DQ IDENTIFIER DQ S?}
              "/>"
SMILLiveBody = "<body>" S "<switch>" S SMILTracks S "</switch"> S "</body>"
SMILTracks = 1*(SMILVideoTrack / SMILAudioTrack / SMILTexttrack)
SMILVideoTrack = ="<video S SMILTrackAttributes S ">" S 1*SMILParam S "</video>"
SMILAudioTrack ="<audio S SMILTrackAttributes S ">" S 1*SMILParam S "</audio>"
SMILTextTrack = ="<textstream S SMILTrackAttributes S ">" S 1*SMILParam S "</textstream>"
{\tt SMILTrackAttributes = "src" S Eq S DQ "Streams" DQ S "systemBitrate" S Eq S DQ}
                      1*DIGIT DQ S ">"
{\tt SMILParam = "<param" S "name" Eq DQ IDENTIFIER DQ S "value" Eq DQ IDENTIFIER DQ S?}
            "valuetype" Eq DQ "data" DQ S "/>"
```

2.2.7.4 MoovBox

The **MoovBox** field is as described in [ISO/IEC-14496-12].

2.2.7.5 Fragment

The fragment consists of the MoofBox (section 2.2.4.1) field and the MdatBox (section 2.2.4.8) field.

To handle live streams, the server requires a **TrackFragmentExtendedHeader** field inside the TrafBox (section 2.2.4.3) field.

2.2.7.5.1 Track Fragment Extended Header

The **TrackFragmentExtendedHeader** field and related fields specify the fragment's duration and absolute starting offset in timescale increments for the track. These fields MUST be present for every fragment in a live stream originating from an encoder and SHOULD be omitted otherwise.

Version (variable): Specified a value that is limited to 1 or 0 signifying 64-bit or 32-bit times, respectively.

FragTime (variable): Specifies the absolute time of the fragment's first sample in timescale increments. MUST be a 32-bit integer if **Version** = 0 and a 64-bit integer otherwise.

FragDuration (variable): Specifies the duration of the entire fragment in timescale increments. MUST be a 32-bit integer if **Version** = 0 and a 64-bit integer otherwise.

The syntax of the fields that are defined in this section, specified in ABNF [RFC5234], is as follows.

```
TrackFragmentExtendedHeader = Version FragTime FragDuration TFEHFlags
Version = STRING_UINT8
FragTime = STRING_UINT32 / STRING_UINT64
FragDuration = STRING_UINT32 / STRING_UINT64
TFEHFlags = 24*24 RESERVED BIT
```

2.2.8 Server-to-Server Ingest

The **ServerIngest** field and related fields contain data that is required when a server is requesting a broadcast and its related streams from another server.

ServerIngestRequest (variable): The URI [RFC2396] to which the ServerIngest request is sent.

EventID (variable): An optional identifier that enables the reuse of URLs, as specified in section 2.2.7.

The syntax of the fields that are defined in this section, specified in ABNF [RFC5234], is as follows.

```
ServerToServerRequest= Protocol "://" BroadcastURL Identifier
Protocol = "http" / "https"
BroadcastURL = ServerAddress "/" PresentationPath "/streammanifest"
ServerAddress = URISAFE_IDENTIFIER
PresentationPath = URISAFE IDENTIFIER ".isml"
```

The response that is sent by a server that is receiving a **ServerIngestRequest** resembles a **LiveIngestMessage**, as specified in sections 2.2.7.1 through 2.2.7.5.

3 Protocol Details

3.1 Client Details

3.1.1 Abstract Data Model

This section describes a conceptual model of possible data organization that an implementation maintains to participate in this protocol. The described organization is provided to facilitate the explanation of how the protocol behaves. This document does not mandate that implementations adhere to this model as long as their external behavior is consistent with that described in this document.

The client acts in accordance with the following model.

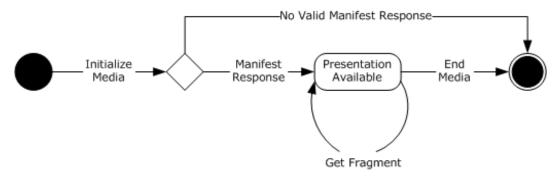


Figure 3: Client state machine diagram

The main data elements that are required by any implementation are:

- Presentation Description: A hierarchical data element that encapsulates metadata from the presentation, as specified in section 3.1.1.1.
- Fragment Description: Metadata and samples for a single fragment, as specified in section 3.1.1.2.
- Active Presentation: An instance of the Presentation Description data element. This data element is maintained as state by the client.
- Presentation Available: A flag that indicates whether the Active Presentation has been successfully initialized. This data element is maintained as state by the client.
- Sparse Stream Pointer Header: A string that contains the name of the HTTP header that is used to carry the Sparse Stream Pointer message, specified in section 2.2.5.

3.1.1.1 Presentation Description

The Presentation Description data element encapsulates all metadata for the presentation.

Presentation Metadata: A set of metadata that is common to all streams in the presentation. Presentation Metadata comprises the following fields, specified in section 2.2.2.1:

- MajorVersion
- MinorVersion
- TimeScale
- Duration

- IsLive
- LookaheadCount
- DVRWindowLength

Stream Collection: A collection of Stream Description data elements, as specified in section 3.1.1.1.2.

Protection Description: A collection of Protection System Metadata Description data elements, as specified in section 3.1.1.1.1.

3.1.1.1.1 Protection System Metadata Description

The Protection System Metadata Description data element encapsulates metadata that is specific to a single Content Protection System.

Protection Header Description: Content protection metadata that pertains to a single Content Protection System. Protection Header Description comprises the following fields, specified in section 2.2.2.2:

- SystemID
- ProtectionHeaderContent

3.1.1.1.2 Stream Description

The Stream Description data element encapsulates all metadata that is specific to a single stream.

Stream Metadata: A set of metadata that is common to all tracks for the stream. Stream Metadata comprises the following fields, specified in section 2.2.2.3:

- StreamTimeScale
- Type
- Name
- NumberOfFragments
- NumberOfTracks
- Subtype
- Url
- StreamMaxWidth
- StreamMaxHeight
- DisplayWidth
- DisplayHeight

Track Collection: A collection of Track Description data elements, as specified in section 3.1.1.1.2.1.

Fragment Reference Collection: An ordered collection of Fragment Reference Description data elements, as specified in section 3.1.1.1.3.

Sparse Stream Flag: A Boolean flag that specifies whether the stream is a sparse stream.

Parent Stream: A reference to the Stream Description data element for this stream's Parent Stream. This data element SHOULD NOT be set unless the stream is a sparse stream.

Last Downloaded Fragment: A 64-bit, unsigned integer that holds a reference to the Last Known Fragment for a sparse stream. This data element SHOULD NOT be set unless the stream is a sparse stream.

3.1.1.1.2.1 Track Description

The Track Description data element encapsulates all metadata that is specific to a single track.

Track Metadata: A set of metadata that is common to all fragments for the track. Track Metadata contains the following fields, specified in section 2.2.2.5:

- Index
- Bitrate
- MaxWidth
- MaxHeight
- SamplingRate
- AudioTag
- BitsPerSample
- PacketSize
- CodecPrivateData
- NALUnitLengthField

Custom Attributes Collection: A collection of Custom Attribute Description data elements, as specified in section 3.1.1.1.2.1.1.

3.1.1.1.2.1.1 Custom Attribute Description

The Custom Attribute Description data element encapsulates a key/value pair that disambiguates tracks.

Key Value Pair: A single key/value pair. Key Value Pair contains the following fields, specified in section 2.2.2.5.1:

- CustomAttributeName
- CustomAttributeValue

3.1.1.1.3 Fragment Reference Description

The Fragment Reference Description data element encapsulates metadata that is needed to identify a fragment in the stream and to create a corresponding Fragment Request message.

Fragment Reference Metadata: A set of metadata that describes a set of related fragments in all tracks for the stream. Fragment Reference Metadata contains a collection of Track-Specific Fragment Reference Description data elements, specified in section 3.1.1.1.3.1, and the following fields, specified in section 2.2.2.6:

- FragmentNumber
- FragmentDuration
- FragmentTime

Track-Specific Fragment Reference Collection: A collection of Track-Specific Fragment Reference Description data elements, as specified in section 3.1.1.1.3.1.

3.1.1.1.3.1 Track-Specific Fragment Reference Description

The Fragment Reference Description data element encapsulates metadata that is needed to identify a fragment in the stream and to create a corresponding Fragment Request message.

Track-Specific Fragment Reference Metadata: A set of metadata that describes a set of related fragments in all tracks for the stream. Fragment Reference Metadata contains the following fields, specified in section 2.2.2.6:

- TrackFragmentIndexAttribute
- ManifestOutputSample

3.1.1.2 Fragment Description

The Fragment Description data element encapsulates metadata and sample data for a single fragment.

Fragment Metadata: A set of metadata that is common to all samples in the fragment. Fragment Metadata contains the following fields:

- SequenceNumber, specified in section 2.2.4.2
- DefaultSampleDuration, specified in section 2.2.4.4
- DefaultSampleSize, specified in section 2.2.4.4
- DefaultSampleFlags, specified in section 2.2.4.4
- FirstSampleFlags, specified in section 2.2.4.5
- VendorExtensionUUIDBox, specified in section 2.2.4.9

Sample Collection: A collection of Sample Description data elements, as specified in section 3.1.1.2.1.

3.1.1.2.1 Sample Description

The Sample Description data element encapsulates the metadata and data for a single sample.

Sample Metadata: A set of attributes that pertain to the sample. Sample Metadata contains the following fields:

- SampleDuration, specified in section 2.2.4.5
- TrunBoxSampleFlags, specified in section 2.2.4.5
- SampleSize, specified in section 2.2.4.5
- SampleCompositionTimeOffset, specified in section 2.2.4.5
- SampleData, specified in section 2.2.4.6

3.1.2 Timers

None.

3.1.3 Initialization

Initialization of the client is triggered by an Open Presentation event, specified in section 3.1.4.1. At Initialization, the Presentation Available flag is set to false.

The Sparse Stream Pointer Header is initialized from configuration above the Smooth Streaming Transport Protocol layer. The configured value on the client MUST match the configured value on the server for interoperability. <2>

3.1.4 Higher-Layer Triggered Events

The client is initiated by a higher-layer implementation that decodes samples for playback to the end user and uses the state of playback and end-user interaction to initiate Fragment Requests by the client. The following events trigger specific behavior on the client:

- Open Presentation, specified in section 3.1.4.1
- Get Fragment, specified in section 3.1.4.2
- Close Presentation, specified in section 3.1.4.3

3.1.4.1 Open Presentation

The Open Presentation event is used at the start of a viewing session. This event has no effect if the value of the Presentation Available flag is TRUE.

The higher-layer implementation provides the following data element:

 Presentation URI: A string whose syntax matches the syntax of the PresentationURI field, specified in section 2.2.1.

When the Open Presentation event is triggered, the client sends a Manifest Request message to the server. Creation of the Manifest Request message is subject to the following rule:

• The value of the **PresentationURI** field in the Fragment Request is set to the value of the presentation URI data element.

If the processing of the Manifest Request, as specified in section 3.1.5.1, yields a Presentation Description data element, the client MUST perform the following operations:

- Set the Presentation Available flag to TRUE.
- Return the Presentation Description data element to the higher-layer implementation.

3.1.4.2 Get Fragment

The Get Fragment event is used during the course of the viewing session. This event has no effect when the value of the Presentation Available flag is false.

The higher-layer implementation provides the following data elements:

- Presentation URI: A string whose syntax matches the syntax of the PresentationURI field, specified in section 2.2.1.
- Request Stream: A Stream Description data element for the fragment to Request.
- Request Track: A Track Description data element for the fragment to Request.
- Request Fragment: A Fragment Reference Description data element for the fragment to Request.

When the Get Fragment event is triggered, the client sends a Fragment Request message to the server. Creation of the Fragment Request message is subject to the following rules:

- The value of the PresentationURI field in the Fragment Request is set to the value of the Presentation URI data element.
- The value of the **BitratePredicate** field in the Fragment Request is set to the value of the **Bitrate** field in the Request Track data element.
- One instance of the CustomAttributesPredicate field is created per instance of the Custom Attribute Description data element in the Request Track data element.
- The value of the CustomAttributeKey field of each CustomAttributesPredicate field is set to the value of the CustomAttributeName field in the corresponding CustomAttributesElement field.
- The value of the CustomAttributeValue field of each CustomAttributesPredicate field is set to the value of the CustomAttributeValue field in the corresponding CustomAttributesElement field.
- The value of the **StreamName** field in the Fragment Request is set to the value of the **Name** field in the Stream Description data element.
- The value of the **Time** field in the Fragment Request is set to the value of the **FragmentTime** field in the Request Fragment data element.

If the processing of the Fragment Response, as specified in section 3.1.5.2, yields a Fragment Description data element, the client MUST return the data element to the higher-layer implementation.

No state change is effected when the Get Fragment event is triggered.

3.1.4.3 Close Presentation

The Close Presentation event is used at the end of a viewing session. This event has no effect if the value of the Presentation Available flag is false.

When the Close Presentation event is triggered, the client sets the Presentation Available flag to false and enters the Final state.

3.1.5 Processing Events and Sequencing Rules

The following event processing and sequencing rules apply:

- Manifest Request and Manifest Response, as specified in section 3.1.5.1
- Fragment Request and Fragment Response, as specified in section 3.1.5.2
- The expected Response from the server to a Fragment Request message is a Fragment Response message. If the Response to a received Fragment Request message contains a message body [RFC2616] but is not a valid Fragment Response, the client SHOULD return the error to the higher layer.
- The expected Response from the server to a Manifest Request Message is a Manifest Response message. If the Response that is received is not a valid Manifest Response message, the client MUST enter the Final state.

3.1.5.1 Manifest Request and Manifest Response

When a Manifest Request is sent to the server, the client MUST wait for a Manifest Response message to arrive. If the underlying transport returns an error, the client MUST enter the Final state.

If the underlying transport returns a Response that adheres to the syntax of the Fragment Response message, the message is processed to yield a Presentation Description, subject to the following processing rules:

- The Presentation Metadata data element is populated by using data in the **SmoothStreamingMedia** field, as specified in section 2.2.2.1, subject to the field mapping rules that are specified in section 3.1.1.1.
- The Protection Description data element is populated by using data in the **ProtectionElement** field, as specified in section 2.2.2.2, subject to the field mapping rules that are specified in section 3.1.1.1.1.
- The Stream Collection data element is populated by creating one Stream Description data element per instance of the **StreamElement** field, specified in section 2.2.2.3.
- Each Stream Description data element is populated by using data in the corresponding
 StreamElement field, subject to the field mapping rules that are specified in section 3.1.1.1.2.
- If the Stream Description data element's Parent Track field is set, its Sparse Stream Flag is set to true. Otherwise, the Sparse Stream Flag is set to false.
- The Track Collection data element of each Stream Description data element is populated by creating one Track Description data element per instance of the **TrackElement** field, specified in section 2.2.2.5, in the corresponding **StreamElement** field.
- Each Track Description data element is populated by using data in the corresponding
 TrackElement field, subject to the field mapping rules that are specified in section 3.1.1.1.2.1.
- The Custom Attributes Collection data element of each Track Description data element is populated by creating one Custom Attribute Description data element per instance of the CustomAttributesElement field, specified in section 2.2.2.5.1, in the corresponding TrackElement field.
- Each Custom Attribute Description data element is populated by using data in the corresponding CustomAttributesElement field, subject to the field mapping rules that are specified in section 2.2.2.5.1.
- The Fragment Reference Collection data element of each Stream Description data element is populated by creating one Fragment Reference Description data element per instance of the StreamFragmentElement field, specified in section 2.2.2.6, in the corresponding StreamElement field.
- Each Fragment Reference Description data element is populated by using data in the corresponding **StreamFragmentElement** field, subject to the field mapping rules that are specified in section 3.1.1.1.3.
- The Fragment Reference Collection data element of each Stream Description data element is populated by creating one Fragment Reference Description data element per instance of the StreamFragmentElement field, specified in section 2.2.2.6, in the corresponding StreamElement field.
- Each Fragment Reference Description data element is populated by using data in the corresponding **StreamFragmentElement** field, subject to the field mapping rules that are specified in section 3.1.1.1.3.

- The Track-Specific Fragment Reference Collection data element of each Fragment Reference Description data element is populated by creating one Track-Specific Fragment Reference Description data element per instance of the **TrackFragmentElement** field, specified in section 2.2.2.6.1, in the corresponding **StreamFragmentElement** field.
- Each Track-Specific Fragment Reference Description data element is populated by using data in the corresponding **StreamFragmentElement** field, subject to the field mapping rules that are specified in section 3.1.1.1.3.

After the population of the Presentation Description, the following rules MUST be applied:

- If the **StreamTimeScale** field for any Stream Description data element is not set, the **StreamTimeScale** field for that Stream Description data element is set to the value of the **Duration** field of the Presentation Description data element.
- If the Duration field of the Presentation Metadata data element is equal to 0, the Duration field is set to the result of the following computation:
 - For each Stream Description data element, compute a Stream Duration value by summing the Fragment Duration fields of each Fragment Reference Description data element, and dividing by the value of the **StreamTimeScale** field for that Stream Description data element.
 - Set the Duration field by multiplying the maximum of the set of computed Stream Duration values by the value of the **TimeScale** field in the Presentation Metadata data element.
- If the **Name** field of the Stream Description data element is not set, the Name element is set to the value of the **Type** field. If, after this operation, the Name fields of all Stream Description data elements are not unique with respect to each other, the data is considered invalid, and the client SHOULD enter the Final state without yielding a Presentation Description data element.
- If, for any Stream Description data element, the StreamMaxWidth field is not set, and the Type field is "video", the StreamMaxWidth field is set to the maximum of all MaxWidth fields in all Track Description data elements that are contained in the Stream Description data element.
- If, for any Stream Description data element, the **StreamMaxHight** field is not set, and the **Type** field is "video", the **StreamMaxHeight** field is set to the maximum of all **MaxHeight** fields in all Track Description data elements that are contained in the Stream Description data element.
- In each Stream Description data element, the client MUST iterate through the Fragment Reference Collection in order and apply the following rules for each Fragment Reference Description data element:
 - If the current Fragment Reference Description data element is the last in the collection and the value of the **FragmentDuration** field is not set, the data is considered invalid, and the client MUST enter the Final state without yielding a Presentation Description data element.
 - If neither of the values of the **FragmentTime** and **FragmentDuration** fields for a single Fragment Reference Description is set, the data is considered invalid, and the client MUST enter the Final state without yielding a Presentation Description data element.
 - If the current Fragment Reference Description data element is the first in the collection and the value of the **FragmentTime** field in the collection is not set, the value of the **FragmentTime** field is set to 0.
 - If the value of the FragmentTime field in the current Fragment Reference Description data element is not set, the value of the FragmentTime field is set to the sum of the values of the FragmentTime and FragmentDuration fields of the preceding Fragment Reference Description data element.

- If the value of the FragmentDuration field in the current Fragment Reference Description
 data element is not set, the value of the FragmentDuration field is set to the value that is
 obtained by subtracting the value of the FragmentTime field from the value of the
 FragmentTime field in the following Fragment Reference Description data element in the
 collection.
- If the value of the **FragmentTime** field is greater than the value of the **FragmentTime** field
 in the following Fragment Reference Description data element in the collection, the client
 MUST enter the Final state without yielding a Presentation Description data element.

If the underlying transport returns a Response that does not adhere to the syntax of the Manifest Response message, the client MUST enter the Final state without yielding a Presentation Description data element.

3.1.5.2 Fragment Request and Fragment Response

When a Fragment Request is sent to the server, the client MUST wait for a Fragment Response message to arrive. If the underlying transport returns an error, the client MUST enter the Final state. Processing makes use of the following variables:

Current Sample Start: The offset of the beginning of the current sample, in bytes. This value of Current Sample Start is initialized to 0.

Sparse Stream Notifications: A collection in which each entry contains two data points:

- Stream Description Reference: A reference to the Stream Description data element for which a new fragment is available.
- Timestamp: A 64-bit, unsigned integer that represents the timestamp of the new fragment.

If the underlying transport returns a Response that adheres to the syntax of the Fragment Response message, the message is processed to yield a Presentation Description, subject to the following processing rules:

- The Fragment Description data element is using data in the **FragmentMetadata** field, as specified in section 2.2.4, subject to the field mapping rules that are specified in section 3.1.1.2.
- The Sample Collection data element is populated by creating a Sample Description data element per instance of the TrunBoxPerSampleFields field, specified in section 2.2.4.5.
- Each Sample Description data element is populated by using data in the **FragmentMetadata** field, as specified in section 2.2.4.5, subject to the field mapping rules that are specified in section 3.1.1.1.2.

After the population of the Fragment Description, the following rules MUST be applied:

- If the **FirstSampleFlags** field of the Fragment Description is not set, the value of this field is set to the value of the **DefaultSampleFlags** field.
- In each Fragment Description data element, the client MUST iterate through the Fragment Collection in order and apply the following rules for each Fragment Description data element:
 - If the current Sample Description data element is the first in the collection and the value of the **SampleFlags** field is not set, the value of the **SampleFlags** field is set to the value of the **FirstSampleFlags** field in the Fragment Description data element.
 - If the value of the **SampleDuration** field of the current Sample Description data element is not set, the value is set to the value of the **DefaultSampleDuration** field in the Fragment Description data element.

• If the value of the **SampleSize** field of the current Sample Description data element is not set, the value is set to the value of the **DefaultSampleSize** field in the Fragment Description data element.

If the underlying transport returns a Response that does not adhere to the syntax of the Fragment Response message, the client MUST enter the Final state without yielding a Fragment Description data element and stop further processing of these rules.

If the Sparse Track Flag in the Stream Description data element that is used to generate the Fragment Request is true, the client MUST update the Last Downloaded Fragment field of the Stream Description by setting the Last Downloaded Timestamp value to match the timestamp of the Fragment Request.

The client MUST attempt to match the HTTP header [RFC2616] whose name matches the value of the Sparse Stream Pointer Header field, specified in section 3.1.1, to the syntax of the Sparse Stream Pointer message, specified in section 2.2.5. If a match is found, the following additional processing is performed:

- For each SparseStreamFragment field in the Sparse Stream Pointer message, the client MUST perform the following operations:
 - Search the Stream Collection data element in the Active Presentation data element to locate the Stream Description whose **Name** field matches the **SparseStreamName** field.
 - If no match can be found or if the Sparse Stream Flag of the matching Stream Description data element is false, the client MUST enter the Final state without yielding a Fragment Description data element.
 - Compare the value of the SparseStreamTimeStamp field to the Last Downloaded Timestamp field of the Stream Description data element.
 - If the Last Downloaded Timestamp field is not set, or if the value of the SparseStreamTimeStamp field is greater than the Last Downloaded Timestamp field, add an entry to the Sparse Stream Notifications collection for which the Stream Description Reference field is set to the matching Stream Description, and the Timestamp field is set to the value of the SparseStreamTimeStamp field.

If the Sparse Stream Notifications collection is not empty, the client yields this collection to the higher layer in addition to the Fragment Description.

3.1.6 Timer Events

None.

3.1.7 Other Local Events

None.

3.2 Server Details

The server does not maintain state and treats all arriving messages independently.

3.2.1 Abstract Data Model

This section describes a conceptual model of possible data organization that an implementation maintains to participate in this protocol. The described organization is provided to facilitate the explanation of how the protocol behaves. This document does not mandate that implementations adhere to this model as long as their external behavior is consistent with that described in this document.

The server uses the same conceptual model as the client, specified in section 3.1.1.

3.2.2 Timers

None.

3.2.3 Initialization

There is no initialization required for the Smooth Streaming Transport Protocol layer. Successful initialization of the underlying transport (HTTP) is a prerequisite for successful operation of the server.

The Sparse Stream Pointer Header is initialized from configuration above the Smooth Streaming Transport Protocol layer. The configured value on the client MUST match the configured value on the server for interoperability. <3>

3.2.4 Higher-Layer Triggered Events

None.

3.2.5 Processing Events and Sequencing Rules

The following event processing and sequencing rules apply:

- When a valid Manifest Request message arrives, the server MUST respond with a Manifest Response message.
- When a valid Fragment Request message arrives, the server MUST respond with a Fragment Response message. Depending on the value of the **FragmentsNoun** field in the Fragment Request (section 2.2.3), the form of the **FragmentResponse** field, specified in section 2.2.4, varies according to the following rules:
 - If the FragmentsNoun field is a FragmentsNounFullResponse, the FragmentResponse field MUST be a FragmentFullResponse.
 - If the FragmentsNoun field is a FragmentsNounMetadataOnly, the FragmentResponse field MUST be a FragmentMetadataResponse.
 - If the FragmentsNoun field is a FragmentsNounDataOnly, the FragmentResponse field MUST be a FragmentDataResponse.
 - If the FragmentsNoun field is a FragmentsNounIndependentOnly, the FragmentResponse field MUST be a FragmentFullResponse, and all samples in the FragmentResponse field MUST be independently decodable, as defined in [ISO/IEC-14496-12].

The following special processing rules apply when a Fragment Response is generated in a live presentation:

- Requested Streams Collection: The server computes the set of all Stream Descriptions that pertain to the fragments that are referenced in the incoming Fragment Request message.
- For each entry in the Requested Streams Collection, perform the following processing:
 - If the selected item is not a child stream of another stream, do the following:
 - Child Streams Collection: The server computes the set of all Stream Descriptions for which the Parent Streams field references the selected item in the Requested Streams Collection.

- From each item in the Child Streams Collection, generate a **SparseStreamFragment** field, specified in section 2.2.5, by setting the **SparseStreamName** field to the **Name** field of the Stream Description data element, and setting the **SparseStreamTimestamp** field to the greatest timestamp of any fragment for the corresponding stream that is available from the server, but that is not later than the timestamp of the corresponding requested fragment.
- Generate a SparseStreamSet field from the SparseStreamFragment fields that were generated in the previous step.
- If the selected item is a child stream of another stream, and the requested fragment is not the first fragment in the track, do the following:
 - Generate a SparseStreamFragment field, specified in section 2.2.5, by setting the SparseStreamName field to the Name field of the selected item. Set the SparseStreamTimestamp field to the timestamp of the preceding fragment in the track.
 - Generate a SparseStreamSet field containing a single SparseStreamFragment field, as specified in the preceding step.
- If any SparseStreamSet fields are generated as a result of the preceding steps, generate a SparseStreamPointer field according to the following rules:
 - If the processing rules that are specified by HTTP [RFC2616] result in an HTTP header whose name matches the value of the Sparse Stream Pointer Header field, the data becomes the **HeaderData** field. Otherwise, the **HeaderData** and DELIMITER fields are omitted.
 - The remainder of the SparseStreamPointer field is generated from the SparseStreamSet fields.

3.2.6 Timer Events

None.

3.2.7 Other Local Events

None.

3.3 Live Encoder Details

3.3.1 Abstract Data Model

This section describes a conceptual model of possible data organization that a live encoding implementation maintains in order to participate in this protocol. The described organization is provided to facilitate the explanation of how the protocol behaves. This document does not mandate that implementations adhere to this model as long as their external behavior is consistent with that described in this document.

The live encoder acts in accordance with the following model.

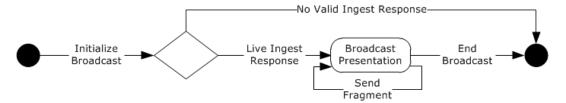


Figure 4: Live Encoder state machine diagram

The main data elements that are required by any implementation are:

Live Server Manifest Box: Includes a live server manifest that describes tracks and metadata in an MPEG-4 ([MPEG4-RA]) container, as specified in [ISO/IEC-14496-12].

Stream Manifest Box (optional): Responsible for enumerating all streams, ensuring that clients wait for all the streams before beginning a broadcast, as specified in section 2.2.7.2.

File Type Box: Specifies the subtype and intended use of the MPEG-4 file, along with high-level attributes as specified in section 2.2.7.1.

Movie: This is the media file in fragmented-MPEG-4 format, as specified in [ISO/IEC-14496-12].

Fragment: This is the media fragment, as specified in section 2.2.7.5.

3.3.2 Timers

None.

3.3.3 Initialization

An HTTP POST request from an encoder with an empty body (zero content length) using the URL as specified in the **LiveIngestRequest** field (2.2.7).

The server does not send back a response until the entire POST is received. This allows for error detection before all the data is ready, which is necessary in long live streams.

3.3.4 Higher-Layer Triggered Events

The **LiveIngest** point (section 2.2.7) is driven by a higher-layer implementation that ingests streams for broadcast to the end user. The following events trigger specific behavior on the **LiveIngest** point:

- Open Presentation, specified by section 3.3.4.1.
- End Ingest, specified by section 3.3.4.2.

3.3.4.1 Start Stream

After a 200 HTTP response is received from the server following initialization, the encoder SHOULD initiate a new, long-running HTTP POST request. The payload of the request MUST be the fragment MPEG-4 ([MPEG4-RA]) stream, starting from the header boxes and followed by the fragments. The request MUST follow the specifications in Transport (section 2.1).

If a **StreamManifest** (section 2.2.7.2) is provided by the encoder, the server waits until all the enumerated streams are received before starting the broadcast. If all the streams are not received within the defined duration time, some of the earlier streams' data MAY be discarded and lost before initialization.

3.3.4.2 Stop Stream

A started stream can be stopped only by an End-Of-Stream (EOS) signal from the encoder, a manual shutdown command, or an internal error. To properly signify the end of a live broadcast, the encoder SHOULD send an empty MfraBox as specified by [ISO/IEC-14496-12] with no embedded sample entries in the Tfra box and no MfroBox following, as specified by [ISO/IEC-14496-12].

The long-running POST request SHOULD be properly terminated by closing the HTTP connection as specified in the HTTP protocol [RFC2616].

3.3.5 Processing Events and Sequencing Rules

None.

3.3.6 Timer Events

None.

3.3.7 Other Local Events

None.

4 Protocol Examples

4.1 Manifest Response

The following is an example of a Manifest Response (section 2.2.2) message.

```
<?xml version="1.0" encoding="UTF-8"?>
<SmoothStreamingMedia MajorVersion="2" MinorVersion="0"</pre>
      Duration="2300000000" TimeScale="10000000">
   <Protection>
     <ProtectionHeader SystemID="{9A04F079-9840-4286-AB92E65BE0885F95}">
        <!-- Base 64-Encoded data omitted for clarity -->
     </ProtectionHeader>
   </Protection>
   <StreamIndex
      Type = "video"
      Chunks = "115"
      QualityLevels = "2"
      MaxWidth = "720"
      MaxHeight = "480"
      TimeScale="10000000"
       "QualityLevels({bitrate}, {CustomAttributes})/Fragments(video={start time})"
      Name = "video"
      <QualityLevel Index="0" Bitrate="1536000" FourCC="WVC1"</pre>
         MaxWidth="720" MaxHeight="480"
         CodecPrivateData = "270000010FCBEE1670EF8A16783BF180C9089CC4AFA11C0000010E1207F840"
         <CustomAttributes>
            <Attribute Name = "Compatibility" Value = "Desktop" />
         </CustomAttributes>
      </QualityLevel>
      <QualityLevel Index="5" Bitrate="307200" FourCC="WVC1"
         MaxWidth="720" MaxHeight="480"
         CodecPrivateData = "270000010FCBEE1670EF8A16783BF180C9089CC4AFA11C0000010E1207F840">
         <CustomAttributes>
            <Attribute Name = "Compatibility" Value = "Handheld" />
         </CustomAttributes>
      </QualityLevel>
      <c t = "0" d = "19680000" />
      <c n = "1" t = "19680000" d="8980000" />
   </StreamIndex>
</SmoothStreamingMedia>
```

4.2 Fragment Request

The following is an example of a Fragment Request (section 2.2.3) message. It follows the Manifest Response (section 4.1) message example, in compliance with the sequencing rules that are specified in section 3.1.5.

/PubPoint.ism/QualityLevels(307200,Compatibility=Handheld)/Fragments(video=1968000)

4.3 Live Ingest Request

The following is an example of a **LiveIngestRequest** as specified in section 2.2.7.

```
http://Server/mybroadcast.isml/streams(720p)
```

4.4 Stream Manifest

The following is an example of a **StreamManifest** as specified in section 2.2.7.2.1.

4.5 Live Server Manifest

The following is an example of a **LiveServerManifest** as specified in section 2.2.7.3.

```
<?xml version="1.0" encoding="utf-16"?>
<smil xmlns="http://www.w3.org/2001/SMIL20/Language">
   <head>
     <meta name="Meta Data" content="Common meta data" />
   </head>
   <body>
      <switch>
         <video src = "Stream" systemBitrate="1450000">
            <param name="trackID" value="2" valuetype="data" />
            <param name="FourCC" value="WVC1" valuetype="data" />
            <param name="MaxWidth" value="640" valuetype="data" />
   <param name="MaxHeight" value="480" valuetype="data" />
            <param name="CodecPrivateData"</pre>
      value="250000010FD37E27F1678A27F (no line break here)
             859E80490824C4ADF5DC00000010E5A67F840"
      valuetype="data" />
         </video>
         <video src = "Stream" systemBitrate="1050000">
            <param name="FourCC" value="WVC1" valuetype="data" />
      <param name="trackID" value="2" valuetype="data" />
            <param name="MaxWidth" value="640" valuetype="data" />
            <param name="MaxHeight" value="480" valuetype="data" />
            <param name="CodecPrivateData"</pre>
   value="250000010FD37E27F1678A27F" (no line break here)
                          859E80490824C4ADF5DC00000010E5A67F840"
  valuetype="data" />
         <audio src = "Stream" systemBitrate="94208">
            <param name="trackID" value="1" valuetype="data" />
      <param name="Subtype" value="WMAPRO" valuetype="data" />
            <param name="CodecPrivateData"</pre>
               value="6101020044AC0000853E00009 (no line break here)
                      D0B10000A00008800000F000000000"
      valuetype="data" />
   <param name="SamplingRate" value = "48000" valuetype="data" />
   <param name="BitsPerSample" value = "16" valuetype="data" />
   <param name="PacketSize" value = "1115" valuetype="data" />
            </audio>
```

```
</switch>
</body>
</smil>
```

4.6 Server Ingest Request

The following is an example of a **ServerIngestRequest** field as specified in section 2.2.8.

Note In this case, it is assumed that the original broadcast included the **EventID** parameter.

http://Server/mybroadcast.isml/Events(myEvent)/streams(720p)

5 Security

5.1 Security Considerations for Implementers

If the content that is transported by using this protocol has high commercial value, a Content Protection System can be used to prevent unauthorized use of the content. The **ProtectionElement** field can be used to carry metadata that is related to the use of a Content Protection System.

5.2 Index of Security Parameters

Security parameter	Section	
ProtectionElement	2.2.2.2	

6 Appendix A: Product Behavior

The information in this specification is applicable to the following Microsoft products or supplemental software. References to product versions include updates to those products.

- Windows Server 2008 operating system
- Windows Server 2008 R2 operating system
- Windows Server 2012 operating system
- Windows Server 2012 R2 operating system
- Windows Server 2016 operating system
- Windows Server operating system

Exceptions, if any, are noted in this section. If an update version, service pack or Knowledge Base (KB) number appears with a product name, the behavior changed in that update. The new behavior also applies to subsequent updates unless otherwise specified. If a product edition appears with the product version, behavior is different in that product edition.

Unless otherwise specified, any statement of optional behavior in this specification that is prescribed using the terms "SHOULD" or "SHOULD NOT" implies product behavior in accordance with the SHOULD or SHOULD NOT prescription. Unless otherwise specified, the term "MAY" implies that the product does not follow the prescription.

<1 > Section 1.5: The Smooth Streaming Protocol is supported in the following IIS Media Services Windows implementations.

IIS Media Services Version	Applicable Windows Server Releases
IIS Media Services 3.0	Windows Server 2008, Windows Server 2008 R2
IIS Media Services 4.0	Windows Server 2008, Windows Server 2008 R2
IIS Media Services 4.1	Windows Server 2008, Windows Server 2008 R2, Windows Server 2012

Section 3.1.3: The Windows implementation, "IIS Media Services 3.0", uses "Content-Type" as the default value of this field to maximize compatibility with existing web browser-based HTTP APIs.

<3> Section 3.2.3: The Windows implementation, "IIS Media Services 3.0", uses "Content-Type" as the default value of this field to maximize compatibility with existing web browser-based HTTP APIs.

7 Change Tracking

This section identifies changes that were made to this document since the last release. Changes are classified as Major, Minor, or None.

The revision class **Major** means that the technical content in the document was significantly revised. Major changes affect protocol interoperability or implementation. Examples of major changes are:

- A document revision that incorporates changes to interoperability requirements.
- A document revision that captures changes to protocol functionality.

The revision class **Minor** means that the meaning of the technical content was clarified. Minor changes do not affect protocol interoperability or implementation. Examples of minor changes are updates to clarify ambiguity at the sentence, paragraph, or table level.

The revision class **None** means that no new technical changes were introduced. Minor editorial and formatting changes may have been made, but the relevant technical content is identical to the last released version.

The changes made to this document are listed in the following table. For more information, please contact dochelp@microsoft.com.

Section	Description	Revision class
1.5 Prerequisites/Preconditions	Added a product behavior note for the mapping of applicable Windows Server releases and IIS Media Services versions.	Major
2.2.2.5 TrackElement	8441 : Updated the CodecPrivateData field ABNF representation with the PPSField and updated that PPSField contains the Picture Parameter Set (PPS).	Major
2.2.4.7 TrunBox	8458 : Added definitions to the DataOffset and DataOffsetPresent fields.	Major
6 Appendix A: Product Behavior	Removed Windows Server 2016 and Windows Server from the applicability list.	Major

8 Index

A

Abstract data model 53 client 42 server 51 Applicability 10

C

Capability negotiation 11 Change tracking 61 Client abstract data model 42 event processing Fragment Request 50 Fragment Response 50 Manifest Request 48 Manifest Response 48 overview 47 Fragment Description data element 45 higher-layer triggered events 46 Close Presentation event 47 Get Fragment event 46 Open Presentation event 46 overview 46 initialization 46 local events 51 other local events 51 overview 42 Presentation Description data element 42 sequencing rules Fragment Request 50 Fragment Response 50 Manifest Request 48 Manifest Response 48 overview 47 timer events 51 timers 45

D

Data model - abstract client 42 server 51

Ε

Event processing
client
Fragment Request 50
Fragment Response 50
Manifest Request 48
Manifest Response 48
overview 47
server 52
Examples
Fragment Request 56
Live Ingest Request 57
Live Server Manifest 57
Manifest Response 56
overview 56

F

Fields - vendor-extensible 11
Fragment Description data element 45
Fragment Not Yet Available message 36
Fragment Request message 26
Fragment Response common fields 34
Fragment Response message 27
FragmentRequest message 26
FragmentResponse message 27

G

Glossary 6

Н

Higher-layer triggered events client 46 Close Presentation event 47 Get Fragment event 46 Open Presentation event 46 overview 46 server 52 start stream 54 stop stream 55

Ι

Implementer - security considerations 59
Index of security parameters 59
Informative references 8
Initialization 54
client 46
server 52
Introduction 6

L

Live Ingest message 36 LiveIngest 36 Local events client 51 server 53

М

Manifest Request message 14
Manifest Response message 15
ManifestRequest message 14
ManifestResponse message 15
MdatBox 33
Messages
Fragment Not Yet Available 36
Fragment Request 26
Fragment Response 27
Fragment Response common fields 34
FragmentRequest 26
FragmentResponse 27
Live Ingest 36
LiveIngest 36

Manifest Request 14 Manifest Response 15 ManifestRequest 14 ManifestResponse 15 MdatBox 33 MfhdBox 28 MoofBox 27 ProtectionElement 17 ServerIngest 41 Server-to-Server Ingest 41 SmoothStreamingMedia 15 Sparse Stream Pointer 35 SparseStreamPointer 35 StreamElement 17 StreamFragmentElement 24 syntax 12 TfhdBox 31 TfrfBox 29 TfxdBox 29 TrackElement 20 TrafBox 28 transport 12 TrunBox 32 UrlPattern 20 MfhdBox 28 MoofBox 27 Ν Normative references 7 Other local events

0

client 51 server 53 Overview (synopsis) 8

Parameters - security index 59 Preconditions 10 Prerequisites 10 Presentation Description data element 42 Processing events and sequencing rules 55 Product behavior 60 ProtectionElement 17

R

References 7 informative 8 normative 7 Relationship to other protocols 10

S

Security implementer considerations 59 parameter index 59 Sequencing rules client Fragment Request 50 Fragment Response 50

```
Manifest Request 48
    Manifest Response 48
    overview 47
  server 52
Server
  abstract data model 51
  event processing 52
  higher-layer triggered events 52
  initialization 52
  local events 53
  other local events 53
  overview 51
  sequencing rules 52
  timer events 53
  timers 52
ServerIngest 41
Server-to-Server Ingest message 41
SmoothStreamingMedia 15
Sparse Stream Pointer message 35
SparseStreamPointer message 35
Standards assignments 11
StreamElement 17
StreamFragmentElement 24
StreamManifestBox 37
Syntax 12
Т
TfhdBox 31
TfrfBox 29
TfxdBox 29
Timer events
  client 51
  server 53
Timers
 client 45
 server 52
TrackElement 20
Tracking changes 61
TrafBox 28
Transport 12
Triggered events
  client
    Close Presentation event 47
    Get Fragment event 46
    Open Presentation event 46
    overview 46
  server 52
Triggered events - higher-layer
  client 46
  server 52
TrunBox 32
U
UrlPattern 20
Vendor-extensible fields 11
```

Versioning 11