# [MS-NLMP]: NT LAN Manager (NTLM) Authentication Protocol

## **Intellectual Property Rights Notice for Open Specifications Documentation**

- **Technical Documentation.** Microsoft publishes Open Specifications documentation for protocols, file formats, languages, standards as well as overviews of the interaction among each of these technologies.
- **Copyrights.** This documentation is covered by Microsoft copyrights. Regardless of any other terms that are contained in the terms of use for the Microsoft website that hosts this documentation, you may make copies of it in order to develop implementations of the technologies described in the Open Specifications and may distribute portions of it in your implementations using these technologies or your documentation as necessary to properly document the implementation. You may also distribute in your implementation, with or without modification, any schema, IDL's, or code samples that are included in the documentation. This permission also applies to any documents that are referenced in the Open Specifications.
- No Trade Secrets. Microsoft does not claim any trade secret rights in this documentation.
- Patents. Microsoft has patents that may cover your implementations of the technologies described in the Open Specifications. Neither this notice nor Microsoft's delivery of the documentation grants any licenses under those or any other Microsoft patents. However, a given Open Specification may be covered by Microsoft Open Specification Promise or the Community Promise. If you would prefer a written license, or if the technologies described in the Open Specifications are not covered by the Open Specifications Promise or Community Promise, as applicable, patent licenses are available by contacting ipla@microsoft.com.
- Trademarks. The names of companies and products contained in this documentation may be covered by trademarks or similar intellectual property rights. This notice does not grant any licenses under those rights. For a list of Microsoft trademarks, visit www.microsoft.com/trademarks.
- **Fictitious Names.** The example companies, organizations, products, domain names, email addresses, logos, people, places, and events depicted in this documentation are fictitious. No association with any real company, organization, product, domain name, email address, logo, person, place, or event is intended or should be inferred.

**Reservation of Rights.** All other rights are reserved, and this notice does not grant any rights other than specifically described above, whether by implication, estoppel, or otherwise.

**Tools.** The Open Specifications do not require the use of Microsoft programming tools or programming environments in order for you to develop an implementation. If you have access to Microsoft programming tools and environments you are free to take advantage of them. Certain Open Specifications are intended for use in conjunction with publicly available standard specifications and network programming art, and assumes that the reader either is familiar with the aforementioned material or has immediate access to it.

# **Revision Summary**

Date	Revision History	Revision Class	Comments
02/22/2007	0.01		MCPP Milestone 3 Initial Availability
06/01/2007	1.0	Major	Updated and revised the technical content.
07/03/2007	1.0.1	Editorial	Revised and edited the technical content.
07/20/2007	2.0	Major	Updated and revised the technical content.
08/10/2007	3.0	Major	Updated and revised the technical content.
09/28/2007	4.0	Major	Updated and revised the technical content.
10/23/2007	5.0	Major	Updated and revised the technical content.
11/30/2007	6.0	Major	Updated and revised the technical content.
01/25/2008	6.0.1	Editorial	Revised and edited the technical content.
03/14/2008	6.0.2	Editorial	Revised and edited the technical content.
05/16/2008	6.0.3	Editorial	Revised and edited the technical content.
06/20/2008	7.0	Major	Updated and revised the technical content.
07/25/2008	8.0	Major	Updated and revised the technical content.
08/29/2008	9.0	Major	Updated and revised the technical content.
10/24/2008	9.0.1	Editorial	Revised and edited the technical content.
12/05/2008	10.0	Major	Updated and revised the technical content.
01/16/2009	11.0	Major	Updated and revised the technical content.
02/27/2009	12.0	Major	Updated and revised the technical content.
04/10/2009	12.1	Minor	Updated the technical content.
05/22/2009	13.0	Major	Updated and revised the technical content.
07/02/2009	13.1	Minor	Updated the technical content.
08/14/2009	13.2	Minor	Updated the technical content.
09/25/2009	14.0	Major	Updated and revised the technical content.
11/06/2009	15.0	Major	Updated and revised the technical content.
12/18/2009	15.1	Minor	Updated the technical content.
01/29/2010	15.2	Minor	Updated the technical content.

Date	Revision History	Revision Class	Comments
03/12/2010	16.0	Major	Updated and revised the technical content.
04/23/2010	16.1	Minor	Updated the technical content.
06/04/2010	16.2	Minor	Updated the technical content.
07/16/2010	16.2	No change	No changes to the meaning, language, or formatting of the technical content.
08/27/2010	16.2	No change	No changes to the meaning, language, or formatting of the technical content.
10/08/2010	16.2	No change	No changes to the meaning, language, or formatting of the technical content.
11/19/2010	17.0	Major	Significantly changed the technical content.
01/07/2011	17.1	Minor	Clarified the meaning of the technical content.
02/11/2011	17.2	Minor	Clarified the meaning of the technical content.
03/25/2011	17.3	Minor	Clarified the meaning of the technical content.
05/06/2011	17.3	No change	No changes to the meaning, language, or formatting of the technical content.
06/17/2011	17.4	Minor	Clarified the meaning of the technical content.
09/23/2011	18.0	Major	Significantly changed the technical content.
12/16/2011	19.0	Major	Significantly changed the technical content.
03/30/2012	20.0	Major	Significantly changed the technical content.
07/12/2012	21.0	Major	Significantly changed the technical content.
10/25/2012	22.0	Major	Significantly changed the technical content.
01/31/2013	23.0	Major	Significantly changed the technical content.
08/08/2013	24.0	Major	Significantly changed the technical content.
11/14/2013	25.0	Major	Significantly changed the technical content.

# **Contents**

1.1 Glossary	1	Introduction	
1.2.1 Normative References       9         1.2.2 Informative References       11         1.3 Overview       11         1.3.1 NTLM Authentication Call Flow       1         1.3.1.1 NTLM Connection-Oriented Call Flow       1         1.3.1.2 NTLM Connection-Oriented Call Flow       1         1.4 Relationship to Other Protocols       1         1.5 Prerequisites/Preconditions       1         1.6 Applicability Statement       1         1.7 Versioning and Capability Negotiation       1         1.8 Vendor-Extensible Fields       1         1.9 Standards Assignments       1         2 Messages       1         2.1 Transport       1         2.2 Message Syntax       1         2.2 Message Syntax       1         2.2.1 NEGOTIATE MESSAGE       1         2.2.1.2 CHALLENGE MESSAGE       1         2.2.1.3 AUTHENTICATE MESSAGE       1         2.2.1.2 VA PAIR       2         2.2.2.1 NV PAIR       2         2.2.2.2 Single Host Data       2         2.2.2.3 LM RESPONSE       3         2.2.2.4 LMV2 RESPONSE       3         2.2.2.5 NEGOTIATE       3         2.2.2.7 NTLM V1 Response: NTLM_RESPONSE       3         2.2.		1.1 Glossary	
1.2.2 Informative References       11         1.3 Overview       11         1.3.1 NTLM Authentication Call Flow       1         1.3.1.2 NTLM Connectionless (Datagram-Oriented) Call Flow       1         1.4 Relationship to Other Protocols       1         1.5 Prerequisites/Preconditions       1         1.6 Applicability Statement       1         1.7 Versioning and Capability Negotiation       1         1.8 Vendor-Extensible Fields       1         1.9 Standards Assignments       1         2 Messages       1         2.1 Transport       1         2.2 Message Syntax       1         2.1 NTLM Messages       1         1 2.2.1.2 CHALLENGE MESSAGE       1         2.2.1.3 AUTHENTICATE MESSAGE       1         2.2.1.4 STructures       2         2.2.2. NTLM Structures       2         2.2.2.1 AV PAIR       2         2.2.2.2 Single_Host_Data       2         2.2.2.2 NTLM Structures       2         2.2.2.1 MYLE RESPONSE       3         2.2.2.2 NTLM VIRESPONSE       3         2.2.2.2 NTLM STRUCTURE       2         2.2.2.1 NYLM V2 RESPONSE       3         2.2.2.2.1 NYLM V2 RESPONSE       3         2.2.2.2.1 N		1.2 References	9
1.3.1 NTLM Authentication Call Flow		1.2.1 Normative References	9
1.3.1 NTLM Authentication Call Flow		1.2.2 Informative References	10
1.3.1 NTLM Authentication Call Flow			
1.3.1.1 NTLM Connection-Oriented Call Flow       1.         1.3.1.2 NTLM Connectionless (Datagram-Oriented) Call Flow       1.         1.4 Relationship to Other Protocols       1.         1.5 Prerequisites/Preconditions       1.         1.6 Applicability Statement       1.         1.7 Versioning and Capability Negotiation       1.         1.8 Vendor-Extensible Fields       1.         1.9 Standards Assignments       1.         2 Messages       1.         2.1 Transport       1.         2.2 Message Syntax       1.         2.1 NLM Messages       1.         2.2.1 NLM Messages       1.         2.2.1.1 NEGOTIATE MESSAGE       1.         2.2.1.2 CHALLENGE MESSAGE       1.         2.2.1.3 AUTHENTICATE MESSAGE       1.         2.2.2.1 AV PAIR       2.         2.2.2.2 Single Host Data       2.         2.2.2.3 LM RESPONSE       3.         2.2.2.4 LMV2 RESPONSE       3.         2.2.2.5 NEGOTIATE       3.         2.2.2.6 NTLM V1 Response: NTLM_RESPONSE       3.         2.2.2.9 NTLMSSP_MESSAGE_SIGNATURE       3.         2.2.2.9.1 NTLMSSP_MESSAGE_SIGNATURE       3.         2.2.2.9.2 NTLMSSP_MESSAGE_SIGNATURE       3.         2.2.2.9.1 VER		1.3.1 NTLM Authentication Call Flow	11
1.3.1.2 NTLM Connectionless (Datagram-Oriented) Call Flow       1.         1.4 Relationship to Other Protocols       1.         1.5 Prerequisites/Preconditions       1-         1.6 Applicability Statement       1-         1.7 Versioning and Capability Negotiation       1-         1.8 Vendor-Extensible Fields       1-         1.9 Standards Assignments       1-         2 Messages       1-         2.1 Transport       1-         2.2 Message Syntax       1-         2.1 NTLM Messages       1-         2.2.1 NTLM Structures       1-         2.2.1.1 NEGOTIATE MESSAGE       1-         2.2.1.2 CHALLENGE MESSAGE       1-         2.2.2.1 NTLM Structures       2-         2.2.2.2 NTLM Structures       2-         2.2.2.1 AV_PAIR       2-         2.2.2.2 Single Host Data       2-         2.2.2.3 LM_RESPONSE       3-         2.2.2.4 LMV2_RESPONSE       3-         2.2.2.5 NEGOTIATE       3-         2.2.2.6 NTLM V2 NTLMV2_CILENT_CHALLENGE       3-         2.2.2.9 NTLMSSP_MESSAGE_SIGNATURE       3-         2.2.2.9 NTLMSSP_MESSAGE_SIGNATURE       3-         2.2.2.9 NTLMSSP_MESSAGE_SIGNATURE       3-         2.2.2.9 NTLMSSP_MESSAGE_SIGNATURE <td></td> <td></td> <td></td>			
1.4       Relationship to Other Protocols       1         1.5       Prerequisites/Preconditions       1.         1.6       Applicability Statement       1.         1.7       Versioning and Capability Negotiation       1.         1.8       Vendor-Extensible Fields       1.         1.9       Standards Assignments       1.         2       Messages       1.         2.1       Transport       1.         2.2       Messages Syntax       1.         2.1       NTLM Messages       1.         2.2.1       NTLM Messages       1.         2.2.1       NTLM Messages       1.         2.2.1       1.       NTLM Sesages       1.         2.2.1       1.       NTLM Sessage       1.         2.2.1       1.       NTLM Sessage       2.         2.2.2       NTLM Structures       2.         2.2.2.1       NTLM Sesponse       1.         2.2.2.			
1.5       Prerequisites/Preconditions       1-         1.6       Applicability Statement       1-         1.7       Versioning and Capability Negotiation       1-         1.8       Vendor-Extensible Fields       1-         1.9       Standards Assignments       1-         2       Messages       1-         2.1       Transport       1-         2.2       Message Syntax       1-         2.1       NTLM Messages       1-         2.2.1       NTLM Messages       1-         2.2.1       NTLM MESSAGE       1-         2.2.1.2       CHALLENGE MESSAGE       1-         2.2.1.3       AUTHENTICATE MESSAGE       2-         2.2.2       NTLM Structures       2-         2.2.2.1       AV_PAIR       2-         2.2.2.1       AV_PAIR       2-         2.2.2.2       Single Host Data       2-         2.2.2.1       LW2 RESPONSE       3-         2.2.2.2       Interpretable Message       3-         2.2.2.2       Interpretable Message       3-         2.2.2.5       NEGOTIATE       3-         2.2.2.5       NEGOTIATE       3-         2.2.2.6       NTLM v2 R			
1.6 Applicability Statement.       1.         1.7 Versioning and Capability Negotiation       1-         1.8 Vendor-Extensible Fields       1-         1.9 Standards Assignments       1-         2 Messages       1-         2.1 Transport       1-         2.2 Message Syntax       1-         2.1.1 NTLM Messages       1-         2.2.1.2 NTLM Messages       1-         2.2.1.3 LOURDITE MESSAGE       1-         2.2.1.4 CHALLENGE MESSAGE       1-         2.2.2.1 AV PAIR       2-         2.2.2.2 Single Host Data       2-         2.2.2.3 LM_RESPONSE       3-         2.2.2.4 LMv2 RESPONSE       3-         2.2.2.5 NEGOTIATE       3-         2.2.2.6 NTLM v1 Response: NTLM_RESPONSE       3-         2.2.2.7 NTLM v2: NTLMv2 CLIENT CHALLENGE       3-         2.2.2.9 NTLMSSP_MESSAGE_SIGNATURE       3-         2.2.2.9 NTLMSSP_MESSAGE_SIGNATURE       3-         2.2.2.9 NTLMSSP_MESSAGE_SIGNATURE       3-         3.1.1 Abstract Data Model       4-         3.1.2 Timers       4-         3.1.1 Abstract Data Model       4-         3.1.2 Timers       4-         3.1.5 Message Processing Events and Sequencing Rules       4-			
1.7 Versioning and Capability Negotiation.       1.         1.8 Vendor-Extensible Fields.       1.         1.9 Standards Assignments.       1.         2 Messages.       1.         2.1 Transport.       1.         2.2 Message Syntax       1.         2.2.1 NTLM Messages.       1.         2.2.1.1 NEGOTIATE_MESSAGE       1.         2.2.1.2 CHALLENGE_MESSAGE.       1.         2.2.1.3 AUTHENTICATE_MESSAGE.       2.         2.2.2 NTLM Structures       2.         2.2.2.2 Single_Host_Data       2.         2.2.2.2 Single_Host_Data       2.         2.2.2.2 LMV_PAIR.       2.         2.2.2.3 LM_RESPONSE       3.         2.2.2.4 LMv2_RESPONSE       3.         2.2.2.5 NEGOTIATE       3.         2.2.2.6 NTLM V1 Response: NTLM_RESPONSE       3.         2.2.2.7 NTLM v2: NTLMV2_CLIENT_CHALLENGE       3.         2.2.2.8 NTLMSP_MESSAGE_SIGNATURE       3.         2.2.2.9 NTLMSSP_MESSAGE_SIGNATURE       3.         2.2.2.9.1 NTLMSSP_MESSAGE_SIGNATURE       3.         2.2.2.9.2 NTLMSSP_MESSAGE_SIGNATURE       3.         2.2.2.9.2 NTLMSSP_MESSAGE_SIGNATURE       3.         3.1.1 Abstract Data Model       4.         3.1.2 Timers       4. <td></td> <td></td> <td></td>			
1.8 Vendor-Extensible Fields       1-         1.9 Standards Assignments       1-         2 Messages       1-         2.1 Transport       1-         2.2 Message Syntax       1-         2.1 NTLM Messages       1-         2.2.1.1 NEGOTIATE MESSAGE       1-         2.2.1.2 CHALLENGE MESSAGE       1-         2.2.1.3 AUTHENTICATE MESSAGE       2-         2.2.2.1 AV_PAIR       2-         2.2.2.2 Single Host Data       2-         2.2.2.3 LM RESPONSE       3-         2.2.2.4 LMV2_RESPONSE       3-         2.2.2.5 NEGOTIATE       3-         2.2.2.6 NTLM v1 Response: NTLM_RESPONSE       3-         2.2.2.7 NTLM v2: NTLMV2_CLIENT_CHALLENGE       3-         2.2.2.8 NTLMV2 V2 Response: NTLMV2_RESPONSE       3-         2.2.2.9 NTLMSSP_MESSAGE_SIGNATURE       3-         2.2.2.9.1 NTLMSSP_MESSAGE_SIGNATURE       3-         2.2.2.9.2 NTLMSSP_MESSAGE_SIGNATURE for Extended Session Security       3-         3.1.1 Abstract Data Model       4-         3.1.1.1 Variables Exposed to the Application       4-         3.1.2 Timers       4-         3.1.3 Initialization       4-         3.1.5 Message Processing Events and Sequencing Rules       4-         <			
1.9 Standards Assignments       1.9         2 Messages       1.1         2.1 Transport       1.1         2.2 Message Syntax       1.1         2.2.1 NTLM Messages       1.1         2.2.1.1 NEGOTIATE MESSAGE       1.1         2.2.1.2 CHALLENGE MESSAGE       1.5         2.2.1.3 AUTHENTICATE MESSAGE       2.1         2.2.2 NTLM Structures       2.2         2.2.2.2 Single Host Data       2.2         2.2.2.2 Single Host Data       2.2         2.2.2.2 LM_RESPONSE       3         2.2.2.4 LMV2 RESPONSE       3         2.2.2.5 NEGOTIATE       3         2.2.2.6 NTLM v1 Response: NTLM_RESPONSE       3         2.2.2.7 NTLM v2: NTLMV2 CLIENT CHALLENGE       3         2.2.2.9 NTLMSSP_MESSAGE_SIGNATURE       3         2.2.2.9.1 NTLMSSP_MESSAGE_SIGNATURE       3         2.2.2.9.2 NTLMSSP_MESSAGE_SIGNATURE       3         2.2.2.9.1 VERSION       3         3 Protocol Details       4         3.1.1 Abstract Data Model       4         3.1.1.2 Variables Internal to the Protocol       4         3.1.2 Timers       4         3.1.3 Initialization       4         3.1.5 Message Processing Events and Sequencing Rules       4			
2 Messages       11         2.1 Transport       11         2.2 Message Syntax       11         2.2.1 NTLM Messages       16         2.2.1.1 NEGOTIATE MESSAGE       11         2.2.1.2 CHALLENGE_MESSAGE       19         2.2.1.3 AUTHENTICATE_MESSAGE       22         2.2.2.1 NTLM Structures       22         2.2.2.1 AV_PAIR       22         2.2.2.2 Single_Host_Data       22         2.2.2.3 LM_RESPONSE       3         2.2.2.4 LMv2_RESPONSE       3         2.2.2.5 NEGOTIATE       3         2.2.2.6 NTLM v1 Response: NTLM_RESPONSE       3         2.2.2.7 NTLM v2: NTLMv2_CLIENT_CHALLENGE       3         2.2.2.8 NTLM2 V2 Response: NTLMV2_RESPONSE       3         2.2.2.9 NTLMSSP_MESSAGE_SIGNATURE       3         2.2.2.9.1 NTLMSSP_MESSAGE_SIGNATURE       3         2.2.2.9.2 NTLMSSP_MESSAGE_SIGNATURE for Extended Session Security       3         2.2.2.9.1 VERSION       3         3.1 Client Details       4         3.1.1 Abstract Data Model       4         3.1.1.2 Variables Internal to the Protocol       4         3.1.2 Timers       4         3.1.3 Initialization       4         3.1.5 Message Processing Events and Sequencing Rules			
2.1 Transport.       1         2.2 Message Syntax       1         2.2.1 NTLM Messages.       1         2.2.1.1 NEGOTIATE_MESSAGE       1         2.2.1.2 CHALLENGE_MESSAGE       1         2.2.1.3 AUTHENTICATE_MESSAGE       2         2.2.2. NTLM Structures       2         2.2.2.1 AV_PAIR.       2         2.2.2.2 Single_Host_Data       2         2.2.2.3 LM_RESPONSE       3         2.2.2.4 LMv2_RESPONSE       3         2.2.2.5 NEGOTIATE       3         2.2.2.6 NTLM v1 Response: NTLM_RESPONSE       3         2.2.2.7 NTLM v2: NTLMv2_CLIENT_CHALLENGE       3         2.2.2.8 NTLM2 V2 Response: NTLMv2_RESPONSE       3         2.2.2.9 NTLMSSP_MESSAGE_SIGNATURE       3         2.2.2.9.1 NTLMSSP_MESSAGE_SIGNATURE       3         2.2.2.9.2 NTLMSSP_MESSAGE_SIGNATURE for Extended Session Security       3         2.2.2.9.1 VERSION       3         3.1 Client Details       4         3.1.1 Variables Internal to the Protocol       4         3.1.1.2 Variables Exposed to the Application       4         3.1.3 Initialization       4         3.1.4 Higher-Layer Triggered Events       4         3.1.5 Message Processing Events and Sequencing Rules       4      <		-	
2.2 Message Syntax       1         2.2.1 NTLM Messages       1         2.2.1.1 NEGOTIATE_MESSAGE       1         2.2.1.2 CHALLENGE_MESSAGE       1         2.2.1.3 AUTHENTICATE_MESSAGE       2         2.2.2.0 NTLM Structures       2         2.2.2.1 AV_PAIR       2         2.2.2.2 Single_Host_Data       2         2.2.2.3 LM_RESPONSE       3         2.2.2.4 LMV2_RESPONSE       3         2.2.2.5 NEGOTIATE       3         2.2.2.6 NTLM v1 response: NTLM_RESPONSE       3         2.2.2.7 NTLM v2: NTLMv2_CLIENT_CHALLENGE       3         2.2.2.8 NTLM2 V2 response: NTLMV2_RESPONSE       3         2.2.2.9 NTLMSSP_MESSAGE_SIGNATURE       3         2.2.2.9.1 NTLMSSP_MESSAGE_SIGNATURE       3         2.2.2.9.2 NTLMSSP_MESSAGE_SIGNATURE for Extended Session Security       3         2.2.2.9.2 NTLMSSP_MESSAGE_SIGNATURE for Extended Session Security       3         3.1.1 Abstract Data Model       4         3.1.1.1 Variables Internal to the Protocol       4         3.1.1.2 Variables Exposed to the Application       4         3.1.3 Initialization       4         3.1.5 Message Processing Events and Sequencing Rules       4         3.1.5.1 Client Initiates the NEGOTIATE_MESSAGE       4	2	Messages	15
2.2.1. NTLM Messages.       10         2.2.1.1 NEGOTIATE_MESSAGE       11         2.2.1.2 CHALLENGE_MESSAGE       12         2.2.1.3 AUTHENTICATE_MESSAGE       22         2.2.2. NTLM Structures       24         2.2.2.1 AV_PAIR       26         2.2.2.2 Single_Host_Data       29         2.2.2.3 LM_RESPONSE       33         2.2.2.4 LMv2_RESPONSE       33         2.2.2.5 NEGOTIATE       33         2.2.2.6 NTLM v1 Response: NTLM_RESPONSE       33         2.2.2.7 NTLM v2: NTLMv2_CLIENT_CHALLENGE       33         2.2.2.8 NTLM2 V2 Response: NTLMy2_RESPONSE       36         2.2.2.9 NTLMSSP_MESSAGE_SIGNATURE       33         2.2.2.9.1 NTLMSSP_MESSAGE_SIGNATURE       33         2.2.2.9.2 NTLMSSP_MESSAGE_SIGNATURE for Extended Session Security       33         2.2.2.10 VERSION       33         3 Protocol Details       40         3.1.1 Abstract Data Model       44         3.1.2 Timers       44         3.1.3 Initialization       44         3.1.4 Higher-Layer Triggered Events       43         3.1.5 Message Processing Events and Sequencing Rules       44         3.1.5.1.1 Client Initiates the NEGOTIATE_MESSAGE from the Server       44         3.1.5.1.2 Client Receives a CH		2.1 Transport	15
2.2.1. NTLM Messages.       10         2.2.1.1 NEGOTIATE_MESSAGE       11         2.2.1.2 CHALLENGE_MESSAGE       12         2.2.1.3 AUTHENTICATE_MESSAGE       22         2.2.2. NTLM Structures       24         2.2.2.1 AV_PAIR       26         2.2.2.2 Single_Host_Data       29         2.2.2.3 LM_RESPONSE       33         2.2.2.4 LMv2_RESPONSE       33         2.2.2.5 NEGOTIATE       33         2.2.2.6 NTLM v1 Response: NTLM_RESPONSE       33         2.2.2.7 NTLM v2: NTLMv2_CLIENT_CHALLENGE       33         2.2.2.8 NTLM2 V2 Response: NTLMy2_RESPONSE       36         2.2.2.9 NTLMSSP_MESSAGE_SIGNATURE       33         2.2.2.9.1 NTLMSSP_MESSAGE_SIGNATURE       33         2.2.2.9.2 NTLMSSP_MESSAGE_SIGNATURE for Extended Session Security       33         2.2.2.10 VERSION       33         3 Protocol Details       40         3.1.1 Abstract Data Model       44         3.1.2 Timers       44         3.1.3 Initialization       44         3.1.4 Higher-Layer Triggered Events       43         3.1.5 Message Processing Events and Sequencing Rules       44         3.1.5.1.1 Client Initiates the NEGOTIATE_MESSAGE from the Server       44         3.1.5.1.2 Client Receives a CH		2.2 Message Syntax	15
2.2.1.2 CHALLENGE_MESSAGE       19         2.2.1.3 AUTHENTICATE_MESSAGE       22         2.2.2.1 NTLM Structures       21         2.2.2.2.3 LM_RESPONSE       26         2.2.2.3 LM_RESPONSE       3         2.2.2.4 LMV2_RESPONSE       3         2.2.2.5 NEGOTIATE       3         2.2.2.6 NTLM v1 Response: NTLM_RESPONSE       3         2.2.2.7 NTLM v2: NTLMv2_CLIENT_CHALLENGE       3         2.2.2.8 NTLM2 V2 Response: NTLMV2_RESPONSE       3         2.2.2.9 NTLMSSP_MESSAGE_SIGNATURE       3         2.2.2.9.1 NTLMSSP_MESSAGE_SIGNATURE       3         2.2.2.9.2 NTLMSSP_MESSAGE_SIGNATURE for Extended Session Security       3         2.2.2.9.1 VERSION       3         3 Protocol Details       4         3.1.1 Variables Internal to the Protocol       4         3.1.2 Timers       4         3.1.3 Initialization       4         3.1.4 Higher-Layer Triggered Events       4         3.1.5 Message Processing Events and Sequencing Rules       4         3.1.5.1.1 Client Initiates the NEGOTIATE_MESSAGE       4         3.1.5.1.2 Client Receives a CHALLENGE_MESSAGE from the Server       4			
2.2.1.3 AUTHENTICATE_MESSAGE       2:         2.2.2 NTLM Structures       2:         2.2.2.1 AV_PAIR       2:         2.2.2.2 Single_Host_Data       2:         2.2.2.3 LM_RESPONSE       3:         2.2.2.4 LMv2_RESPONSE       3:         2.2.2.5 NEGOTIATE       3:         2.2.2.6 NTLM v1 Response: NTLM_RESPONSE       3:         2.2.2.7 NTLM v2: NTLMV2_CLIENT_CHALLENGE       3:         2.2.2.8 NTLM2 V2 Response: NTLMv2_RESPONSE       3:         2.2.2.9 NTLMSSP_MESSAGE_SIGNATURE       3:         2.2.2.9.1 NTLMSSP_MESSAGE_SIGNATURE       3:         2.2.2.9.2 NTLMSSP_MESSAGE_SIGNATURE for Extended Session Security       3:         2.2.2.10 VERSION       3:         3 Protocol Details       40         3.1.1 Abstract Data Model       44         3.1.1.2 Variables Exposed to the Application       44         3.1.2 Timers       43         3.1.3 Initialization       44         3.1.4 Higher-Layer Triggered Events       4         3.1.5 Message Processing Events and Sequencing Rules       4         3.1.5.1.1 Client Initiates the NEGOTIATE_MESSAGE from the Server       4		2.2.1.1 NEGOTIATE MESSAGE	16
2.2.2.1 NTLM Structures       26         2.2.2.1 AV_PAIR       26         2.2.2.2 Single_Host_Data       29         2.2.2.3 LM_RESPONSE       33         2.2.2.4 LMv2_RESPONSE       33         2.2.2.5 NEGOTIATE       33         2.2.2.6 NTLM v1 Response: NTLM_RESPONSE       31         2.2.2.7 NTLM v2: NTLMv2_CLIENT_CHALLENGE       31         2.2.2.8 NTLM2 V2 Response: NTLMv2_RESPONSE       36         2.2.2.9 NTLMSSP_MESSAGE_SIGNATURE       36         2.2.2.9.1 NTLMSSP_MESSAGE_SIGNATURE       37         2.2.2.9.2 NTLMSSP_MESSAGE_SIGNATURE for Extended Session Security       36         3.1 Client Details       40         3.1.1 Abstract Data Model       44         3.1.1.1 Variables Internal to the Protocol       44         3.1.2 Timers       44         3.1.3 Initialization       44         3.1.4 Higher-Layer Triggered Events       44         3.1.5 Message Processing Events and Sequencing Rules       45         3.1.5.1.1 Client Initiates the NEGOTIATE_MESSAGE       44         3.1.5.1.2 Client Receives a CHALLENGE_MESSAGE from the Server       44		2.2.1.2 CHALLENGE_MESSAGE	19
2.2.2.1 AV_PAIR		2.2.1.3 AUTHENTICATE_MESSAGE	22
2.2.2.2.2 Single_Host_Data       29         2.2.2.3 LM_RESPONSE       31         2.2.2.4 LMv2_RESPONSE       32         2.2.2.5 NEGOTIATE       32         2.2.2.6 NTLM v1 Response: NTLM_RESPONSE       31         2.2.2.7 NTLM v2: NTLMv2_CLIENT_CHALLENGE       32         2.2.2.8 NTLM2 V2 Response: NTLMv2_RESPONSE       36         2.2.2.9 NTLMSSP_MESSAGE_SIGNATURE       33         2.2.2.9.1 NTLMSSP_MESSAGE_SIGNATURE       33         2.2.2.9.2 NTLMSSP_MESSAGE_SIGNATURE for Extended Session Security       32         2.2.2.9.1 VERSION       36         3 Protocol Details       40         3.1 Client Details       44         3.1.1 Abstract Data Model       44         3.1.1.2 Variables Internal to the Protocol       44         3.1.2 Timers       44         3.1.3 Initialization       44         3.1.4 Higher-Layer Triggered Events       45         3.1.5 Message Processing Events and Sequencing Rules       45         3.1.5.1.1 Client Initiates the NEGOTIATE_MESSAGE       45         3.1.5.1.2 Client Receives a CHALLENGE_MESSAGE from the Server       46		2.2.2 NTLM Structures	28
2.2.2.3 LM_RESPONSE       3:         2.2.2.4 LMv2_RESPONSE       3:         2.2.2.5 NEGOTIATE       3:         2.2.2.6 NTLM v1 Response: NTLM_RESPONSE       3:         2.2.2.7 NTLM v2: NTLMv2_CLIENT_CHALLENGE       3:         2.2.2.8 NTLM2 V2 Response: NTLMv2_RESPONSE       3:         2.2.2.9 NTLMSSP_MESSAGE_SIGNATURE       3:         2.2.2.9.1 NTLMSSP_MESSAGE_SIGNATURE for Extended Session Security       3:         2.2.2.9.2 NTLMSSP_MESSAGE_SIGNATURE for Extended Session Security       3:         2.2.2.9.1 VERSION       3:         3 Protocol Details       40         3.1.1 Abstract Data Model       40         3.1.1.2 Variables Internal to the Protocol       40         3.1.1.2 Timers       40         3.1.2 Timers       41         3.1.3 Initialization       42         3.1.4 Higher-Layer Triggered Events       43         3.1.5 Message Processing Events and Sequencing Rules       43         3.1.5.1 Connection-Oriented       43         3.1.5.1.2 Client Initiates the NEGOTIATE_MESSAGE from the Server       44          3.1.5.1.2 Client Receives a CHALLENGE_MESSAGE from the Server       44		2.2.2.1 AV_PAIR	28
2.2.2.4 LMv2_RESPONSE       3         2.2.2.5 NEGOTIATE       3         2.2.2.6 NTLM v1 Response: NTLM_RESPONSE       3         2.2.2.7 NTLM v2: NTLMv2_CLIENT_CHALLENGE       3         2.2.2.8 NTLM2 V2 Response: NTLMv2_RESPONSE       3         2.2.2.9 NTLMSSP_MESSAGE_SIGNATURE       3         2.2.2.9.1 NTLMSSP_MESSAGE_SIGNATURE for Extended Session Security       3         2.2.2.9.2 NTLMSSP_MESSAGE_SIGNATURE for Extended Session Security       3         2.2.2.10 VERSION       3          3 Protocol Details       40         3.1.1 Abstract Data Model       40         3.1.1.1 Variables Internal to the Protocol       40         3.1.1.2 Timers       42         3.1.3 Initialization       43         3.1.4 Higher-Layer Triggered Events       43         3.1.5 Message Processing Events and Sequencing Rules       44         3.1.5.1 Connection-Oriented       43         3.1.5.1.2 Client Initiates the NEGOTIATE_MESSAGE from the Server       44		2.2.2.2 Single_Host_Data	29
2.2.2.5 NEGOTIATE		2.2.2.3 LM_RESPONSE	31
2.2.2.6       NTLM v1 Response: NTLM_RESPONSE       3         2.2.2.7       NTLM v2: NTLMv2_CLIENT_CHALLENGE       3         2.2.2.8       NTLM2 V2 Response: NTLMv2_RESPONSE       3         2.2.2.9       NTLMSSP_MESSAGE_SIGNATURE       3         2.2.2.9.1       NTLMSSP_MESSAGE_SIGNATURE for Extended Session Security       3         2.2.2.9.2       NTLMSSP_MESSAGE_SIGNATURE for Extended Session Security       3         2.2.2.10       VERSION       3              3.1       Client Details       40         3.1.1       Abstract Data Model       40         3.1.1       Variables Internal to the Protocol       41         3.1.1.2       Variables Exposed to the Application       41         3.1.2       Timers       42         3.1.3       Initialization       42         3.1.4       Higher-Layer Triggered Events       42         3.1.5       Message Processing Events and Sequencing Rules       43         3.1.5.1       Connection-Oriented       43         3.1.5.1.2       Client Initiates the NEGOTIATE_MESSAGE from the Server       44		2.2.2.4 LMv2_RESPONSE	31
2.2.2.7 NTLM v2: NTLMv2_CLIENT_CHALLENGE       33         2.2.2.8 NTLM2 V2 Response: NTLMv2_RESPONSE       36         2.2.2.9 NTLMSSP_MESSAGE_SIGNATURE       37         2.2.2.9.1 NTLMSSP_MESSAGE_SIGNATURE       37         2.2.2.9.2 NTLMSSP_MESSAGE_SIGNATURE for Extended Session Security       37         2.2.2.10 VERSION       36         3 Protocol Details       40         3.1.1 Abstract Data Model       40         3.1.1.1 Variables Internal to the Protocol       40         3.1.1.2 Variables Exposed to the Application       41         3.1.2 Timers       42         3.1.3 Initialization       43         3.1.4 Higher-Layer Triggered Events       44         3.1.5 Message Processing Events and Sequencing Rules       44         3.1.5.1 Connection-Oriented       43         3.1.5.1.1 Client Initiates the NEGOTIATE_MESSAGE       43         3.1.5.1.2 Client Receives a CHALLENGE_MESSAGE from the Server       44		2.2.2.5 NEGOTIATE	32
2.2.2.7 NTLM v2: NTLMv2_CLIENT_CHALLENGE       33         2.2.2.8 NTLM2 V2 Response: NTLMv2_RESPONSE       36         2.2.2.9 NTLMSSP_MESSAGE_SIGNATURE       37         2.2.2.9.1 NTLMSSP_MESSAGE_SIGNATURE       37         2.2.2.9.2 NTLMSSP_MESSAGE_SIGNATURE for Extended Session Security       37         2.2.2.10 VERSION       36         3 Protocol Details       40         3.1.1 Abstract Data Model       40         3.1.1.1 Variables Internal to the Protocol       40         3.1.1.2 Variables Exposed to the Application       41         3.1.2 Timers       42         3.1.3 Initialization       43         3.1.4 Higher-Layer Triggered Events       44         3.1.5 Message Processing Events and Sequencing Rules       44         3.1.5.1 Connection-Oriented       43         3.1.5.1.1 Client Initiates the NEGOTIATE_MESSAGE       43         3.1.5.1.2 Client Receives a CHALLENGE_MESSAGE from the Server       44		2.2.2.6 NTLM v1 Response: NTLM_RESPONSE	35
2.2.2.8 NTLM2 V2 Response: NTLMv2_RESPONSE       36         2.2.2.9 NTLMSSP_MESSAGE_SIGNATURE       37         2.2.2.9.1 NTLMSSP_MESSAGE_SIGNATURE       37         2.2.2.9.2 NTLMSSP_MESSAGE_SIGNATURE for Extended Session Security       37         2.2.2.10 VERSION       38         3.1 Client Details       40         3.1.1 Abstract Data Model       40         3.1.1.1 Variables Internal to the Protocol       40         3.1.1.2 Variables Exposed to the Application       41         3.1.2 Timers       42         3.1.3 Initialization       42         3.1.4 Higher-Layer Triggered Events       42         3.1.5 Message Processing Events and Sequencing Rules       42         3.1.5.1 Connection-Oriented       42         3.1.5.1.2 Client Initiates the NEGOTIATE_MESSAGE       42         3.1.5.1.2 Client Receives a CHALLENGE_MESSAGE from the Server       44			
2.2.2.9 NTLMSSP_MESSAGE_SIGNATURE       3.         2.2.2.9.1 NTLMSSP_MESSAGE_SIGNATURE       3.         2.2.2.9.2 NTLMSSP_MESSAGE_SIGNATURE for Extended Session Security       3.         2.2.2.10 VERSION       3.         3 Protocol Details       40         3.1.1 Abstract Data Model       40         3.1.1.1 Variables Internal to the Protocol       40         3.1.1.2 Variables Exposed to the Application       41         3.1.2 Timers       42         3.1.3 Initialization       42         3.1.4 Higher-Layer Triggered Events       42         3.1.5 Message Processing Events and Sequencing Rules       42         3.1.5.1 Connection-Oriented       42         3.1.5.1.2 Client Initiates the NEGOTIATE_MESSAGE from the Server       42         3.1.5.1.2 Client Receives a CHALLENGE_MESSAGE from the Server       43			
2.2.2.9.1 NTLMSSP_MESSAGE_SIGNATURE       3.         2.2.2.9.2 NTLMSSP_MESSAGE_SIGNATURE for Extended Session Security       3.         2.2.2.10 VERSION       3.         3 Protocol Details       40         3.1 Client Details       40         3.1.1 Abstract Data Model       40         3.1.1.1 Variables Internal to the Protocol       40         3.1.2 Timers       41         3.1.3 Initialization       42         3.1.4 Higher-Layer Triggered Events       43         3.1.5 Message Processing Events and Sequencing Rules       43         3.1.5.1 Connection-Oriented       43         3.1.5.1.1 Client Initiates the NEGOTIATE_MESSAGE       43         3.1.5.1.2 Client Receives a CHALLENGE_MESSAGE from the Server       44			
2.2.2.9.2 NTLMSSP_MESSAGE_SIGNATURE for Extended Session Security       3.2.2.2.10 VERSION         3 Protocol Details       40         3.1 Client Details       40         3.1.1 Abstract Data Model       40         3.1.1.1 Variables Internal to the Protocol       40         3.1.1.2 Variables Exposed to the Application       41         3.1.2 Timers       42         3.1.3 Initialization       42         3.1.4 Higher-Layer Triggered Events       42         3.1.5 Message Processing Events and Sequencing Rules       43         3.1.5.1 Connection-Oriented       42         3.1.5.1.1 Client Initiates the NEGOTIATE_MESSAGE       43         3.1.5.1.2 Client Receives a CHALLENGE_MESSAGE from the Server       44			
3 Protocol Details			
3.1 Client Details		2.2.2.10 VERSION	38
3.1 Client Details			
3.1.1 Abstract Data Model       40         3.1.1.1 Variables Internal to the Protocol       40         3.1.1.2 Variables Exposed to the Application       41         3.1.2 Timers       42         3.1.3 Initialization       42         3.1.4 Higher-Layer Triggered Events       42         3.1.5 Message Processing Events and Sequencing Rules       42         3.1.5.1 Connection-Oriented       43         3.1.5.1.1 Client Initiates the NEGOTIATE_MESSAGE       42         3.1.5.1.2 Client Receives a CHALLENGE_MESSAGE from the Server       44	3		
3.1.1.1 Variables Internal to the Protocol			
3.1.1.2 Variables Exposed to the Application       4         3.1.2 Timers       4         3.1.3 Initialization       4         3.1.4 Higher-Layer Triggered Events       4         3.1.5 Message Processing Events and Sequencing Rules       4         3.1.5.1 Connection-Oriented       4         3.1.5.1.1 Client Initiates the NEGOTIATE_MESSAGE       4         3.1.5.1.2 Client Receives a CHALLENGE_MESSAGE from the Server       4			
3.1.2 Timers			
3.1.3Initialization4.3.1.4Higher-Layer Triggered Events4.3.1.5Message Processing Events and Sequencing Rules4.3.1.5.1Connection-Oriented4.3.1.5.1.1Client Initiates the NEGOTIATE_MESSAGE4.3.1.5.1.2Client Receives a CHALLENGE_MESSAGE from the Server4.			
3.1.4 Higher-Layer Triggered Events		3.1.2 Timers	42
3.1.5 Message Processing Events and Sequencing Rules		3.1.3 Initialization	42
3.1.5.1 Connection-Oriented			
3.1.5.1.1 Client Initiates the NEGOTIATE_MESSAGE			
3.1.5.1.2 Client Receives a CHALLENGE_MESSAGE from the Server		3.1.5.1 Connection-Oriented	43
3.1.5.2 Connectionless			

3.1.5.2.1 Client Receives a CHALLENGE_MESSAGE	47
3.1.6 Timer Events	48
3.1.7 Other Local Events	48
3.2 Server Details	
3.2.1 Abstract Data Model	
3.2.1.1 Variables Internal to the Protocol	
3.2.1.2 Variables Exposed to the Application	40
3.2.2 Timers	
3.2.3 Initialization	
3.2.4 Higher-Layer Triggered Events	
3.2.5 Message Processing Events and Sequencing Rules	
3.2.5.1 Connection-Oriented	
3.2.5.1.1 Server Receives a NEGOTIATE_MESSAGE from the Client	50
3.2.5.1.1 Server Receives a NEGUTIATE_MESSAGE from the Client	21
3.2.5.1.2 Server Receives an AUTHENTICATE_MESSAGE from the Client	
3.2.5.2 Connectionless NTLM	56
3.2.5.2.1 Server Sends the Client an Initial CHALLENGE_MESSAGE	
3.2.5.2.2 Server Response Checking	
3.2.6 Timer Events	
3.2.7 Other Local Events	
3.3 NTLM v1 and NTLM v2 Messages	
3.3.1 NTLM v1 Authentication	
3.3.2 NTLM v2 Authentication	59
3.4 Session Security Details	61
3.4.1 Abstract Data Model	61
3.4.2 Message Integrity	62
3.4.3 Message Confidentiality	63
3.4.4 Message Signature Functions	63
3.4.4.1 Without Extended Session Security	
3.4.4.2 With Extended Session Security	
3.4.5 KXKEY, SIGNKEY, and SEALKEY	65
3.4.5.1 KXKEY	
3.4.5.2 SIGNKEY	
3.4.5.3 SEALKEY	
3.4.6 GSS_WrapEx() Call	
3.4.6.1 Signature Creation for GSS_WrapEx()	
3.4.7 GSS_UnwrapEx() Call	
3.4.7.1 Signature Creation for GSS_UnwrapEx()	
3.4.8 GSS_GetMICEx() Call	
3.4.8.1 Signature Creation for GSS GetMICEx()	71
3.4.9 GSS_VerifyMICEx() Call	
3.4.9.1 Signature Creation for GSS_VerifyMICEx()	71
5.4.5.1 Signature creation to G55_verifyP16EX()	, 1
4 Protocol Examples	72
4.1 NTLM Over Server Message Block (SMB)	
4.2 Cryptographic Values for Validation	
4.2.1 Common Values	73
4.2.2 NTLM v1 Authentication	
4.2.2.1 Calculations	
4.2.2.1.1 LMOWFv1()	
4.2.2.1.2 NTOWFv1()	
4.2.2.1.3 Session Base Key and Key Exchange Key	
4.2.2.1.3 Session base key and key Exchange key	
4.2.2.2 Results	
4.2.2.2.1 NILIIVI RESPONSE	73

	4.2.2.2.2 LMv1 Response	. 75
	4.2.2.2.3 Encrypted Session Key	76
	4.2.2.3 Messages	76
	4.2.2.4 GSS_WrapEx Examples	
	4.2.3 NTLM v1 with Client Challenge	. 77
	4.2.3.1 Calculations	78
	4.2.3.1.1 NTOWFv1()	. 78
	4.2.3.1.2 Session Base Key	
	4.2.3.1.3 Key Exchange Key	78
	4.2.3.2 Results	78
	4.2.3.2.1 LMv1 Response	. 78
	4.2.3.2.2 NTLMv1 Response	. 79
	4.2.3.3 Messages	
	4.2.3.4 GSS_WrapEx Examples	. 79
	4.2.4 NTLMv2 Authentication	. 80
	4.2.4.1 Calculations	81
	4.2.4.1.1 NTOWFv2() and LMOWFv2()	
	4.2.4.1.2 Session Base Key	81
	4.2.4.1.3 Temp	
	4.2.4.2 Results	
	4.2.4.2.1 LMv2 Response	
	4.2.4.2.2 NTLMv2 Response	
	4.2.4.2.3 Encrypted Session Key	
	4.2.4.3 Messages	
	4.2.4.4 GSS_WrapEx Examples	82
_	0	~ 4
	Security	
	5.1 Security Considerations for Implementers	
	5.2 Index of Security Parameters	84
6	Appendix A: Cryptographic Operations Reference	85
7		
,	Appendix B. Froudet Bellaviol	.00
8	Change Tracking	95
۵	Indov	07

# 1 Introduction

The NT LAN Manager (NTLM) Authentication Protocol is used in Windows for authentication between clients and servers.

Starting with Windows 2000 Server operating system and continuing with subsequent versions of the operating system according to the applicability list in section 7, **Kerberos** authentication [MS-KILE] replaces NTLM as the preferred authentication protocol. These extensions provide additional capability for authorization information including group memberships, interactive logon information and integrity levels, as well as constrained delegation and encryption supported by Kerberos principals.

However, NTLM can be used when the Kerberos Protocol Extensions (KILE) do not work, such as in the following scenarios.

- One of the machines is not Kerberos-capable.
- The server is not joined to a domain.
- The KILE configuration is not set up correctly.
- The implementation chooses to directly use NLMP.

Sections 1.8, 2, and 3 of this specification are normative and can contain the terms MAY, SHOULD, MUST, MUST NOT, and SHOULD NOT as defined in RFC 2119. Sections 1.5 and 1.9 are also normative but cannot contain those terms. All other sections and examples in this specification are informative.

# 1.1 Glossary

The following terms are defined in [MS-GLOS]:

**Active Directory** checksum code page directory domain domain controller (DC) domain name (3) forest fully qualified domain name (FQDN) (1) (2) Kerberos key Message Authentication Code (MAC) nonce original equipment manufacturer (OEM) character set remote procedure call (RPC) **Security Support Provider Interface (SSPI)** service session session key Unicode

The following terms are specific to this document:

- **AV pair:** A term for "attribute/value pair". An attribute/value pair is the name of some attribute, along with its value. AV pairs in NTLM have a structure specifying the encoding of the information stored in them.
- **challenge:** A piece of data used to authenticate a user. A **challenge** typically takes the form of a **nonce**.
- **connection oriented NTLM:** A particular variant of NTLM designed to be used with connection oriented **remote procedure call (RPC)**.
- cyclic redundancy check (CRC): An algorithm used to produce a checksum (that is, a small, fixed number of bits) against a block of data, such as a packet of network traffic or a block of a computer file. The CRC is used to detect errors after transmission or storage. A CRC is designed to catch stochastic errors, as opposed to intentional errors. If errors might be introduced by a motivated and intelligent adversary, a cryptographic hash function should be used instead.
- **FILETIME:** The date and time as a 64-bit value in little-endian order representing the number of 100-nanosecond intervals elapsed since January 1, 1601 (UTC).
- **forest tree name:** A **forest tree name** is the first **domain name** in a Microsoft **Active Directory forest** when the **forest** was created.
- **identify level token:** A security token resulting from authentication that represents the authenticated user but does not allow the **service** holding the token to impersonate that user to other resources.
- **key exchange key:** The **key** used to protect the **session key** that is generated by the client. The **key exchange key** is derived from the **response key** during authentication.
- **LMOWF():** A one-way function used to generate a **key** based on the user's password.
- **LMOWF:** The result generated by the **LMOWF()** function.
- **NTOWF():** A one-way function (similar to the **LMOWF** function) used to generate a **key** based on the user's password.
- **NTOWF:** The result generated by the **NTOWF()** function.
- **response key:** A **key** generated by a one-way function from the name of the user, the name of the user's domain, and the password. The function depends on which version of NTLM is being used. The **response key** is used to derive the **key exchange key**.
- **sequence number:** In the NTLM protocol, a sequence number can be explicitly provided by the application protocol, or generated by NTLM. If generated by NTLM, the sequence number is the count of each message sent, starting with 0.
- **session security:** The provision of message integrity and/or confidentiality through use of a **session key**.
- MAY, SHOULD, MUST, SHOULD NOT, MUST NOT: These terms (in all caps) are used as described in [RFC2119]. All statements of optional behavior use either MAY, SHOULD, or SHOULD NOT.

## 1.2 References

References to Microsoft Open Specifications documentation do not include a publishing year because links are to the latest version of the documents, which are updated frequently. References to other documents include a publishing year when one is available.

A reference marked "(Archived)" means that the reference document was either retired and is no longer being maintained or was replaced with a new document that provides current implementation details. We archive our documents online [Windows Protocol].

#### 1.2.1 Normative References

We conduct frequent surveys of the normative references to assure their continued availability. If you have any issue with finding a normative reference, please contact <a href="mailto:dochelp@microsoft.com">dochelp@microsoft.com</a>. We will assist you in finding the relevant information. Please check the archive site, <a href="http://msdn2.microsoft.com/en-us/library/E4BD6494-06AD-4aed-9823-445E921C9624">http://msdn2.microsoft.com/en-us/library/E4BD6494-06AD-4aed-9823-445E921C9624</a>, as an additional source.

[FIPS46-2] FIPS PUBS, "Data Encryption Standard (DES)", FIPS PUB 46-2, December 1993, <a href="http://www.itl.nist.gov/fipspubs/fip46-2.htm">http://www.itl.nist.gov/fipspubs/fip46-2.htm</a>

[MS-APDS] Microsoft Corporation, "Authentication Protocol Domain Support".

[MS-DTYP] Microsoft Corporation, "Windows Data Types".

[MS-RPCE] Microsoft Corporation, "Remote Procedure Call Protocol Extensions".

[MS-SMB] Microsoft Corporation, "Server Message Block (SMB) Protocol".

[MS-SPNG] Microsoft Corporation, "Simple and Protected GSS-API Negotiation Mechanism (SPNEGO) Extension".

[RFC1320] Rivest, R., "The MD4 Message-Digest Algorithm", RFC 1320, April 1992, http://www.ietf.org/rfc/1320.txt

[RFC1321] Rivest, R., "The MD5 Message-Digest Algorithm", RFC 1321, April 1992, http://www.ietf.org/rfc/1321.txt

[RFC2104] Krawczyk, H., Bellare, M., and Canetti, R., "HMAC: Keyed-Hashing for Message Authentication", RFC 2104, February 1997, <a href="http://www.ietf.org/rfc/rfc2104.txt">http://www.ietf.org/rfc/rfc2104.txt</a>

[RFC2119] Bradner, S., "Key words for use in RFCs to Indicate Requirement Levels", BCP 14, RFC 2119, March 1997, <a href="http://www.rfc-editor.org/rfc/rfc2119.txt">http://www.rfc-editor.org/rfc/rfc2119.txt</a>

[RFC2743] Linn, J., "Generic Security Service Application Program Interface Version 2, Update 1", RFC 2743, January 2000, <a href="http://www.ietf.org/rfc/rfc2743.txt">http://www.ietf.org/rfc/rfc2743.txt</a>

[RFC2744] Wray, J., "Generic Security Service API Version 2 : C-bindings", RFC 2744, January 2000, <a href="http://www.ietf.org/rfc/rfc2744.txt">http://www.ietf.org/rfc/rfc2744.txt</a>

[RFC4121] Zhu, L., Jaganathan, K., and Hartman, S., "The Kerberos Version 5 Generic Security Service Application Program Interface (GSS-API) Mechanism: Version 2", RFC 4121, July 2005, <a href="http://www.ietf.org/rfc/rfc4121.txt">http://www.ietf.org/rfc/rfc4121.txt</a>

[RFC4757] Jaganathan, K., Zhu, L., and Brezak, J., "The RC4-HMAC Kerberos Encryption Types Used by Microsoft Windows", RFC 4757, December 2006, <a href="http://www.ietf.org/rfc/rfc4757.txt">http://www.ietf.org/rfc/rfc4757.txt</a>

## 1.2.2 Informative References

[MS-GLOS] Microsoft Corporation, "Windows Protocols Master Glossary".

[MS-KILE] Microsoft Corporation, "Kerberos Protocol Extensions".

[MS-NTHT] Microsoft Corporation, "NTLM Over HTTP Protocol".

[MS-SMB] Microsoft Corporation, "Server Message Block (SMB) Protocol".

[MSDN-DecryptMsg] Microsoft Corporation, "DecryptMessage (General) function", http://msdn.microsoft.com/en-us/library/aa375211.aspx

[MSDN-EncryptMsg] Microsoft Corporation, "EncryptMessage (General)", http://msdn.microsoft.com/en-us/library/aa375378.aspx

## 1.3 Overview

NT LAN Manager (NTLM) is the name of a family of security protocols in Windows. NTLM is used by application protocols to authenticate remote users and, optionally, to provide **session security** when requested by the application.

NTLM is a **challenge**-response style authentication protocol. This means that to authenticate a user, the server sends a challenge to the client. The client then sends back a response that is a function of the challenge, the user's password, and possibly other information. Computing the correct response requires knowledge of the user's password. The server (or another party trusted by the server) can validate the response by consulting an account database to get the user's password and computing the proper response for that challenge.

The NTLM protocols are embedded protocols. Unlike stand-alone application protocols such as [MS-SMB] or HTTP, NTLM messages are embedded in the packets of an application protocol that requires authentication of a user. The application protocol semantics determine how and when the NTLM messages are encoded, framed, and transported from the client to the server and vice versa. See section 4 for an example of how NTLM messages are embedded in the SMB Version 1.0 Protocol as specified in [MS-SMB]. The NTLM implementation also differs from normal protocol implementations, in that the best way to implement it is as a function library called by some other protocol implementation (the application protocol), rather than as a layer in a network protocol stack. For more information about GSS-API calls, see section 3.4.6. The NTLM function library receives parameters from the application protocol caller and returns an authentication message that the caller places into fields of its own messages as it chooses. Nevertheless, if one looks at just the NTLM messages apart from the application protocol in which they are embedded, there is an NTLM protocol and that is what is specified by this document.

There are two major variants of the NTLM authentication protocol: the **connection-oriented** variant and the connectionless variant. In the connectionless (datagram) variant:

- NTLM does not use the internal sequence number maintained by the NTLM implementation.
   Instead, it uses a sequence number passed in by the protocol implementation in which NTLM is embedded.
- **Keys** for session security are established at client initialization time (while in connection-oriented mode they are established only at the end of authentication exchange), and session security can be used as soon as the **session keys** are established.
- It is not possible to send a NEGOTIATE message (see section 2.2.1.1).

Each of these variants has three versions: LM, NTLMv1, and NTLMv2. The message flow for all three is the same; the only differences are the function used to compute various response fields from the challenge, and which response fields are set.  $\leq 1 >$ 

In addition to authentication, the NTLM protocol optionally provides for session security—specifically message integrity and confidentiality through signing and sealing functions in NTLM.

## 1.3.1 NTLM Authentication Call Flow

This section provides an overview of the end-to-end message flow when application protocols use NTLM to authenticate a user to a server.

The following diagram shows a typical connection-oriented message flow when an application uses NTLM. The message flow typically consists of a number of application messages, followed by NTLM authentication messages (which are embedded in the application protocol and transported by the application from the client to the server), and then additional application messages, as specified in the application protocol.

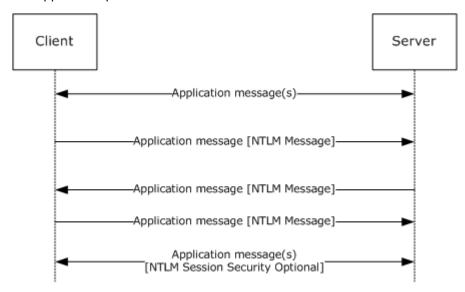


Figure 1: Typical NTLM authentication message flow

**Note** In the preceding diagram, the embedding of NTLM messages in the application protocol is shown by placing the NTLM messages within  $[\ ]$  brackets. NTLM messages for both connection-oriented and connectionless authentication are embedded in the application protocol as shown. Variations between the connection-oriented and connectionless NTLM protocol sequence are documented in sections  $\underline{1.3.1.1}$  and  $\underline{1.3.1.2}$ .

After an authenticated NTLM **session** is established, the subsequent application messages may optionally be protected with NTLM session security. This is done by the application, which specifies what options (such as message integrity or confidentiality, as specified in the Abstract Data Model) it requires, before the NTLM authentication message sequence begins.<a><2></a>

Success and failure messages that are sent after the NTLM authentication message sequence are specific to the application protocol invoking NTLM authentication and are not part of the NTLM Authentication Protocol.

**Note** In subsequent message flows, only the NTLM message flows are shown because they are the focus of this document. Keep in mind that the NTLM messages in this section are embedded in the application protocol and transported by that protocol.

An overview of the connection-oriented and connectionless variants of NTLM is provided in the following sections.

## 1.3.1.1 NTLM Connection-Oriented Call Flow

The following illustration shows a typical NTLM connection-oriented call flow when an application protocol creates an authenticated session. For detailed message specifications, see section  $\underline{2}$ . The messages are processed (section  $\underline{3}$ ).

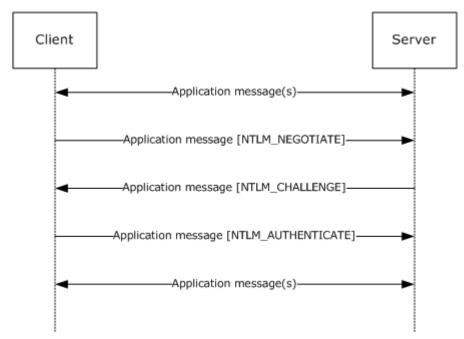


Figure 2: Connection-oriented NTLM message flow

- 1. Application-specific protocol messages are sent between client and server.
- 2. The NTLM protocol begins when the application requires an authenticated session. The client sends an NTLM NEGOTIATE\_MESSAGE message to the server. This message specifies the desired security features of the session.
- 3. The server sends an NTLM CHALLENGE\_MESSAGE message to the client. The message includes agreed upon security features, and a **nonce** that the server generates.
- 4. The client sends an NTLM AUTHENTICATE\_MESSAGE message to the server. The message contains the name of a user and a response that proves that the client has the user's password. The server validates the response sent by the client. If the user name is for a local account, it can validate the response by using information in its local account database. If the user name is for a domain account, it can validate the response by sending the user authentication information (the user name, the challenge sent to the client, and the response received from the client) to a domain controller (DC) that can validate the response. (Section 3.1 [MS-APDS]). The NTLM protocol completes.

5. If the challenge and the response prove that the client has the user's password, the authentication succeeds and the application protocol continues according to its specification. If the authentication fails, the server may send the status in an application protocol–specified way, or it may simply terminate the connection.

# 1.3.1.2 NTLM Connectionless (Datagram-Oriented) Call Flow

The following illustration shows a typical NTLM connectionless (datagram-oriented) call flow.

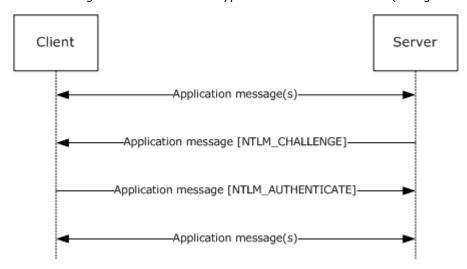


Figure 3: Connectionless NTLM message flow

Although it appears that the server is initiating the request, the client initiates the sequence by sending a message specified by the application protocol in use.

- 1. Application-specific protocol messages are sent between client and server.
- 2. The NTLM protocol begins when the application requires an authenticated session. The server sends the client an NTLM CHALLENGE\_MESSAGE message. The message includes an indication of the security features desired by the server, and a nonce that the server generates.
- 3. The client sends an NTLM AUTHENTICATE\_MESSAGE message to the server. The message contains the name of a user and a response that proves that the client has the user's password. The server validates the response sent by the client. If the user name is for a local account, it can validate the response by using information in its local account database. If the user name is for a domain account, it validates the response by sending the user authentication information (the user name, the challenge sent to the client, and the response received from the client) to a DC that can validate the response. (Section 3.1 [MS-APDS]). The NTLM protocol completes.
- 4. If the challenge and the response prove that the client has the user's password, the authentication succeeds and the application protocol continues according to its specification. If the authentication fails, the server may send the status in an application protocol–specified way, or it may simply terminate the connection.

## 1.4 Relationship to Other Protocols

Because NTLM is embedded in the application protocol, it does not have transport dependencies of its own.

NTLM is used for authentication by several application protocols, including server message block <a href="MS-SMB">[MS-SMB]</a> (SMB), and <a href="MS-NTHT">[MS-NTHT]</a> (HTTP). For an example of how NTLM is used in SMB, see section 4.

Other protocols invoke NTLM as a function library. The interface to that library is specified in GSS-API [RFC2743]. The NTLM implementation of GSS-API calls is specified in section 3.4.6.<3>

## 1.5 Prerequisites/Preconditions

To use NTLM or to use the NTLM security support provider (SSP), a client is required to have a shared secret with the server or domain controller (DC) when using a domain account.

# 1.6 Applicability Statement

An implementer may use the NTLM Authentication Protocol to provide for client authentication (where the server verifies the client's identity) for applications. Because NTLM does not provide for server authentication, applications that use NTLM are susceptible to attacks from spoofed servers. Applications are therefore discouraged from using NTLM directly. If it is an option, authentication via KILE is preferred.<4>

# 1.7 Versioning and Capability Negotiation

The NTLM authentication version is not negotiated by the protocol. It must be configured on both the client and the server prior to authentication. The version is selected by the client, and requested during the protocol negotiation. If the server does not support the version selected by the client, authentication fails.

NTLM implements capability negotiation by using the flags described in section <u>2.2.2.5</u>. The protocol messages used for negotiation depend on the mode of NTLM being used:

- In connection-oriented NTLM, negotiation starts with a NEGOTIATE\_MESSAGE, carrying the client's preferences, and the server replies with NegotiateFlags in the subsequent CHALLENGE\_MESSAGE.
- In connectionless NTLM, the server starts the negotiation with the CHALLENGE\_MESSAGE and the client replies with NegotiateFlags in the subsequent AUTHENTICATE MESSAGE.

## 1.8 Vendor-Extensible Fields

None.

## 1.9 Standards Assignments

NTLM has been assigned the following **object identifier (OID)**: iso.org.dod.internet.private.enterprise.Microsoft.security.mechanisms.NTLM (1.3.6.1.4.1.311.2.2.10)

# 2 Messages

# 2.1 Transport

NTLM messages are passed between the client and server. The NTLM messages MUST be embedded within the application protocol that is using NTLM authentication. NTLM itself does not establish any transport connections.

# 2.2 Message Syntax

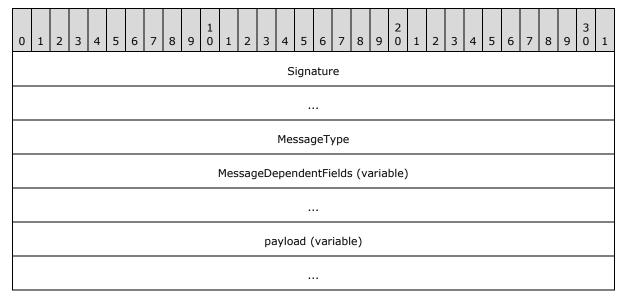
The NTLM Authentication Protocol consists of three message types used during authentication and one message type used for message integrity after authentication has occurred.

The authentication messages:

- NEGOTIATE MESSAGE (2.2.1.1)
- CHALLENGE MESSAGE (2.2.1.2)
- AUTHENTICATE MESSAGE (2.2.1.3)

are variable-length messages containing a fixed-length header and a variable-sized message payload. The fixed-length header always starts as shown in the following table with a **Signature** and **MessageType** field.

Depending on the **MessageType** field, the message may have other message-dependent fixed-length fields. The fixed-length fields are then followed by a variable-length message payload.



**Signature (8 bytes):** An 8-byte character array that MUST contain the ASCII string ('N', 'T', 'L', 'M', 'S', 'P', '\0').

**MessageType (4 bytes):** The **MessageType** field MUST take one of the values from the following list:

Value	Meaning
NtLmNegotiate 0x00000001	The message is a NEGOTIATE_MESSAGE.
NtLmChallenge 0x00000002	The message is a CHALLENGE_MESSAGE.
NtLmAuthenticate 0x00000003	The message is an AUTHENTICATE_MESSAGE.

**MessageDependentFields (variable):** The NTLM message contents, as specified in section 2.2.1.

payload (variable): The payload data contains a message-dependent number of individual payload messages. This payload data is referenced by byte offsets located in the MessageDependentFields.

The message integrity message, NTLMSSP\_MESSAGE\_SIGNATURE (section 2.2.2.9) is fixed length and is appended to the calling application's messages. This message type is used only when an application has requested message integrity or confidentiality operations, based on the session key negotiated during a successful authentication.

All multiple-byte values are encoded in little-endian byte order. Unless specified otherwise, 16-bit value fields are of type unsigned short, while 32-bit value fields are of type unsigned long.

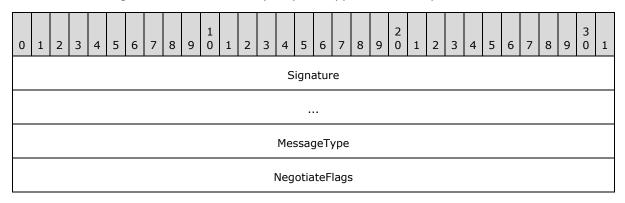
All character string fields in NEGOTIATE\_MESSAGE contain characters in the **OEM character set**. As specified in section <u>2.2.2.5</u>, the client and server negotiate if they both support Unicode characters—in which case, all character string fields in the CHALLENGE\_MESSAGE and AUTHENTICATE\_MESSAGE contain UNICODE\_STRING unless otherwise specified. Otherwise, the OEM character set is used. Agreement between client and server on the choice of OEM character set is not covered by the protocol and MUST occur out-of-band.


All Unicode strings are encoded with UTF-16 and the Byte Order Mark (BOM) is not sent over the wire. NLMP uses little-endian order unless otherwise specified.

# 2.2.1 NTLM Messages

# 2.2.1.1 NEGOTIATE\_MESSAGE

The NEGOTIATE\_MESSAGE defines an NTLM Negotiate message that is sent from the client to the server. This message allows the client to specify its supported NTLM options to the server.





**Signature (8 bytes):** An 8-byte character array that MUST contain the ASCII string ('N', 'T', 'L', 'M', 'S', 'P', '\0').

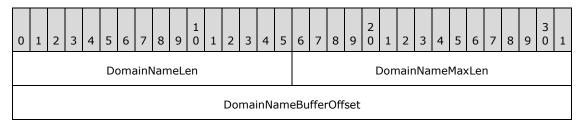
**MessageType (4 bytes):** A 32-bit unsigned integer that indicates the message type. This field MUST be set to 0x00000001.

**NegotiateFlags (4 bytes):** A <u>NEGOTIATE</u> structure that contains a set of bit flags, as defined in section <u>2.2.2.5</u>. The client sets flags to indicate options it supports.

**DomainNameFields (8 bytes):** If the NTLMSSP\_NEGOTIATE\_OEM\_DOMAIN\_SUPPLIED flag is set in **NegotiateFlags**, indicating that a **DomainName** is supplied in **Payload**, the fields take the appropriate values documented under the field diagram.

Otherwise, if the NTLMSSP\_NEGOTIATE\_OEM\_DOMAIN\_SUPPLIED flag is not set in **NegotiateFlags**, indicating that no **DomainName** is supplied in **Payload**, they take the following values:

- DomainNameLen and DomainNameMaxLen fields SHOULD be set to zero.
- **DomainNameBufferOffset** field SHOULD be set to the offset from the beginning of the NEGOTIATE MESSAGE to where the **DomainName** would be in **Payload** if it was present.
- DomainNameLen, DomainNameMaxLen, and DomainNameBufferOffset MUST be ignored on receipt.

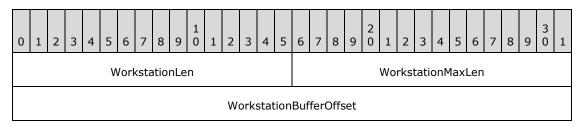


**DomainNameLen (2 bytes):** A 16-bit unsigned integer that defines the size, in bytes, of **DomainName** in **Payload**.

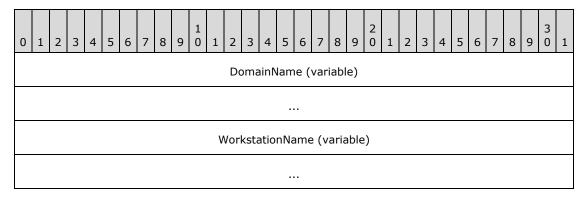
- **DomainNameMaxLen (2 bytes):** A 16-bit unsigned integer that SHOULD be set to the value of **DomainNameLen** and MUST be ignored on receipt.
- **DomainNameBufferOffset (4 bytes):** A 32-bit unsigned integer that defines the offset, in bytes, from the beginning of the NEGOTIATE\_MESSAGE to **DomainName** in **Payload**.
- **WorkstationFields (8 bytes):** If the NTLMSSP\_NEGOTIATE\_OEM\_WORKSTATION\_SUPPLIED flag is set in **NegotiateFlags**, indicating that a **WorkstationName** is supplied in **Payload**, the fields take the appropriate values as documented under the field diagram.

Otherwise, if the NTLMSSP\_NEGOTIATE\_OEM\_WORKSTATION\_SUPPLIED flag is not set in **NegotiateFlags**, indicating that no **WorkstationName** is supplied in **Payload**, they take the following values:

- WorkstationLen and WorkstationMaxLen fields SHOULD be set to zero.
- WorkstationBufferOffset field SHOULD be set to the offset from the beginning of the NEGOTIATE\_MESSAGE to where the WorkstationName would be in Payload if it was present.
- WorkstationLen, WorkstationMaxLen, and WorkstationBufferOffset MUST be ignored on receipt.



- **WorkstationLen (2 bytes):** A 16-bit unsigned integer that defines the size, in bytes, of **WorkStationName** in **Payload**.
- **WorkstationMaxLen (2 bytes):** A 16-bit unsigned integer that SHOULD be set to the value of **WorkstationLen** and MUST be ignored on receipt.
- **WorkstationBufferOffset (4 bytes):** A 32-bit unsigned integer that defines the offset, in bytes, from the beginning of the NEGOTIATE\_MESSAGE to **WorkstationName** in **Payload**.
- **Version (8 bytes):** A <u>VERSION</u> structure (as defined in section <u>2.2.2.10</u>) that is present only when the NTLMSSP\_NEGOTIATE\_VERSION flag is set in the **NegotiateFlags** field. This structure is used for debugging purposes only. In normal (non-debugging) protocol messages, it is ignored and does not affect the NTLM message processing.<<u>5></u>
- Payload (variable): A byte-array that contains the data referred to by the DomainNameBufferOffset and WorkstationBufferOffset message fields. Payload data can be present in any order within the Payload field, with variable-length padding before or after the data. The data that can be present in the Payload field of this message, in no particular order, are:




**DomainName (variable):** If **DomainNameLen** does not equal 0x0000, **DomainName**MUST be a byte-array that contains the name of the client authentication domain that
MUST be encoded using the OEM character set. Otherwise, this data is not present. <6>

**WorkstationName (variable):** If **WorkstationLen** does not equal 0x0000, **WorkstationName** MUST be a byte array that contains the name of the client machine that MUST be encoded using the OEM character set. Otherwise, this data is not present.

# 2.2.1.2 CHALLENGE\_MESSAGE

The CHALLENGE\_MESSAGE defines an NTLM challenge message that is sent from the server to the client. The CHALLENGE\_MESSAGE is used by the server to challenge the client to prove its identity. For connection-oriented requests, the CHALLENGE\_MESSAGE generated by the server is in response to the NEGOTIATE MESSAGE (section 2.2.1.1) from the client.

0	1	2	3	4	5	6	7	8	9	1 0	1	2	3	4	5	6	7	8	9	2 0	1	2	3	4	5	6	7	8	9	3	1
														S	ign	atur	·e														
														Me	ssa	geT	ype														
													Ta	arge	etNa	me	Fiel	ds													
														Neg	otia	ateF	lags	5													
													S	Serv	erC	hall	eng	e													
														R	lese	erve	d														



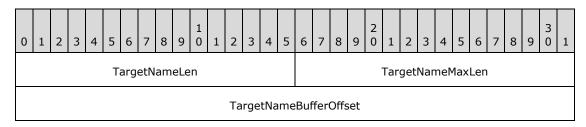
**Signature (8 bytes):** An 8-byte character array that MUST contain the ASCII string ('N', 'T', 'L', 'M', 'S', 'P', 'V0').

**MessageType (4 bytes):** A 32-bit unsigned integer that indicates the message type. This field MUST be set to 0x00000002.

**TargetNameFields (8 bytes):** If the NTLMSSP\_REQUEST\_TARGET flag is not set in **NegotiateFlags**, indicating that no **TargetName** is required:

- TargetNameLen and TargetNameMaxLen SHOULD be set to zero on transmission.
- **TargetNameBufferOffset** field SHOULD be set to the offset from the beginning of the CHALLENGE\_MESSAGE to where the **TargetName** would be in **Payload** if it were present.
- TargetNameLen, TargetNameMaxLen, and TargetNameBufferOffset MUST be ignored on receipt.

Otherwise, these fields are defined as:



**TargetNameLen (2 bytes):** A 16-bit unsigned integer that defines the size, in bytes, of **TargetName** in **Payload**.

**TargetNameMaxLen (2 bytes):** A 16-bit unsigned integer that SHOULD be set to the value of **TargetNameLen** and MUST be ignored on receipt.

TargetNameBufferOffset (4 bytes): A 32-bit unsigned integer that defines the offset, in bytes, from the beginning of the CHALLENGE\_MESSAGE to TargetName in Payload. If TargetName is a Unicode string, the values of TargetNameBufferOffset and TargetNameLen MUST be multiples of 2.

**NegotiateFlags (4 bytes):** A <u>NEGOTIATE</u> structure that contains a set of bit flags, as defined by section <u>2.2.2.5</u>. The server sets flags to indicate options it supports or, if there has been a

NEGOTIATE\_MESSAGE (section 2.2.1.1), the choices it has made from the options offered by the client.

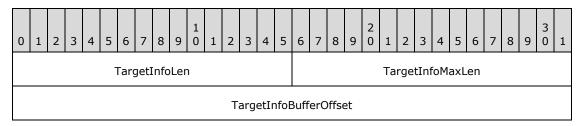
**ServerChallenge (8 bytes):** A 64-bit value that contains the NTLM challenge. The challenge is a 64-bit nonce. The processing of the ServerChallenge is specified in sections 3.1.5 and 3.2.5.

**Reserved (8 bytes):** An 8-byte array whose elements MUST be zero when sent and MUST be ignored on receipt.

TargetInfoFields (8 bytes): If the NTLMSSP\_NEGOTIATE\_TARGET\_INFO flag of NegotiateFlags is clear, indicating that no TargetInfo is required:

- TargetInfoLen and TargetInfoMaxLen SHOULD be set to zero on transmission.
- **TargetInfoBufferOffset** field SHOULD be set to the offset from the beginning of the CHALLENGE\_MESSAGE to where the **TargetInfo** would be in **Payload** if it were present.
- TargetInfoLen, TargetInfoMaxLen, and TargetInfoBufferOffset MUST be ignored on receipt.

Otherwise, these fields are defined as:



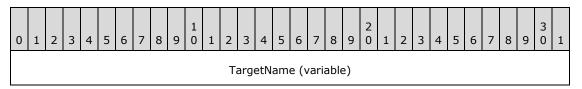
**TargetInfoLen (2 bytes):** A 16-bit unsigned integer that defines the size, in bytes, of **TargetInfo** in **Payload**.


**TargetInfoMaxLen (2 bytes):** A 16-bit unsigned integer that SHOULD be set to the value of **TargetInfoLen** and MUST be ignored on receipt.

**TargetInfoBufferOffset (4 bytes):** A 32-bit unsigned integer that defines the offset, in bytes, from the beginning of the CHALLENGE\_MESSAGE to **TargetInfo** in **Payload**.

**Version (8 bytes):** A <u>VERSION</u> structure (as defined in section <u>2.2.2.10</u>) that is present only when the NTLMSSP\_NEGOTIATE\_VERSION flag is set in the **NegotiateFlags** field. This structure is used for debugging purposes only. In normal (non-debugging) protocol messages, it is ignored and does not affect the NTLM message processing. <7>

Payload (variable): A byte array that contains the data referred to by the TargetNameBufferOffset and TargetInfoBufferOffset message fields. Payload data can be present in any order within the Payload field, with variable-length padding before or after the data. The data that can be present in the Payload field of this message, in no particular order, are:





**TargetName (variable):** If **TargetNameLen** does not equal 0x0000, **TargetName**MUST be a byte array that contains the name of the server authentication realm, and
MUST be expressed in the negotiated character set. A server that is a member of a
domain returns the domain of which it is a member, and a server that is not a member
of a domain returns the server name.

**TargetInfo (variable):** If **TargetInfoLen** does not equal 0x0000, **TargetInfo** MUST be a byte array that contains a sequence of AV\_PAIR structures. The AV\_PAIR structure is defined in section 2.2.2.1. The length of each AV\_PAIR is determined by its **AvLen** field (plus 4 bytes).

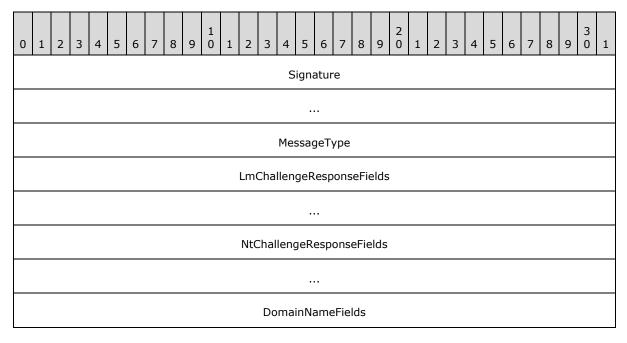
**Note** An AV\_PAIR structure can start on any byte alignment and the sequence of AV\_PAIRs has no padding between structures.

The sequence MUST be terminated by an AV\_PAIR structure with an **AvId** field of MsvAvEOL. The total length of the **TargetInfo** byte array is the sum of the lengths, in bytes, of the AV\_PAIR structures it contains.

**Note** If a **TargetInfo** AV\_PAIR Value is textual, it MUST be encoded in Unicode irrespective of what character set was negotiated (section 2.2.2.1).

# 2.2.1.3 AUTHENTICATE\_MESSAGE

The AUTHENTICATE\_MESSAGE defines an NTLM authenticate message that is sent from the client to the server after the <a href="CHALLENGE MESSAGE">CHALLENGE MESSAGE</a> (section 2.2.1.2) is processed by the client.



UserNameFields
WorkstationFields
EncryptedRandomSessionKeyFields
NegotiateFlags
Version
MIC
Payload (variable)

**Signature (8 bytes):** An 8-byte character array that MUST contain the ASCII string ('N', 'T', 'L', 'M', 'S', 'P', 'P', '\0').

**MessageType (4 bytes):** A 32-bit unsigned integer that indicates the message type. This field MUST be set to 0x00000003.

**LmChallengeResponseFields (8 bytes):** If the client chooses not to send an **LmChallengeResponse** to the server:

- LmChallengeResponseLen and LmChallengeResponseMaxLen MUST be set to zero on transmission.
- LmChallengeResponseBufferOffset field SHOULD be set to the offset from the beginning of the AUTHENTICATE\_MESSAGE to where the LmChallengeResponse would be in Payload if it was present.

Otherwise, these fields are defined as:

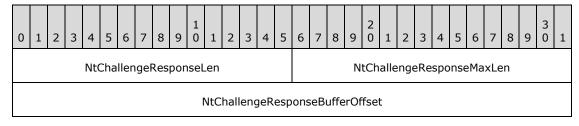
(	)	1	2	3	4	5	6	7	8	9	1 0	1	2	3	4	5	6	7	8	9	2 0	1	2	3	4	5	6	7	8	9	3 0	1
	LmChallengeResponseLen LmChallengeResponseMaxLen																															
	LmChallengeResponseBufferOffset																															

- **LmChallengeResponseLen (2 bytes):** A 16-bit unsigned integer that defines the size, in bytes, of **LmChallengeResponse** in **Payload**.
- **LmChallengeResponseMaxLen (2 bytes):** A 16-bit unsigned integer that SHOULD be set to the value of **LmChallengeResponseLen** and MUST be ignored on receipt.
- **LmChallengeResponseBufferOffset (4 bytes):** A 32-bit unsigned integer that defines the offset, in bytes, from the beginning of the AUTHENTICATE\_MESSAGE to **LmChallengeResponse** in **Payload**.

**NtChallengeResponseFields (8 bytes):** If the client chooses not to send an **NtChallengeResponse** to the server:

- NtChallengeResponseLen, and NtChallengeResponseMaxLen MUST be set to zero on transmission.
- NtChallengeResponseBufferOffset field SHOULD be set to the offset from the beginning
  of the AUTHENTICATE\_MESSAGE to where the NtChallengeResponse would be in
  Payload if it was present.

Otherwise, these fields are defined as:



- **NtChallengeResponseLen (2 bytes):** A 16-bit unsigned integer that defines the size, in bytes, of **NtChallengeResponse** in **Payload**.
- **NtChallengeResponseMaxLen (2 bytes):** A 16-bit unsigned integer that SHOULD be set to the value of **NtChallengeResponseLen** and MUST be ignored on receipt.
- **NtChallengeResponseBufferOffset (4 bytes):** A 32-bit unsigned integer that defines the offset, in bytes, from the beginning of the AUTHENTICATE\_MESSAGE to **NtChallengeResponse** in **Payload**.<8>

**DomainNameFields (8 bytes):** If the client chooses not to send a **DomainName** to the server:

- DomainNameLen and DomainNameMaxLen MUST be set to zero on transmission.
- DomainNameBufferOffset field SHOULD be set to the offset from the beginning of the AUTHENTICATE\_MESSAGE to where the DomainName would be in Payload if it was present.

Otherwise, these fields are defined as:

0	1	2	3	4	5	6	7	8	9	1 0	1	2	3	4	5	6	7	8	9	2	1	2	3	4	5	6	7	8	9	3 0	1
DomainNameLen DomainNameMaxLen																															
	DomainNameBufferOffset																														

**DomainNameLen (2 bytes):** A 16-bit unsigned integer that defines the size, in bytes, of **DomainName** in **Payload**.

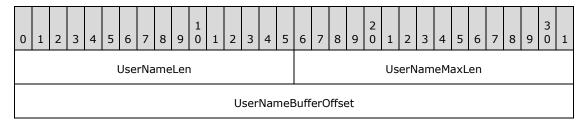
**DomainNameMaxLen (2 bytes):** A 16-bit unsigned integer that SHOULD be set to the value of **DomainNameLen** and MUST be ignored on receipt.

DomainNameBufferOffset (4 bytes): A 32-bit unsigned integer that defines the offset, in bytes, from the beginning of the AUTHENTICATE\_MESSAGE to DomainName in Payload. If DomainName is a Unicode string, the values of DomainNameBufferOffset and DomainNameLen MUST be multiples of 2.

UserNameFields (8 bytes): If the client chooses not to send a UserName to the server:

- UserNameLen and UserNameMaxLen MUST be set to zero on transmission.
- UserNameBufferOffset field SHOULD be set to the offset from the beginning of the AUTHENTICATE\_MESSAGE to where the UserName would be in Payload if it was present.

Otherwise, these fields are defined as:



**UserNameLen (2 bytes):** A 16-bit unsigned integer that defines the size, in bytes, of **UserName** in **Payload**, not including a NULL terminator.

**UserNameMaxLen (2 bytes):** A 16-bit unsigned integer that SHOULD be set to the value of **UserNameLen** and MUST be ignored on receipt.

**UserNameBufferOffset (4 bytes):** A 32-bit unsigned integer that defines the offset, in bytes, from the beginning of the AUTHENTICATE\_MESSAGE to **UserName** in **Payload**. If **UserName** to be sent contains a Unicode string, the values of **UserNameBufferOffset** and **UserNameLen** MUST be multiples of 2.

WorkstationFields (8 bytes): If the client chooses not to send Workstation to the server:

- WorkstationLen and WorkstationMaxLen MUST be set to zero on transmission.
- WorkstationBufferOffset field SHOULD be set to the offset from the beginning of the AUTHENTICATE\_MESSAGE to where the Workstation would be in Payload if it was present.

Otherwise, these fields are defined as:

ס	1	2	3	4	5	6	7	8	9	1 0	1	2	3	4	5	6	7	8	9	2	1	2	3	4	5	6	7	8	9	3	1
WorkstationLen WorkstationMaxLen																															
WorkstationBufferOffset																															

**WorkstationLen (2 bytes):** A 16-bit unsigned integer that defines the size, in bytes, of **Workstation** in **Payload**.

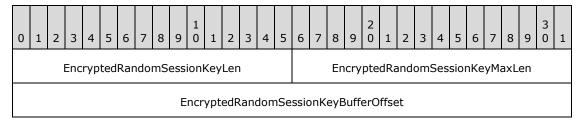
**WorkstationMaxLen (2 bytes):** A 16-bit unsigned integer that SHOULD be set to the value of **WorkstationLen** and MUST be ignored on receipt.

WorkstationBufferOffset (4 bytes): A 32-bit unsigned integer that defines the offset, in bytes, from the beginning of the AUTHENTICATE\_MESSAGE to Workstation in Payload. If Workstation contains a Unicode string, the values of WorkstationBufferOffset and WorkstationLen MUST be multiples of 2.

**EncryptedRandomSessionKeyFields (8 bytes):** If the NTLMSSP\_NEGOTIATE\_KEY\_EXCH flag is not set in **NegotiateFlags**, indicating that no **EncryptedRandomSessionKey** is supplied:

- EncryptedRandomSessionKeyLen and EncryptedRandomSessionKeyMaxLen SHOULD be set to zero on transmission.
- EncryptedRandomSessionKeyBufferOffset field SHOULD be set to the offset from the beginning of the AUTHENTICATE\_MESSAGE to where the EncryptedRandomSessionKey would be in Payload if it was present.
- EncryptedRandomSessionKeyLen, EncryptedRandomSessionKeyMaxLen and EncryptedRandomSessionKeyBufferOffset MUST be ignored on receipt.

Otherwise, these fields are defined as:



**EncryptedRandomSessionKeyLen (2 bytes):** A 16-bit unsigned integer that defines the size, in bytes, of **EncryptedRandomSessionKey** in **Payload**.

**EncryptedRandomSessionKeyMaxLen (2 bytes):** A 16-bit unsigned integer that SHOULD be set to the value of **EncryptedRandomSessionKeyLen** and MUST be ignored on receipt.

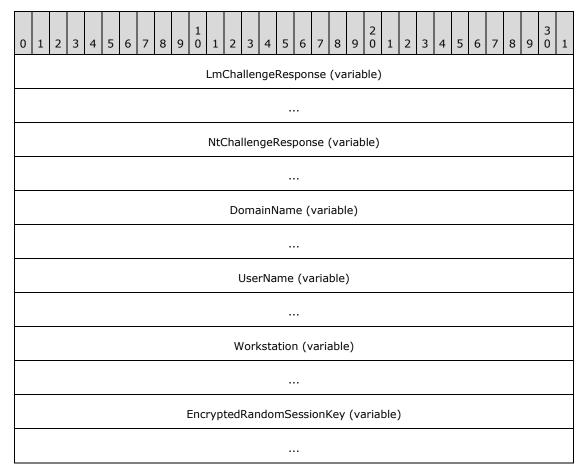
**EncryptedRandomSessionKeyBufferOffset (4 bytes):** A 32-bit unsigned integer that defines the offset, in bytes, from the beginning of the AUTHENTICATE\_MESSAGE to **EncryptedRandomSessionKey** in **Payload**.

**NegotiateFlags (4 bytes):** In connectionless mode, a <u>NEGOTIATE</u> structure that contains a set of bit flags (section <u>2.2.2.5</u>) and represents the conclusion of negotiation—the choices the client has made from the options the server offered in the CHALLENGE\_MESSAGE. In connection-oriented mode, a NEGOTIATE structure that contains the set of bit flags (section <u>2.2.2.5</u>) negotiated in the previous messages.

**Version (8 bytes):** A <u>VERSION</u> structure (section <u>2.2.2.10</u>) that is present only when the NTLMSSP\_NEGOTIATE\_VERSION flag is set in the **NegotiateFlags** field. This structure is used for debugging purposes only. In normal protocol messages, it is ignored and does not affect the NTLM message processing.<<u>9></u>

**MIC (16 bytes):** The message integrity for the NTLM NEGOTIATE\_MESSAGE, CHALLENGE\_MESSAGE, and AUTHENTICATE\_MESSAGE.<a href="mailto:</a>

Payload (variable): A byte array that contains the data referred to by the LmChallengeResponseBufferOffset, NtChallengeResponseBufferOffset, DomainNameBufferOffset, UserNameBufferOffset, WorkstationBufferOffset, and EncryptedRandomSessionKeyBufferOffset message fields. Payload data can be present in any order within the Payload field, with variable-length padding before or after the data. The data that can be present in the Payload field of this message, in no particular order, are:



**LmChallengeResponse (variable):** An <u>LM\_RESPONSE</u> or <u>LMv2\_RESPONSE</u> structure that contains the computed LM response to the challenge. If NTLM v2 authentication is

configured, **LmChallengeResponse** MUST be an LMv2\_RESPONSE structure (section 2.2.2.4). Otherwise, it MUST be an LM\_RESPONSE structure (section 2.2.2.3).

**NtChallengeResponse (variable):** An <u>NTLM\_RESPONSE</u> or <u>NTLMv2\_RESPONSE</u> structure that contains the computed NT response to the challenge. If NTLM v2 authentication is configured, **NtChallengeResponse** MUST be an NTLMv2\_RESPONSE (section <u>2.2.2.8</u>). Otherwise, it MUST be an NTLM\_RESPONSE structure (section <u>2.2.2.6</u>).

**DomainName (variable):** The domain or computer name hosting the user account. **DomainName** MUST be encoded in the negotiated character set.

**UserName (variable):** The name of the user to be authenticated. **UserName** MUST be encoded in the negotiated character set.

**Workstation (variable):** The name of the computer to which the user is logged on. **Workstation** MUST be encoded in the negotiated character set.

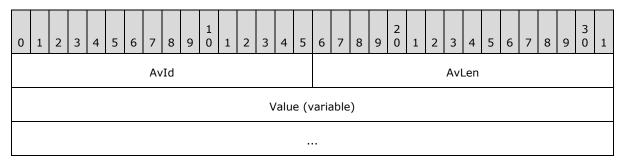
**EncryptedRandomSessionKey (variable):** The client's encrypted random session key. **EncryptedRandomSessionKey** and its usage are defined in sections <u>3.1.5</u> and <u>3.2.5</u>.

# 2.2.2 NTLM Structures

# 2.2.2.1 AV\_PAIR

The AV\_PAIR structure defines an attribute/value pair. Sequences of AV\_PAIR structures are used in the <a href="https://example.com/charge-new-number-12">CHALLENGE MESSAGE (section 2.2.1.2)</a> and <a href="https://example.com/charge-new-number-12">AUTHENTICATE MESSAGE (section 2.2.1.3)</a> messages.

Although the following figure suggests that the most significant bit (MSB) of **AvId** is aligned with the MSB of a 32-bit word, an AV\_PAIR can be aligned on any byte boundary and can be 4+N bytes long for arbitrary N (N = the contents of **AvLen**).



**AvId (2 bytes):** A 16-bit unsigned integer that defines the information type in the **Value** field. The contents of this field MUST be one of the values from the following table. The corresponding **Value** field in this AV\_PAIR MUST contain the information specified in the description of that **AvId**.

Value	Meaning
MsvAvEOL 0x0000	Indicates that this is the last AV_PAIR in the list. <b>AvLen</b> MUST be 0. This type of information MUST be present in the AV pair list.
MsvAvNbComputerName 0x0001	The server's NetBIOS computer name. The name MUST be in Unicode, and is not null-terminated. This type of information MUST be present

Value	Meaning											
	in the AV_pair list.											
MsvAvNbDomainName 0x0002	The server's NetBIOS <b>domain name</b> . The name MUST be in Unicode, and is not null-terminated. This type of information MUST be present in the AV_pair list.											
MsvAvDnsComputerName 0x0003	The <b>fully qualified domain name (FQDN (1))</b> of the computer. The name MUST be in Unicode, and is not null-terminated.											
MsvAvDnsDomainName 0x0004	The FQDN (2) of the domain. The name MUST be in Unicode, and is not null-terminated.											
MsvAvDnsTreeName 0x0005	The FQDN (2) of the <b>forest</b> . The name MUST be in Unicode, and is not null-terminated. $\leq 11 >$											
MsvAvFlags 0x0006	A 32-bit value indicating server or client configuration.  0x00000001: indicates to the client that the account authentication is constrained.  0x00000002: indicates that the client is providing message integrity in the MIC field (section 2.2.1.3) in the AUTHENTICATE_MESSAGE. <li>0x00000004: indicates that the client is providing a target SPN generated from an untrusted source.&lt;&lt;13&gt;</li>											
MsvAvTimestamp 0x0007	A <b>FILETIME</b> structure ([MS-DTYP] section 2.3.3) in little-endian byte order that contains the server local time. <a href="example-214"></a>											
MsvAvSingleHost 0x0008	A <u>Single Host Data (section 2.2.2.2)</u> structure. The <b>Value</b> field contains a platform-specific blob, as well as a <b>MachineID</b> created at computer startup to identify the calling machine. <a href="mailto:startup">&lt;15&gt;</a>											
MsvAvTargetName 0x0009	The SPN of the target server. The name MUST be in Unicode and is not null-terminated. $\leq 16 >$											
MsvChannelBindings 0x000A	A channel bindings hash. The <b>Value</b> field contains an MD5 hash ([RFC4121] section 4.1.1.2) of a gss_channel_bindings_struct ([RFC2744] section 3.11). An all-zero value of the hash is used to indicate absence of channel bindings.											

**AvLen (2 bytes):** A 16-bit unsigned integer that defines the length, in bytes, of the **Value** field.

**Value (variable):** A variable-length byte-array that contains the value defined for this AV pair entry. The contents of this field depend on the type expressed in the **AvId** field. The available types and resulting format and contents of this field are specified in the table within the **AvId** field description in this topic.

When AV pairs are specified, MsvAvEOL MUST be the last item specified. All other AV pairs, if present, can be specified in any order.

# 2.2.2.2 Single\_Host\_Data

The Single\_Host\_Data structure allows a client to send machine-specific information within an authentication exchange to services on the same machine. The client can produce additional information to be processed in an implementation-specific way when the client and server are on the same host. If the server and client platforms are different or if they are on different hosts, then the

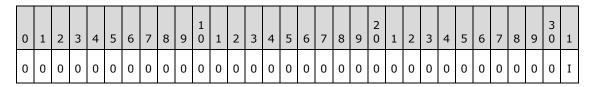
information MUST be ignored. Any fields after the **MachineID** field MUST be ignored on receipt. <18>

0 1 2 3 4 5 6 7 8 9 1 1 2 3	4 5 6 7	8 9	2 0 1	2	3	4	5	6	7	8	9	3 0	1		
Size															
Z4															
DataPresent															
CustomData															
MachineID															

**Size (4 bytes):** A 32-bit unsigned integer that defines the length, in bytes, of the **Value** field in the <u>AV PAIR (section 2.2.2.1)</u> structure.

**Z4 (4 bytes):** A 32-bit integer value containing 0x00000000.

**DataPresent (4 bytes):** Indicates that a CustomData field is present.



Where the bits are defined as:

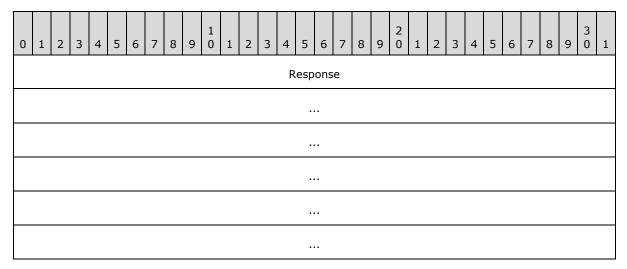
Value	Description
I	If set, indicates that the platform has data it processes when the client and server are the same host. When clear, no <b>CustomData</b> field is present.

CustomData (4 bytes): An optional 4 byte platform-specific blob.<a><19></a>

**MachineID (32 bytes):** A 256-bit random number created at computer startup to identify the calling machine.<a><20></a>

# 2.2.2.3 LM\_RESPONSE

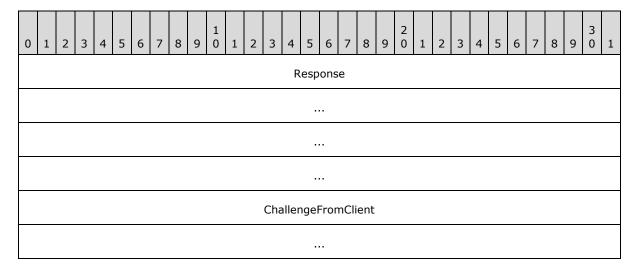
The LM\_RESPONSE structure defines the NTLM v1 authentication  ${\bf LmChallengeResponse}$  in the <u>AUTHENTICATE MESSAGE</u>. This response is used only when NTLM v1 authentication is configured.



**Response (24 bytes):** A 24-byte array of unsigned char that contains the client's **LmChallengeResponse** as defined in section 3.3.1.

# 2.2.2.4 LMv2\_RESPONSE

The LMv2\_RESPONSE structure defines the NTLM v2 authentication **LmChallengeResponse** in the <u>AUTHENTICATE MESSAGE</u>. This response is used only when NTLM v2 authentication is configured.



Response (16 bytes): A 16-byte array of unsigned char that contains the client's LM challenge-response. This is the portion of the LmChallengeResponse field to which the HMAC\_MD5 algorithm has been applied, as defined in section 3.3.2. Specifically, Response corresponds to the result of applying the HMAC\_MD5 algorithm, using the key ResponseKeyLM, to a message consisting of the concatenation of the ResponseKeyLM, ServerChallenge and ClientChallenge.

**ChallengeFromClient (8 bytes):** An 8-byte array of unsigned char that contains the client's **ClientChallenge**, as defined in section 3.1.5.1.2.

#### 2.2.2.5 NEGOTIATE

During NTLM authentication, each of the following flags is a possible value of the **NegotiateFlags** field of the <u>NEGOTIATE MESSAGE</u>, <u>CHALLENGE MESSAGE</u>, and <u>AUTHENTICATE MESSAGE</u>, unless otherwise noted. These flags define client or server NTLM capabilities supported by the sender.

0	1	2	3	4	5	6	7	8	9	1 0	1	2	3	4	5	6	7	8	9	2	1	2	3	4	5	6	7	8	9	3	1
W	٧	U	r 1	r 2	r 3	Т	r 4	S	R	r 5	Q	Р	r 6	0	N	М	r 7	L	K	J	r 8	Н	r 9	G	F	Е	D	r1 0	С	В	Α

W (1 bit): If set, requests 56-bit encryption. If the client sends NTLMSSP\_NEGOTIATE\_SEAL or NTLMSSP\_NEGOTIATE\_SIGN with NTLMSSP\_NEGOTIATE\_56 to the server in the NEGOTIATE\_MESSAGE, the server MUST return NTLMSSP\_NEGOTIATE\_56 to the client in the CHALLENGE\_MESSAGE. Otherwise it is ignored. If both NTLMSSP\_NEGOTIATE\_56 and NTLMSSP\_NEGOTIATE\_128 are requested and supported by the client and server, NTLMSSP\_NEGOTIATE\_56 and NTLMSSP\_NEGOTIATE\_128 will both be returned to the client. Clients and servers that set NTLMSSP\_NEGOTIATE\_SEAL SHOULD set NTLMSSP\_NEGOTIATE\_56 if it is supported. An alternate name for this field is NTLMSSP\_NEGOTIATE\_56.

**V (1 bit):** If set, requests an explicit key exchange. This capability SHOULD be used because it improves security for message integrity or confidentiality. See sections 3.2.5.1.2, 3.2.5.2.1, and 3.2.5.2.2 for details. An alternate name for this field is **NTLMSSP NEGOTIATE KEY EXCH**.

**U (1 bit):** If set, requests 128-bit session key negotiation. An alternate name for this field is NTLMSSP\_NEGOTIATE\_128. If the client sends NTLMSSP\_NEGOTIATE\_128 to the server in the NEGOTIATE\_MESSAGE, the server MUST return NTLMSSP\_NEGOTIATE\_128 to the client in the CHALLENGE\_MESSAGE only if the client sets NTLMSSP\_NEGOTIATE\_SEAL or NTLMSSP\_NEGOTIATE\_SIGN. Otherwise it is ignored. If both NTLMSSP\_NEGOTIATE\_56 and NTLMSSP\_NEGOTIATE\_128 are requested and supported by the client and server, NTLMSSP\_NEGOTIATE\_56 and NTLMSSP\_NEGOTIATE\_128 will both be returned to the client. Clients and servers that set NTLMSSP\_NEGOTIATE\_SEAL SHOULD set NTLMSSP\_NEGOTIATE\_128 if it is supported. An alternate name for this field is **NTLMSSP\_NEGOTIATE\_128**.<21>

r1 (1 bit): This bit is unused and MUST be zero.

r2 (1 bit): This bit is unused and MUST be zero.

r3 (1 bit): This bit is unused and MUST be zero.

- **T (1 bit):** If set, requests the protocol version number. The data corresponding to this flag is provided in the **Version** field of the NEGOTIATE\_MESSAGE, the CHALLENGE\_MESSAGE, and the AUTHENTICATE\_MESSAGE.<a href="mailto:</a> An alternate name for this field is **NTLMSSP\_NEGOTIATE\_VERSION**.
- **r4 (1 bit):** This bit is unused and MUST be zero.
- **S (1 bit):** If set, indicates that the **TargetInfo** fields in the CHALLENGE\_MESSAGE (section 2.2.1.2) are populated. An alternate name for this field is **NTLMSSP\_NEGOTIATE\_TARGET\_INFO**.
- **R (1 bit):** If set, requests the usage of the **LMOWF** (section 3.3). An alternate name for this field is **NTLMSSP\_REQUEST\_NON\_NT\_SESSION\_KEY**.
- r5 (1 bit): This bit is unused and MUST be zero.
- **Q (1 bit):** If set, requests an **identify level token**. An alternate name for this field is **NTLMSSP\_NEGOTIATE\_IDENTIFY**.
- P (1 bit): If set, requests usage of the NTLM v2 session security. NTLM v2 session security is a misnomer because it is not NTLM v2. It is NTLM v1 using the extended session security that is also in NTLM v2. NTLMSSP\_NEGOTIATE\_LM\_KEY and NTLMSSP\_NEGOTIATE\_EXTENDED\_SESSIONSECURITY are mutually exclusive. If both NTLMSSP\_NEGOTIATE\_EXTENDED\_SESSIONSECURITY and NTLMSSP\_NEGOTIATE\_LM\_KEY are requested, NTLMSSP\_NEGOTIATE\_EXTENDED\_SESSIONSECURITY alone MUST be returned to the client. NTLM v2 authentication session key generation MUST be supported by both the client and the DC in order to be used, and extended session security signing and sealing requires support from the client and the server in order to be used. <23> An alternate name for this field is NTLMSSP\_NEGOTIATE\_EXTENDED\_SESSIONSECURITY.
- r6 (1 bit): This bit is unused and MUST be zero.
- **O (1 bit):** If set, **TargetName** MUST be a server name. The data corresponding to this flag is provided by the server in the **TargetName** field of the CHALLENGE\_MESSAGE. If this bit is set, then NTLMSSP\_TARGET\_TYPE\_DOMAIN MUST NOT be set. This flag MUST be ignored in the NEGOTIATE\_MESSAGE and the AUTHENTICATE\_MESSAGE. An alternate name for this field is **NTLMSSP\_TARGET\_TYPE\_SERVER**.
- **N (1 bit):** If set, **TargetName** MUST be a domain name. The data corresponding to this flag is provided by the server in the **TargetName** field of the CHALLENGE\_MESSAGE. If set, then NTLMSSP\_TARGET\_TYPE\_SERVER MUST NOT be set. This flag MUST be ignored in the NEGOTIATE\_MESSAGE and the AUTHENTICATE\_MESSAGE. An alternate name for this field is **NTLMSSP\_TARGET\_TYPE\_DOMAIN**.
- **M (1 bit):** If set, requests the presence of a signature block on all messages. NTLMSSP\_NEGOTIATE\_ALWAYS\_SIGN MUST be set in the NEGOTIATE\_MESSAGE to the server and the CHALLENGE\_MESSAGE to the client. NTLMSSP\_NEGOTIATE\_ALWAYS\_SIGN is overridden by NTLMSSP\_NEGOTIATE\_SIGN and NTLMSSP\_NEGOTIATE\_SEAL, if they are supported. An alternate name for this field is **NTLMSSP\_NEGOTIATE\_ALWAYS\_SIGN**.
- r7 (1 bit): This bit is unused and MUST be zero.
- **L (1 bit):** This flag indicates whether the **Workstation** field is present. If this flag is not set, the **Workstation** field MUST be ignored. If this flag is set, the **length** field of the **Workstation** field specifies whether the workstation name is nonempty or not.<a href="mailto:</a> An alternate name for this field is **NTLMSSP\_NEGOTIATE\_OEM\_WORKSTATION\_SUPPLIED**.

- **K (1 bit):** If set, the domain name is provided (section <u>2.2.1.1</u>).<<u>25></u> An alternate name for this field is **NTLMSSP\_NEGOTIATE\_OEM\_DOMAIN\_SUPPLIED**.
- **J (1 bit):** If set, the connection SHOULD be anonymous. <26>
- **r8 (1 bit):** This bit is unused and SHOULD be zero.<a><27></a>
- H (1 bit): If set, requests usage of the NTLM v1 session security protocol. NTLMSSP\_NEGOTIATE\_NTLM MUST be set in the NEGOTIATE\_MESSAGE to the server and the CHALLENGE\_MESSAGE to the client. An alternate name for this field is NTLMSSP\_NEGOTIATE\_NTLM.
- r9 (1 bit): This bit is unused and MUST be zero.
- **G (1 bit):** If set, requests LAN Manager (LM) session key computation. NTLMSSP\_NEGOTIATE\_LM\_KEY and NTLMSSP\_NEGOTIATE\_EXTENDED\_SESSIONSECURITY are mutually exclusive. If both NTLMSSP\_NEGOTIATE\_LM\_KEY and NTLMSSP\_NEGOTIATE\_EXTENDED\_SESSIONSECURITY are requested, NTLMSSP\_NEGOTIATE\_EXTENDED\_SESSIONSECURITY alone MUST be returned to the client. NTLM v2 authentication session key generation MUST be supported by both the client and the DC in order to be used, and extended session security signing and sealing requires support from the client and the server to be used. An alternate name for this field is **NTLMSSP\_NEGOTIATE\_LM\_KEY**.
- **F (1 bit):** If set, requests connectionless authentication. If NTLMSSP\_NEGOTIATE\_DATAGRAM is set, then NTLMSSP\_NEGOTIATE\_KEY\_EXCH MUST always be set in the AUTHENTICATE\_MESSAGE to the server and the CHALLENGE\_MESSAGE to the client. An alternate name for this field is **NTLMSSP\_NEGOTIATE\_DATAGRAM**.
- **E (1 bit):** If set, requests session key negotiation for message confidentiality. If the client sends NTLMSSP\_NEGOTIATE\_SEAL to the server in the NEGOTIATE\_MESSAGE, the server MUST return NTLMSSP\_NEGOTIATE\_SEAL to the client in the CHALLENGE\_MESSAGE. Clients and servers that set NTLMSSP\_NEGOTIATE\_SEAL SHOULD always set NTLMSSP\_NEGOTIATE\_56 and NTLMSSP\_NEGOTIATE\_128, if they are supported. An alternate name for this field is **NTLMSSP\_NEGOTIATE\_SEAL**.
- **D** (1 bit): If set, requests session key negotiation for message signatures. If the client sends NTLMSSP\_NEGOTIATE\_SIGN to the server in the NEGOTIATE\_MESSAGE, the server MUST return NTLMSSP\_NEGOTIATE\_SIGN to the client in the CHALLENGE\_MESSAGE. An alternate name for this field is **NTLMSSP\_NEGOTIATE\_SIGN**.
- r10 (1 bit): This bit is unused and MUST be zero.
- **C (1 bit):** If set, a **TargetName** field of the **CHALLENGE\_MESSAGE** (section <u>2.2.1.2</u>) MUST be supplied. An alternate name for this field is **NTLMSSP\_REQUEST\_TARGET**.
- **B** (1 bit): If set, requests OEM character set encoding. An alternate name for this field is **NTLM\_NEGOTIATE\_OEM**. See bit A for details.
- **A (1 bit):** If set, requests **Unicode** character set encoding. An alternate name for this field is **NTLMSSP\_NEGOTIATE\_UNICODE**.

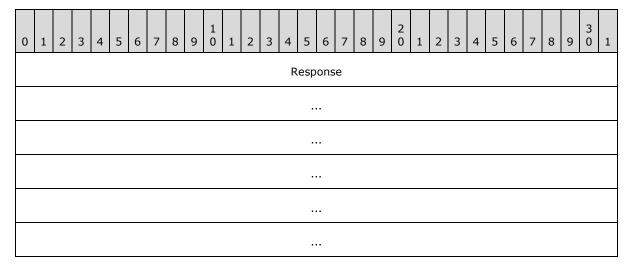
The A and B bits are evaluated together as follows:

- A==1: The choice of character set encoding MUST be Unicode.
- A==0 and B==1: The choice of character set encoding MUST be OEM.

■ A==0 and B==0: The protocol MUST return SEC\_E\_INVALID\_TOKEN.

# 2.2.2.6 NTLM v1 Response: NTLM\_RESPONSE

The NTLM\_RESPONSE structure defines the NTLM v1 authentication **NtChallengeResponse** in the <u>AUTHENTICATE MESSAGE</u>. This response is only used when NTLM v1 authentication is configured.



**Response (24 bytes):** A 24-byte array of unsigned char that contains the client's **NtChallengeResponse** (section <u>3.3.1</u>).

# 2.2.2.7 NTLM v2: NTLMv2\_CLIENT\_CHALLENGE

The NTLMv2\_CLIENT\_CHALLENGE structure defines the client challenge in the <u>AUTHENTICATE MESSAGE</u>. This structure is used only when NTLM v2 authentication is configured.

0	1	2	3	4	5	6	7	8	9	1	1	2	3	4	5	6	7	8	9	2	1	2	3	4	5	6	7	8	9	3	1
RespType									HiRespType								Reserved1														
	Reserved2																														
	TimeStamp																														
													Cha	ller	ngel	ror	nCli	ent													
														Re	eser	vec	13														
													A۱	/Pai	rs (	var	iabl	e)													

...

**RespType (1 byte):** An 8-bit unsigned char that contains the current version of the challenge response type. This field MUST be 0x01.

**HiRespType (1 byte):** An 8-bit unsigned char that contains the maximum supported version of the challenge response type. This field MUST be 0x01.

**Reserved1 (2 bytes):** A 16-bit unsigned integer that SHOULD be 0x0000 and MUST be ignored on receipt.

**Reserved2 (4 bytes):** A 32-bit unsigned integer that SHOULD be 0x00000000 and MUST be ignored on receipt.

**TimeStamp (8 bytes):** A 64-bit unsigned integer that contains the current system time, represented as the number of 100 nanosecond ticks elapsed since midnight of January 1, 1601 (UTC).

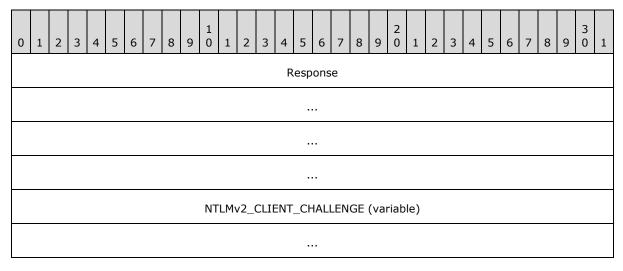
**ChallengeFromClient (8 bytes):** An 8-byte array of unsigned char that contains the client's **ClientChallenge** (section 3.1.5.1.2).

**Reserved3 (4 bytes):** A 32-bit unsigned integer that SHOULD be 0x00000000 and MUST be ignored on receipt.

**AvPairs (variable):** A byte array that contains a sequence of <u>AV\_PAIR</u> structures (section <u>2.2.2.1</u>). The sequence contains the server-naming context and is terminated by an AV\_PAIR structure with an **AvId** field of MsvAvEOL.

# 2.2.2.8 NTLM2 V2 Response: NTLMv2\_RESPONSE

The NTLMv2\_RESPONSE structure defines the NTLMv2 authentication NtChallengeResponse in the AUTHENTICATE MESSAGE. This response is used only when NTLMv2 authentication is configured.



**Response (16 bytes):** A 16-byte array of unsigned char that contains the client's NT challenge-response as defined in section <u>3.3.2</u>. Response corresponds to the NTProofStr variable from section <u>3.3.2</u>.

**NTLMv2\_CLIENT\_CHALLENGE (variable):** A variable-length byte array that contains the ClientChallenge as defined in section <u>3.3.2</u>. ChallengeFromClient corresponds to the temp variable from section <u>3.3.2</u>.

# 2.2.2.9 NTLMSSP\_MESSAGE\_SIGNATURE

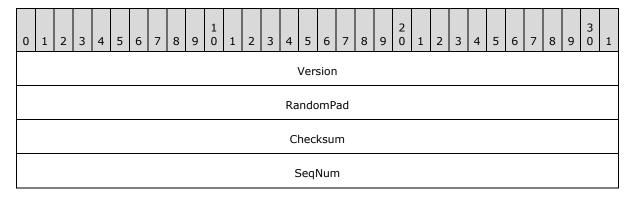
The NTLMSSP\_MESSAGE\_SIGNATURE structure (section <u>3.4.4</u>), specifies the signature block used for application message integrity and confidentiality. This structure is then passed back to the application, which embeds it within the application protocol messages, along with the NTLM-encrypted or integrity-protected application message data.

This structure MUST take one of the two following forms, depending on whether the NTLMSSP\_NEGOTIATE\_EXTENDED\_SESSIONSECURITY flag is negotiated:

- NTLMSSP MESSAGE SIGNATURE
- NTLMSSP MESSAGE SIGNATURE for Extended Session Security

# 2.2.2.9.1 NTLMSSP\_MESSAGE\_SIGNATURE

This version of the NTLMSSP\_MESSAGE\_SIGNATURE structure MUST be used when the NTLMSSP\_NEGOTIATE\_EXTENDED\_SESSIONSECURITY flag is not negotiated.



**Version (4 bytes):** A 32-bit unsigned integer that contains the signature version. This field MUST be 0x00000001.

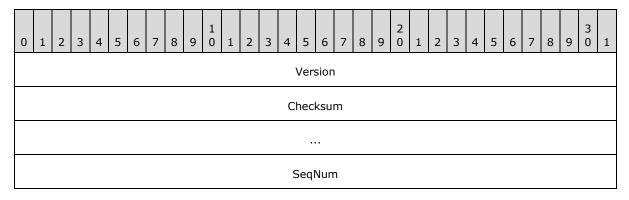
RandomPad (4 bytes): A 4-byte array that contains the random pad for the message.

**Checksum (4 bytes):** A 4-byte array that contains the **checksum** for the message.

**SeqNum (4 bytes):** A 32-bit unsigned integer that contains the NTLM **sequence number** for this application message.

### 2.2.2.9.2 NTLMSSP\_MESSAGE\_SIGNATURE for Extended Session Security

This version of the NTLMSSP\_MESSAGE\_SIGNATURE structure MUST be used when the NTLMSSP\_NEGOTIATE\_EXTENDED\_SESSIONSECURITY flag is negotiated.



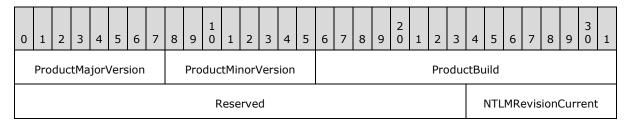
**Version (4 bytes):** A 32-bit unsigned integer that contains the signature version. This field MUST be 0x00000001.

**Checksum (8 bytes):** An 8-byte array that contains the checksum for the message.

**SeqNum (4 bytes):** A 32-bit unsigned integer that contains the NTLM sequence number for this application message.

### 2.2.2.10 **VERSION**

The VERSION structure contains Windows version information that SHOULD be ignored. This structure is used for debugging purposes only and its value does not affect NTLM message processing. It is present in the <a href="NEGOTIATE\_MESSAGE">NEGOTIATE\_MESSAGE</a>, CHALLENGE MESSAGE, and AUTHENTICATE MESSAGE messages only if NTLMSSP\_NEGOTIATE\_VERSION is negotiated.<a href="Message">NEGOTIATE\_VERSION</a> is negotiated.</a>



**ProductMajorVersion (1 byte):** An 8-bit unsigned integer that contains the major version number of the Windows operating system in use. This field SHOULD contain one of the following values:<a href="mailto:</a>

Value	Meaning
WINDOWS_MAJOR_VERSION_5 0x05	The major version of the Windows operating system is 0x05.
WINDOWS_MAJOR_VERSION_6 0x06	The major version of the Windows operating system is 0x06.

**ProductMinorVersion (1 byte):** An 8-bit unsigned integer that contains the minor version number of the Windows operating system in use. This field SHOULD contain one of the following values: <30>

Value	Meaning
WINDOWS_MINOR_VERSION_0 0x00	The minor version of the Windows operating system is 0x00.
WINDOWS_MINOR_VERSION_1 0x01	The minor version of the Windows operating system is 0x01.
WINDOWS_MINOR_VERSION_2 0x02	The minor version of the Windows operating system is 0x02.
WINDOWS_MINOR_VERSION_3 0x03	The minor version of the Windows operating system is 0x03.

**ProductBuild (2 bytes):** A 16-bit unsigned integer that contains the build number of the Windows operating system in use. This field SHOULD be set to a 16-bit quantity that identifies the operating system build number.

**Reserved (3 bytes):** A 24-bit data area that SHOULD be set to zero and MUST be ignored by the recipient.

**NTLMRevisionCurrent (1 byte):** An 8-bit unsigned integer that contains a value indicating the current revision of the NTLMSSP in use. This field SHOULD contain the following value:

Value	Meaning
NTLMSSP_REVISION_W2K3 0x0F	Version 15 of the NTLMSSP is in use.

## 3 Protocol Details

The following sections offer a detailed specification of the NTLM message computation:

- Sections 3.1.5 and 3.2.5 specify how the client and server compute messages and respond to messages.
- Section 3.3 specifies how the response computation is calculated, depending on whether NTLM v1 or NTLM v2 is used. This includes the ComputeResponse function, as well as the NTOWF() and LMOWF() functions, which are used by the ComputeResponse function.
- Section 3.4 specifies how message integrity and message confidentiality are provided, including a
  detailed specification of the algorithms used to calculate the signing and sealing keys.

The Cryptographic Operations Reference in section  $\underline{6}$  defines the cryptographic primitives used in this section.

# 3.1 Client Details

#### 3.1.1 Abstract Data Model

The following sections specify variables that are internal to the client and are maintained across the NTLM authentication sequence.

### 3.1.1.1 Variables Internal to the Protocol

**ClientConfigFlags**: The set of client configuration flags (section 2.2.2.5) that specify the full set of capabilities of the client.

**ExportedSessionKey**: A 128-bit (16-byte) session key used to derive ClientSigningKey, ClientSealingKey, ServerSealingKey, and ServerSigningKey.

**NegFig:** The set of configuration flags (section <u>2.2.2.5</u>) that specifies the negotiated capabilities of the client and server for the current NTLM session.

**User**: A string that indicates the name of the user.

**UserDom**: A string that indicates the name of the user's domain.

The following NTLM configuration variables are internal to the client and impact all authenticated sessions:

**NoLMResponseNTLMv1**: A Boolean setting that controls using the NTLM response for the LM response to the server challenge when NTLMv1 authentication is used.<a><31></a>

**ClientBlocked**: A Boolean setting that disables the client from sending NTLM authenticate messages, as defined in section 2.2.1.3.<32>

ClientBlockExceptions: A list of server names that can use NTLM authentication. <33>

**ClientRequire128bitEncryption**: A Boolean setting that requires the client to use 128-bit encryption. <34>

The following variables are internal to the client and are maintained for the entire length of the authenticated session:

**MaxLifetime**: An integer that indicates the maximum lifetime for challenge/response pairs. <35>

**ClientSigningKey**: The signing key used by the client to sign messages and used by the server to verify signed client messages. It is generated after the client is authenticated by the server and is not passed over the wire.

**ClientSealingKey**: The sealing key used by the client to seal messages and used by the server to unseal client messages. It is generated after the client is authenticated by the server and is not passed over the wire.

**SeqNum**: A 4-byte sequence number (section <u>3.4.4</u>).

**ServerSealingKey**: The sealing key used by the server to seal messages and used by the client to unseal server messages. It is generated after the client is authenticated by the server and is not passed over the wire.

**ServerSigningKey**: The signing key used by the server to sign messages and used by the client to verify signed server messages. It is generated after the client is authenticated by the server and is not passed over the wire.

## 3.1.1.2 Variables Exposed to the Application

The following parameters are provided by the application to the NTLM client. These logical parameters can influence various protocol-defined flags.  $\leq$  36>

**Note** The following variables are logical, abstract parameters that an implementation MUST maintain and expose to provide the proper level of **service**. How these variables are maintained and exposed is up to the implementation.

**Integrity:** A Boolean setting that indicates that the caller requests that messages be signed so that they cannot be tampered with while in transit. Setting this flag results in the NTLMSSP\_NEGOTIATE\_SIGN flag being set in the **NegotiateFlags** field of the NTLM NEGOTIATE\_MESSAGE.

**Replay Detect:** A Boolean setting that indicates that the caller requests that messages be signed so that they cannot be replayed. Setting this flag results in the NTLMSSP\_NEGOTIATE\_SIGN flag being set in the **NegotiateFlags** field of the NTLM NEGOTIATE MESSAGE.

**Sequence Detect:** A Boolean setting that indicates that the caller requests that messages be signed so that they cannot be sent out of order. Setting this flag results in the NTLMSSP\_NEGOTIATE\_SIGN flag being set in the **NegotiateFlags** field of the NTLM NEGOTIATE MESSAGE.

**Confidentiality:** A Boolean setting that indicates that the caller requests that messages be encrypted so that they cannot be read while in transit. If the Confidentiality option is selected by the client, NTLM performs a bitwise OR operation with the following NTLM Negotiate Flags into the **ClientConfigFlags**. (The ClientConfigFlags indicate which features the client host supports.)

```
NTLMSSP_NEGOTIATE_SEAL
NTLMSSP_NEGOTIATE_KEY_EXCH
NTLMSSP_NEGOTIATE_LM_KEY
NTLMSSP_NEGOTIATE_EXTENDED_SESSIONSECURITY
```

**Datagram:** A Boolean setting that indicates that the connectionless mode of NTLM is to be selected. If the Datagram option is selected by the client, then connectionless mode is used and NTLM

performs a bitwise OR operation with the following NTLM Negotiate Flag into the **ClientConfigFlags**.

NTLMSSP NEGOTIATE DATAGRAM

**Identify:** A Boolean setting that indicates that the caller wants the server to know the identity of the caller, but that the server not be allowed to impersonate the caller to resources on that system. Setting this flag results in the NTLMSSP\_NEGOTIATE\_IDENTIFY flag being set. Indicates that the GSS\_C\_IDENTIFY\_FLAG flag was set in the GSS\_Init\_sec\_context call, as discussed in <a href="mailto:IRFC4757">[RFC4757]</a> section 7.1, and results in the GSS\_C\_IDENTIFY\_FLAG flag set in the authenticator's **checksum** field ([RFC4757] section 7.1).

The following variables are used by applications for channel binding token support:

**ClientSuppliedTargetName**: Service principal name (SPN) of the service to which the client wishes to authenticate. This value is optional. <37>

**ClientChannelBindingsUnhashed**: An octet string provided by the application used for channel binding. This value is optional. <38>

### **3.1.2 Timers**

None.

### 3.1.3 Initialization

None.

## 3.1.4 Higher-Layer Triggered Events

The application initiates NTLM authentication through the **Security Support Provider Interface (SSPI)**, the Microsoft implementation of GSS-API [RFC2743]. NTLM does not support RFC 2743 token framing (section 3.1 [RFC2743]).

GSS\_Init\_sec\_context

The client application calls GSS\_Init\_sec\_context() to establish a security context with the server application.

If the ClientBlocked == TRUE and targ\_name ([RFC2743] section 2.2.1) does not equal any of the **ClientBlockExceptions** server names, then the NTLM client MUST return STATUS NOT\_SUPPORTED to the client application.<a href="mailto:square: 40"><40</a>

NTLM has no requirements on which flags are used and will simply honor what was requested by the application or protocol. For an example of such a protocol specification, see [MS-RPCE] section 3.3.1.5.2.2. The application will send the NEGOTIATE\_MESSAGE (section  $\underline{2.2.1.1}$ ) to the server application.

When the client application receives the CHALLENGE\_MESSAGE (section  $\underline{2.2.1.2}$ ) from the server application, the client application will call GSS\_Init\_sec\_context() with the CHALLENGE\_MESSAGE as input. The client application will send the AUTHENTICATE\_MESSAGE (section  $\underline{2.2.1.3}$ ) to the server application.

GSS\_Wrap

Once the security context is established, the client application can call GSS\_WrapEx() (section 3.4.6) to encrypt messages.

GSS Unwrap

Once the security context is established, the client application can call GSS\_UnwrapEx() (section 3.4.7) to decrypt messages that were encrypted by GSS\_WrapEx.

GSS GetMIC

Once the security context is established, the client application can call GSS\_GetMICEx() (section 3.4.8) to sign messages, producing an NTLMSSP\_MESSAGE\_SIGNATURE structure (section 2.2.2.9).

GSS VerifyMIC

Once the security context is established, the client application can call GSS\_VerifyMICEx() (section 3.4.9) to verify a signature produced by GSS\_GetMICEx().

## 3.1.5 Message Processing Events and Sequencing Rules

This section specifies how the client processes and returns messages. As discussed earlier, the message transport is provided by the application that is using NTLM.

#### 3.1.5.1 Connection-Oriented

Message processing on the client takes place in the following two cases:

- When the application initiates authentication and the client then sends a NEGOTIATE MESSAGE.
- When the client receives a <u>CHALLENGE MESSAGE</u> from the server and then sends back an <u>AUTHENTICATE MESSAGE</u>.

These two cases are described in the following sections.

When encryption is desired, the stream cipher RC4 is used. The key for RC4 is established at the start of the session for an instance of RC4 dedicated to that session. RC4 then continues to generate key stream in order over all messages of the session, without rekeying.

The pseudocode RC4(handle, message) is defined as the bytes of the message XORed with bytes of the RC4 key stream, using the current state of the session's RC4 internal key state. When the session is torn down, the key structure is destroyed.

The pseudocode RC4K(key,message) is defined as a one-time instance of RC4 whose key is initialized to key, after which RC4 is applied to the message. On completion of this operation, the internal key state is destroyed.

### 3.1.5.1.1 Client Initiates the NEGOTIATE\_MESSAGE

When the client application initiates the exchange through SSPI, the NTLM client sends the <a href="NEGOTIATE MESSAGE">NEGOTIATE MESSAGE</a> to the server, which is embedded in an application protocol message, and encoded according to that application protocol.

If ClientBlocked == TRUE and targ\_name ([RFC2743] section 2.2.1) does not equal any of the **ClientBlockExceptions** server names, then the NTLM client MUST return STATUS\_NOT\_SUPPORTED to the client application.<a href="mailto:square: 41"><41></a>

The client prepares a NEGOTIATE\_MESSAGE and sets the following fields:

- The Signature field is set to the string, "NTLMSSP".
- The **MessageType** field is set to NtLmNegotiate.

The client sets the following configuration flags in the **NegotiateFlags** field of the NEGOTIATE\_MESSAGE:

- NTLMSSP\_REQUEST\_TARGET
- NTLMSSP\_NEGOTIATE\_NTLM
- NTLMSSP\_NEGOTIATE\_ALWAYS\_SIGN
- NTLMSSP\_NEGOTIATE\_UNICODE

If LM authentication is not being used, then the client sets the following configuration flag in the **NegotiateFlags** field of the NEGOTIATE MESSAGE:

NTLMSSP\_NEGOTIATE\_EXTENDED\_SESSIONSECURITY

In addition, the client sets the flags specified by the application in the **NegotiateFlags** field in addition to the initialized flags.

If the NTLMSSP\_NEGOTIATE\_VERSION flag is set by the client application, the **Version** field MUST be set to the current version (section <u>2.2.2.10</u>), the **DomainName** field MUST be set to a zero-length string, and the **Workstation** field MUST be set to a zero-length string.

### 3.1.5.1.2 Client Receives a CHALLENGE\_MESSAGE from the Server

When the client receives a <u>CHALLENGE MESSAGE</u> from the server, it MUST determine if the features selected by the server are strong enough for the client authentication policy. If not, the client MUST return an error to the calling application. Otherwise, the client responds with an <u>AUTHENTICATE MESSAGE</u> message.

If ClientRequire128bitEncryption == TRUE, then if 128-bit encryption is not negotiated, then the client MUST return SEC\_E\_UNSUPPORTED\_FUNCTION to the application.

The client processes the CHALLENGE\_MESSAGE and constructs an AUTHENTICATE\_MESSAGE per the following pseudocode where all strings are encoded as RPC\_UNICODE\_STRING (<a href="MS-DTYP">[MS-DTYP]</a> section 2.3.10):

```
    Input:

            ClientConfigFlags, User, and UserDom - Defined in section 3.1.1.
            NbMachineName - The NETBIOS machine name of the server.
            An NTLM NEGOTIATE MESSAGE whose fields are defined in section 2.2.1.2.
            An NTLM CHALLENGE MESSAGE whose message fields are defined in section 2.2.1.2.
            An NTLM AUTHENTICATE MESSAGE whose message fields are defined in section 2.2.1.3 with MIC field set to 0.
            OPTIONAL ClientSuppliedTargetName - Defined in section 3.1.1.2
            OPTIONAL ClientChannelBindingUnhashed - Defined in section 3.1.1.2
```

44 / 99

[MS-NLMP] — v20131025 NT LAN Manager (NTLM) Authentication Protocol

Copyright © 2013 Microsoft Corporation.

```
-- Output:
-- ClientHandle - The handle to a key state structure corresponding
    to the current state of the ClientSealingKey
    ServerHandle - The handle to a key state structure corresponding
    to the current state of the ServerSealingKey
    An NTLM AUTHENTICATE MESSAGE whose message fields are defined in
    section 2.2.1.3.
   The following NTLM keys generated by the client are defined in
    section 3.1.1:
    ExportedSessionKey, ClientSigningKey, ClientSealingKey,
    ServerSigningKey, and ServerSealingKey.
-- Temporary variables that do not pass over the wire are defined
  below:
    KeyExchangeKey, ResponseKeyNT, ResponseKeyLM, SessionBaseKey -
    Temporary variables used to store 128-bit keys.
-- Time - Temporary variable used to hold the 64-bit time.
-- MIC - message integrity for the NTLM NEGOTIATE MESSAGE,
    CHALLENGE MESSAGE and AUTHENTICATE MESSAGE
-- Functions used:
-- NTOWFv1, LMOWFv1, NTOWFv2, LMOWFv2, ComputeResponse - Defined in
    section 3.3
    KXKEY, SIGNKEY, SEALKEY - Defined in sections 3.4.5, 3.4.6,
    and 3.4.7
    Currenttime, NIL, NONCE - Defined in section 6.
```

### Fields MUST be set as follows:

- ChallengeFromClient (section <u>2.2.2.4</u>) to an 8-byte nonce.
- UserName to User.
- DomainName to UserDom.
- **Signature** to the string "NTLMSSP".
- MessageType to NtLmAuthenticate.

If the NTLMSSP\_NEGOTIATE\_VERSION flag is set by the client application, the **Version** field MUST be set to the current version (section  $\underline{2.2.2.10}$ ), and the **Workstation** field MUST be set to NbMachineName.

If NTLM v2 authentication is used, the client SHOULD send the timestamp in the CHALLENGE\_MESSAGE.  $\leq$ 42 $\geq$ 

```
If there exists a CHALLENGE_MESSAGE.NTLMv2_CLIENT_CHALLENGE.AvId ==
MsvAvTimestamp
    Set Time to CHALLENGE_MESSAGE.TargetInfo.Value of that AVPair
Else
    Set Time to Currenttime
Endif
```

If NTLM v2 authentication is used and the CHALLENGE\_MESSAGE does not contain both MsvAvNbComputerName and MsvAvNbDomainName AVPairs and either Integrity is TRUE or Confidentiality is TRUE, then return STATUS\_LOGON\_FAILURE.

If NTLM v2 authentication is used and the CHALLENGE\_MESSAGE contains a TargetInfo field, the client SHOULD NOT send the LmChallengeResponse and SHOULD set the LmChallengeResponseLen and LmChallengeResponseMaxLen fields in the AUTHENTICATE\_MESSAGE to zero. <43>

Response keys are computed using the ComputeResponse() function, as specified in section 3.3.

```
Set AUTHENTICATE MESSAGE.NtChallengeResponse,
  AUTHENTICATE MESSAGE.LmChallengeResponse, SessionBaseKey to
ComputeResponse (CHALLENGE MESSAGE.NegotiateFlags, ResponseKeyNT,
  ResponseKeyLM, CHALLENGE MESSAGE.ServerChallenge,
   AUTHENTICATE MESSAGE.ClientChallenge, Time,
  CHALLENGE MESSAGE. TargetInfo)
Set KeyExchangeKey to KXKEY (SessionBaseKey, LmChallengeResponse,
   CHALLENGE MESSAGE.ServerChallenge)
If (NTLMSSP NEGOTIATE KEY EXCH bit is set in
CHALLENGE MESSAGE.NegotiateFlags )
     Set ExportedSessionKey to NONCE(16)
     Set AUTHENTICATE MESSAGE. EncryptedRandomSessionKey to
    RC4K(KeyExchangeKey, ExportedSessionKey)
    Set ExportedSessionKey to KeyExchangeKey
    Set AUTHENTICATE MESSAGE. EncryptedRandomSessionKey to NIL
Endif
Set ClientSigningKey to SIGNKEY(NegFlg, ExportedSessionKey, "Client")
Set ServerSigningKey to SIGNKEY(NegFlg, ExportedSessionKey, "Server")
Set ClientSealingKey to SEALKEY(NegFlg, ExportedSessionKey, "Client")
Set ServerSealingKey to SEALKEY(NegFlg, ExportedSessionKey, "Server")
RC4Init(ClientHandle, ClientSealingKey)
RC4Init(ServerHandle, ServerSealingKey)
Set MIC to HMAC MD5 (ExportedSessionKey, ConcatenationOf(
  NEGOTIATE MESSAGE, CHALLENGE MESSAGE, AUTHENTICATE MESSAGE))Set AUTHENTICATE MESSAGE.MIC
to MIC
```

If the CHALLENGE\_MESSAGE **TargetInfo** field (section <u>2.2.1.2</u>) has an MsvAvTimestamp present, the client SHOULD provide a MIC:<a href="mailto:s44"><a href=mailto:s44"><a href=mailto:s44"><a href=mailto:s44"><a href=mai

- If there is an AV PAIR structure (section 2.2.2.1) with the AvId field set to MsvAvFlags,
  - then in the **Value** field, set bit 0x2 to 1.
  - else add an AV\_PAIR structure (section <u>2.2.2.1</u>) and set the **AvId** field to MsvAvFlags and the **Value** field bit 0x2 to 1.
- Populate the MIC field with the MIC.

The client SHOULD send the channel binding AV\_PAIR <45>:

46 / 99

[MS-NLMP] — v20131025 NT LAN Manager (NTLM) Authentication Protocol

Copyright © 2013 Microsoft Corporation.

- If the CHALLENGE MESSAGE contains a TargetInfo field (section 2.2.1.2)
  - If the ClientChannelBindingsUnhashed (section 3.1.1.2) is not NULL
    - Add an AV\_PAIR structure (section <u>2.2.2.1</u>) and set the **AvId** field to MsvAvChannelBindings and the **Value** field to MD5\_HASH(ClientChannelBindingsUnhashed).
    - Else add an AV\_PAIR structure (section 2.2.2.1) and set the AvId field to MsvAvChannelBindings and the Value field to Z(16).
  - If ClientSuppliedTargetName (section 3.1.1.2) is not NULL
    - Add an AV\_PAIR structure (section 2.2.2.1) and set the AvId field to MsvAvTargetName and the Value field to ClientSuppliedTargetName without terminating NULL. If UnverifiedTargetName (section 3.1.1.2) is TRUE, then in AvId field = MsvAvFlags set 0x00000004 bit.<46>
    - Else add an AV\_PAIR structure (section <u>2.2.2.1</u>) and set the **AvId** field to MsvAvTargetName and the **Value** field to an empty string without terminating NULL.

When this process is complete, the client MUST send the AUTHENTICATE\_MESSAGE to the server, embedded in an application protocol message, and encoded as specified by that application protocol.

### 3.1.5.2 Connectionless

The client action for connectionless NTLM authentication is similar to that of connection-oriented authentication (section <u>3.1.5.1</u>). However, the first message sent in connectionless authentication is the <u>CHALLENGE MESSAGE</u> from the server to the client; there is no client-initiated <u>NEGOTIATE MESSAGE</u> as in the connection-oriented authentication.

The message processing for connectionless NTLM authentication  $\leq$  47> is as specified in the following sections.

# 3.1.5.2.1 Client Receives a CHALLENGE\_MESSAGE

When the client receives a <u>CHALLENGE MESSAGE</u>, it MUST produce a challenge response and an encrypted session key. The client MUST send the negotiated features (flags), the user name, the user's domain, the client part of the challenge, the challenge response, and the encrypted session key to the server. This message is sent to the server as an <u>AUTHENTICATE MESSAGE</u>.

If the ClientBlocked == TRUE and targ\_name ([RFC2743] section 2.2.1) does not equal any of the **ClientBlockExceptions** server names, then the NTLM client MUST return STATUS\_NOT\_SUPPORTED to the client application. <48>

If NTLM v2 authentication is used and the CHALLENGE\_MESSAGE contains a **TargetInfo** field, the client SHOULD NOT send the **LmChallengeResponse** field and SHOULD set the **LmChallengeResponseLen** and **LmChallenResponseMaxLen** fields in the AUTHENTICATE\_MESSAGE to zero.<a href="mailto:</a>

If NTLM v2 authentication is used, the client SHOULD send the timestamp in the AUTHENTICATE\_MESSAGE. <50>

```
If there exists a CHALLENGE_MESSAGE.NTLMv2_CLIENT_CHALLENGE.AvId == MsvAvTimestamp

Set Time to CHALLENGE_MESSAGE.TargetInfo.Value of the AVPair
```

```
ELSE
Set Time to Currenttime
Endif
```

If the CHALLENGE\_MESSAGE **TargetInfo** field (section 2.2.1.2) has an MsvAvTimestamp present, the client SHOULD provide a MIC<51>:

- If there is an <u>AV\_PAIR</u> structure (section <u>2.2.2.1</u>) with the **AvId** field set to MsvAvFlags,
  - then in the **Value** field, set bit 0x2 to 1.
  - else add an AV\_PAIR structure (section <u>2.2.2.1</u>) and set the **AvId** field to MsvAvFlags and the Value field bit 0x2 to 1.
- Populate the MIC field with the MIC, where

The client SHOULD send the channel binding AV\_PAIR<52>:

- If the CHALLENGE\_MESSAGE contains a TargetInfo field (section 2.2.1.2)
  - If the ClientChannelBindingsUnhashed (section 3.1.1.2) is not NULL
    - Add an AV\_PAIR structure (section <u>2.2.2.1</u>) and set the **AvId** field to MsvAvChannelBindings and the **Value** field to MD5 HASH(ClientChannelBindingsUnhashed).
    - Else add an AV\_PAIR structure (section 2.2.2.1) and set the AvId field to MsvAvChannelBindings and the Value field to Z(16).
  - If ClientSuppliedTargetName (section 3.1.1.2) is not NULL
    - Add an AV\_PAIR structure (section 2.2.2.1) and set the AvId field to MsvAvTargetName and the Value field to ClientSuppliedTargetName without terminating NULL. If UnverifiedTargetName (section 3.1.1.2) is TRUE, then in AvId field = MsvAvFlags set 0x00000004 bit.<53>
    - Else add an AV\_PAIR structure (section 2.2.2.1) and set the AvId field to MsvAvTargetName and the Value field to an empty string without terminating NULL.

When this process is complete, the client MUST send the AUTHENTICATE\_MESSAGE to the server, embedded in an application protocol message, and encoded as specified by that application protocol.

### 3.1.6 Timer Events

None.

# 3.1.7 Other Local Events

None.

48 / 99

### 3.2 Server Details

### 3.2.1 Abstract Data Model

The following sections specify variables that are internal to the server and are maintained across the NTLM authentication sequence.

#### 3.2.1.1 Variables Internal to the Protocol

The server maintains all of the variables that the client does (section 3.1.1.1) except the **ClientConfigFlags**.

Additionally, the server maintains the following:

**CfgFlg**: The set of server configuration flags (section <u>2.2.2.5</u>) that specify the full set of capabilities of the server.

**DnsDomainName**: A string that indicates the fully qualified domain name (FQDN (2)) of the server's domain.

**DnsForestName**: A string that indicates the FQDN (2) of the server's forest.

**DnsMachineName**: A string that indicates the FQDN (1) of the server.

NbDomainName: A string that indicates the NetBIOS name of the server's domain.

**NbMachineName**: A string that indicates the NetBIOS machine name of the server.

The following NTLM server configuration variables are internal to the client and impact all authenticated sessions:

**ServerBlock**: A Boolean setting that disables the server from generating challenges and responding to NTLM NEGOTIATE messages.<54>

**ServerRequire128bitEncryption**: A Boolean setting that requires the server to use 128-bit encryption. <55>

#### 3.2.1.2 Variables Exposed to the Application

The server also maintains the ClientSuppliedTargetName variable (section 3.1.1.2).

The following parameters are provided by the application to the NTLM server:

**Datagram:** A Boolean setting which indicates that the connectionless mode of NTLM is to be used. If the Datagram option is selected by the server, connectionless mode is used, and NTLM performs a bitwise OR operation with the following NTLM Negotiate bit flags into the CfgFlg internal variable:

NTLMSSP NEGOTIATE DATAGRAM.

**ServerChannelBindingsUnhashed**: An octet string provided by the application used for channel binding. This value is optional.  $\leq 56 \geq$ 

 $\label{eq:application} \textbf{ApplicationRequiresCBT} : A Boolean setting which indicates the application requires channel binding. $$ $$ $<57>$$$ 

### **3.2.2 Timers**

None.

### 3.2.3 Initialization

The sequence number is set to zero.

# 3.2.4 Higher-Layer Triggered Events

The application server initiates NTLM authentication through the SSPI, the Microsoft implementation of GSS-API [RFC2743].

GSS Accept sec context

The server application calls GSS\_Accept\_sec\_context() to establish a security context with the client. NTLM has no requirements on which flags are used and will simply honor what was requested by the application or protocol. For an example of such a protocol specification, see <a href="MS-RPCE">[MS-RPCE]</a> section 3.3.1.5.2.2. The server application will send the CHALLENGE\_MESSAGE (section 2.2.1.2) to the client application.

GSS\_Wrap

After the security context is established, the server application can call GSS\_WrapEx() (section 3.4.6) to encrypt messages.

GSS\_Unwrap

Once the security context is established, the server application can call GSS\_UnwrapEx() (section 3.4.7) to decrypt messages that were encrypted by GSS\_WrapEx.

GSS GetMIC

Once the security context is established, the server application can call GSS\_GetMICEx() (section 3.4.8) to sign messages, producing an NTLMSSP\_MESSAGE\_SIGNATURE structure whose fields are defined in section 2.2.2.9.

GSS\_VerifyMIC

Once the security context is established, the server application can call GSS\_VerifyMICEx() (section 3.4.9) to verify a signature produced by GSS\_GetMICEx().

#### 3.2.5 Message Processing Events and Sequencing Rules

The server-side processing of messages can happen in response to two different messages from the client:

- The server receives a <u>NEGOTIATE MESSAGE</u> from the client (the server responds with a CHALLENGE MESSAGE).
- The server receives an <u>AUTHENTICATE MESSAGE</u> from the client (the server verifies the client's authentication information that is embedded in the message).

## 3.2.5.1 Connection-Oriented

Message processing on the server takes place in the following two cases:

50 / 99

[MS-NLMP] — v20131025 NT LAN Manager (NTLM) Authentication Protocol

Copyright © 2013 Microsoft Corporation.

- Upon receipt of the embedded <u>NEGOTIATE MESSAGE</u>, the server extracts and decodes the NEGOTIATE MESSAGE.
- Upon receipt of the embedded <u>AUTHENTICATE MESSAGE</u>, the server extracts and decodes the AUTHENTICATE\_MESSAGE.

These two cases are described in the following sections.

## 3.2.5.1.1 Server Receives a NEGOTIATE MESSAGE from the Client

Upon receipt of the embedded <u>NEGOTIATE\_MESSAGE</u>, the server MUST extract and decode the NEGOTIATE MESSAGE.

If **ServerBlock** == TRUE, then the server MUST return STATUS\_NOT\_SUPPORTED. <58>

If the security features selected by the client are not strong enough for the server security policy, the server MUST return an error to the calling application. Otherwise, the server MUST respond with a <a href="CHALLENGE\_MESSAGE">CHALLENGE\_MESSAGE</a> message. This includes the negotiated features and a 64-bit (8-byte) nonce value for the ServerChallenge value. The nonce is a pseudo-random number generated by the server and intended for one-time use. The flags returned as part of the CHALLENGE\_MESSAGE in this step indicate which variant the server wants to use and whether the server's domain name or machine name are present in the **TargetName** field.

If ServerRequire128bitEncryption == TRUE, then if 128-bit encryption is not negotiated then the server MUST return SEC\_E\_UNSUPPORTED\_FUNCTION to the application.

The server processes the NEGOTIATE\_MESSAGE and constructs a CHALLENGE\_MESSAGE per the following pseudocode where all strings are encoded as RPC\_UNICODE\_STRING ([MS-DTYP] section 2.3.10).

```
-- Input:
-- CfgFlg - Defined in section 3.2.1.
-- An NTLM NEGOTIATE_MESSAGE whose message fields are defined in section 2.2.1.1.
-- Output:
-- An NTLM CHALLENGE_MESSAGE whose message fields are defined in section 2.2.1.2.
-- Functions used:
-- AddAVPair(), NIL, NONCE - Defined in section 6.
```

The server SHOULD return only the capabilities it supports. For example, if a newer client requests capability X and the server only supports capabilities A-U, inclusive, then the server does not return capability X. The CHALLENGE\_MESSAGE**NegotiateFlags** field SHOULD<59> be set to the following:

- All the flags set in CfgFlg (section 3.2.1.1)
- The supported flags requested in the NEGOTIATE\_MESSAGE.NegotiateFlags field
- NTLMSSP\_REQUEST\_TARGET
- NTLMSSP\_NEGOTIATE\_NTLM
- NTLMSSP\_NEGOTIATE\_ALWAYS\_SIGN

The **Signature** field MUST be set to the string, "NTLMSSP". The **MessageType** field MUST be set to 0x00000002, indicating a message type of NtLmChallenge. The **ServerChallenge** field MUST be set to an 8-byte nonce.

If the NTLMSSP\_NEGOTIATE\_VERSION flag is set, the **Version** field MUST be set to the current version (section 2.2.2.10).

```
If (NTLMSSP NEGOTIATE UNICODE is set in NEGOTIATE.NegotiateFlags)
     Set the NTLMSSP NEGOTIATE UNICODE flag in
     CHALLENGE MESSAGE.NegotiateFlags
ElseIf (NTLMSSP NEGOTIATE OEM flag is set in NEGOTIATE.NegotiateFlag)
    Set the NTLMSSP NEGOTIATE OEM flag in
     CHALLENGE MESSAGE.NegotiateFlags
EndIf
If (NTLMSSP NEGOTIATE EXTENDED SESSIONSECURITY flag is set in
NEGOTIATE.NegotiateFlags)
     Set the NTLMSSP NEGOTIATE EXTENDED SESSIONSECURITY flag in
    CHALLENGE MESSAGE.NegotiateFlags
ElseIf (NTLMSSP NEGOTIATE LM KEY flag is set in NEGOTIATE.NegotiateFlag)
     Set the NTLMSSP NEGOTIATE LM KEY flag in
     CHALLENGE MESSAGE.NegotiateFlags
EndIf
If (Server is domain joined)
      Set CHALLENGE MESSAGE. TargetName to NbDomainName
      Set the NTLMSSP TARGET TYPE DOMAIN flag in
     CHALLENGE MESSAGE.NegotiateFlags
Else
      Set CHALLENGE MESSAGE. TargetName to NbMachineName
      Set the NTLMSSP TARGET TYPE SERVER flag in
     CHALLENGE MESSAGE.NegotiateFlags
EndIf
Set the NTLMSSP NEGOTIATE TARGET INFO and NTLMSSP REQUEST TARGET flags in
CHALLENGE MESSAGE.NegotiateFlags
If (NbMachineName is not NIL)
    AddAvPair(TargetInfo, MsvAvNbComputerName, NbMachineName)
EndIf
If (NbDomainName is not NIL)
     AddAvPair(TargetInfo, MsvAvNbDomainName, NbDomainName)
If (DnsMachineName is not NIL)
     AddAvPair(TargetInfo, MsvAvDnsComputerName, DnsMachineName)
If (DnsDomainName is not NIL)
    AddAvPair(TargetInfo, MsvAvDnsDomainName, DnsDomainName)
EndIf
If (DnsForestName is not NIL)
    AddAvPair(TargetInfo, MsvAvDnsTreeName, DnsForestName)EndIfAddAvPair(TargetInfo,
MsvAvEOL, NIL)
```

When this process is complete, the server MUST send the CHALLENGE\_MESSAGE to the client, embedded in an application protocol message, and encoded according to that application protocol.

# 3.2.5.1.2 Server Receives an AUTHENTICATE\_MESSAGE from the Client

Upon receipt of the embedded <u>AUTHENTICATE MESSAGE</u>, the server MUST extract and decode the AUTHENTICATE MESSAGE.

If **ServerBlock** is set to TRUE then the server MUST return STATUS\_NOT\_SUPPORTED. <60>

If the user name and response are empty, the server authenticates the client as the ANONYMOUS user (see [MS-DTYP] section 2.4.2.4). Regardless of whether or not the client is an ANONYMOUS user, if the security features selected by the client are not strong enough for the server security policy, the server MUST return an error to the calling application. Otherwise, the server obtains the **response key** by looking up the user name in a database. With the NT and LM responses keys and the client challenge, the server computes the expected response. If the expected response matches the actual response, then the server MUST generate session, signing, and sealing keys; otherwise, it MUST deny the client access.

NTLM servers SHOULD support NTLM clients which incorrectly use NIL for the UserDom for calculating ResponseKeyNT and ResponseKeyLM.

The keys MUST be computed with the following algorithm where all strings are encoded as RPC\_UNICODE\_STRING ([MS-DTYP] section 2.3.10).

```
-- Input:
-- CHALLENGE MESSAGE.ServerChallenge - The ServerChallenge field
     from the server CHALLENGE MESSAGE in section 3.2.5.1.1
-- NegFlg - Defined in section 3.1.1.
   ServerName - The NETBIOS or the DNS name of the server.
-- An NTLM NEGOTIATE MESSAGE whose message fields are defined
    in section 2.2.1.1.
   An NTLM AUTHENTICATE MESSAGE whose message fields are defined
    in section 2.2.1.3.
--- An NTLM AUTHENTICATE MESSAGE whose message fields are
    defined in section 2.2.1.3 with the MIC field set to 0.
    OPTIONAL ServerChannelBindingsUnhashed - Defined in
    section 3.2.1.2
---- Output: Result of authentication
   ClientHandle - The handle to a key state structure corresponding
   to the current state of the ClientSealingKey
    ServerHandle - The handle to a key state structure corresponding
    to the current state of the ServerSealingKey
    The following NTLM keys generated by the server are defined in
     section 3.1.1:
     ExportedSessionKey, ClientSigningKey, ClientSealingKey,
     ServerSigningKey, and ServerSealingKey.
---- Temporary variables that do not pass over the wire are defined
    below:
    KeyExchangeKey, ResponseKeyNT, ResponseKeyLM, SessionBaseKey
      Temporary variables used to store 128-bit keys.
   MIC - message integrity for the NTLM NEGOTIATE MESSAGE,
     CHALLENGE MESSAGE and AUTHENTICATE MESSAGE
     MessageMIC - Temporary variable used to hold the original value of
     the MIC field to compare the computed value.
     Time - Temporary variable used to hold the 64-bit current time in
     the AUTHENTICATE MESSAGE. Client Challenge, in the format of a
     FILETIME as defined in [MS-DTYP] section 2.3.1.
     ExpectedNtChallengeResponse
- Temporary variable to hold results
     returned from ComputeResponse.
```

```
{\tt ExpectedLmChallengeResponse}
- Temporary variable to hold results
     returned from ComputeResponse.
     NullSession - Temporary variable to denote whether client has
      explicitly requested to be anonymously authenticated.
---- Functions used:
     ComputeResponse
- Defined in section 3.3
    KXKEY, SIGNKEY, SEALKEY
- Defined in sections 3.4.5, 3.4.6, and 3.4.7
    GetVersion(), NIL - Defined in section 6
Set NullSession to FALSE
If (AUTHENTICATE MESSAGE.UserNameLen == 0 AND
   AUTHENTICATE MESSAGE.NtChallengeResponse.Length == 0 AND
    (AUTHENTICATE MESSAGE.LmChallengeResponse == Z(1)
    AUTHENTICATE MESSAGE.LmChallengeResponse.Length == 0))
-- Special case: client requested anonymous authentication
   Set NullSession to TRUE
Else
   Retrieve the ResponseKeyNT and ResponseKeyLM from the local user
    account database using the UserName and DomainName specified in the
    AUTHENTICATE MESSAGE.
   {\tt Set\ ExpectedNtChallengeResponse,\ ExpectedLmChallengeResponse,}
    SessionBaseKey to ComputeResponse(NegFlg, ResponseKeyNT,
     ResponseKeyLM, CHALLENGE MESSAGE.ServerChallenge,
     AUTHENTICATE MESSAGE.ClientChallenge, Time, ServerName)
   Set KeyExchangeKey to KXKEY (SessionBaseKey,
    AUTHENTICATE_MESSAGE.LmChallengeResponse, CHALLENGE MESSAGE.ServerChallenge)
    If (AUTHENTICATE MESSAGE.NtChallengeResponse is NOT EQUAL to
     ExpectedNtChallengeResponse)
       If AUTHENTICATE MESSAGE.LmChallengeResponse !=
                 ExpectedLmChallengeResponse
          Retry using NIL for the domain name: Retrieve the ResponseKeyNT
           and ResponseKeyLM from the local user account database using
           the UserName specified in the AUTHENTICATE MESSAGE and
           NIL for the DomainName.
          Set ExpectedNtChallengeResponse, ExpectedLmChallengeResponse,
           SessionBaseKey to ComputeResponse(NegFlg, ResponseKeyNT,
           {\tt ResponseKeyLM,\ CHALLENGE\_MESSAGE.ServerChallenge,}
          AUTHENTICATE MESSAGE.ClientChallenge, Time, ServerName)
          Set KeyExchangeKey to KXKEY (SessionBaseKey,
           AUTHENTICATE MESSAGE.LmChallengeResponse,
           CHALLENGE MESSAGE.ServerChallenge)
          If (AUTHENTICATE_MESSAGE.NtChallengeResponse is NOT EQUAL to
           ExpectedNtChallengeResponse)
             If AUTHENTICATE MESSAGE.LmChallengeResponse !=
              ExpectedLmChallengeResponse
                Return INVALID message error
             EndIf
          EndIf
       EndIf
   EndIf
EndIf
Set MessageMIC to AUTHENTICATE MESSAGE.MIC
Set AUTHENTICATE MESSAGE.MIC to Z(16)
If (NTLMSSP NEGOTIATE KEY EXCH flag is set in NegFlg )
   Set ExportedSessionKey to RC4K(KeyExchangeKey,
     AUTHENTICATE MESSAGE. EncryptedRandomSessionKey)
```

54 / 99

[MS-NLMP] — v20131025 NT LAN Manager (NTLM) Authentication Protocol

Copyright © 2013 Microsoft Corporation.

If NullSession is TRUE, the server authenticates the client as the ANONYMOUS user account (see [MS-DTYP] section 2.4.2.4).

If NTLM v2 authentication is used and channel binding is provided by the application, then the server MUST verify the channel binding: <61>

- If ServerChannelBindingsUnhashed (section 3.2.1.2) is not NULL
  - If the AUTHENTICATE\_MESSAGE contains a nonzero MsvAvChannelBindings AV\_PAIR
    - If MD5\_HASH(ServerChannelBindingsUnhashed) != MsvAvChannelBindings.AvPair.Value)
      - The server MUST return GSS\_S\_BAD\_BINDINGS
    - Else the server MUST return GSS\_S\_BAD\_BINDINGS
  - Else If ApplicationRequiresCBT (section 3.2.1.2) == TRUE
    - If the AUTHENTICATE\_MESSAGE does not contain a nonzero MsvAvChannelBindings AV\_PAIR
      - The server MUST return GSS S BAD BINDINGS
- If the AUTHENTICATE\_MESSAGE contains an MsvAvTargetName
  - If MsvAvFlags bit 0x00000004 is set, the server MUST set ClientSuppliedTargetName (section 3.1.1.2) to NULL.<62>
  - AvID == MsvAvTargetName
  - Value == ClientSuppliedTargetName

- AvId == MsvAvFlags
- Value bit 0x2 == 1

If NTLM v2 authentication is used and the AUTHENTICATE\_MESSAGE.NtChallengeResponse.TimeStamp (section <u>2.2.2.7</u>) is more than

**MaxLifetime** (section 3.1.1.1) difference from the server time, then the server SHOULD return a failure. <64>

Both the client and the server now have the session, signing, and sealing keys. When the client runs an integrity check on the next message from the server, it detects that the server has determined (either directly or indirectly) the user password.

### 3.2.5.2 Connectionless NTLM

The server action for connectionless NTLM authentication is similar to that of connection-oriented authentication (section 3.1.5.1). However, the first message sent in connectionless authentication is the CHALLENGE\_MESSAGE from the server to the client; there is no client-initiated NEGOTIATE\_MESSAGE as in the connection-oriented authentication.

The message processing for connectionless NTLM authentication  $\leq$  65> is as specified in the following sections.

# 3.2.5.2.1 Server Sends the Client an Initial CHALLENGE MESSAGE

The server MUST send a set of supported features and a random key to use as part of the challenge. This key is in the form of a 64-bit (8-byte) nonce value for the ServerChallenge value. The nonce is a pseudo-random number generated by the server and intended for one-time use. The connectionless variant always uses key exchange, so the NTLMSSP\_NEGOTIATE\_KEY\_EXCH flag MUST be set in the required flags mask. The client SHOULD determine the set of supported features and whether those meet minimum security requirements. This message is sent to the client as a CHALLENGE MESSAGE.

# 3.2.5.2.2 Server Response Checking

If **ServerBlock** == TRUE, then the server MUST return STATUS\_NOT\_SUPPORTED. <66>

If ServerRequire128bitEncryption == TRUE, then if 128-bit encryption is not negotiated then the server MUST return SEC\_E\_UNSUPPORTED\_FUNCTION to the application. <67>

The client MUST compute the expected session key for signing and encryption, which it sends to the server in the AUTHENTICATE\_MESSAGE (section 3.1.5.2.1). Using this key from the AUTHENTICATE\_MESSAGE, the server MUST check the signature and/or decrypt the protocol response, and compute a response. The response MUST be signed and/or encrypted and sent to the client.

If the <u>AUTHENTICATE MESSAGE</u> indicates the presence of a **MIC** field, <68> then the MIC value computed earlier MUST be compared to the MIC field in the message, and if the two MIC values are not equal, then an authentication failure MUST be returned. An AUTHENTICATE\_MESSAGE indicates the presence of a **MIC** field if the **TargetInfo** field has an AV PAIR structure whose two fields:

- AvId == MsvAvFlags
- Value bit 0x2 == 1

```
If (NTLMSSP_NEGOTIATE_KEY_EXCH flag is set in NegFlg )
    Set ExportedSessionKey to RC4K(KeyExchangeKey,
    AUTHENTICATE MESSAGE.EncryptedRandomSessionKey)
```

56 / 99

[MS-NLMP] — v20131025 NT LAN Manager (NTLM) Authentication Protocol

Copyright © 2013 Microsoft Corporation.

If NTLM v2 authentication is used and the AUTHENTICATE\_MESSAGE.NtChallengeResponse.TimeStamp (section  $\underline{2.2.2.7}$ ) is more than **MaxLifetime** (section  $\underline{3.1.1.1}$ ) difference from the server time, then the server SHOULD return a failure.<69>

If NTLM v2 authentication is used and channel binding is provided by the application, then the server MUST verify the channel binding< 70 >:

- If ServerChannelBindingsUnhashed (section <u>3.2.1.2</u>) is not NULL
  - If the AUTHENTICATE\_MESSAGE contains a nonzero MsvAvChannelBindings AV\_PAIR
    - If MD5\_HASH(ServerChannelBindingsUnhashed) != MsvAvChannelBindings.AvPair.Value)
      - The server MUST return GSS\_S\_BAD\_BINDINGS
    - Else the server MUST return GSS\_S\_BAD\_BINDINGS
  - Else If ApplicationRequiresCBT (section 3.2.1.2) == TRUE
    - If the AUTHENTICATE\_MESSAGE does not contain a nonzero MsvAvChannelBindings AV PAIR
      - The server MUST return GSS\_S\_BAD\_BINDINGS
- If the AUTHENTICATE\_MESSAGE contains a MsvAvTargetName
  - If MsvAvFlags bit 0x00000004 is set, the server MUST set ClientSuppliedTargetName (section 3.1.1.2) to NULL.
  - AvID == MsvAvTargetName
  - Value == ClientSuppliedTargetName

## 3.2.6 Timer Events

None.

## 3.2.7 Other Local Events

None.

# 3.3 NTLM v1 and NTLM v2 Messages

This section provides further details about how the client and server compute the responses depending on whether NTLM v1 or NTLM v2 is used. It also includes details about the NTOWF() and LMOWF() functions whose output is subsequently used to compute the response.

### 3.3.1 NTLM v1 Authentication

The following pseudocode defines the details of the algorithms used to calculate the keys used in NTLM v1 authentication.

**Note** The LM and NTLM authentication versions are not negotiated by the protocol. It MUST be configured on both the client and the server prior to authentication. The NTOWF v1 function defined in this section is NTLM version-dependent and is used only by NTLM v1. The LMOWF v1 function defined in this section is also version-dependent and is used only by LM and NTLM v1.

The NT and LM response keys MUST be encoded using the following specific one-way functions where all strings are encoded as RPC\_UNICODE\_STRING ([MS-DTYP] section 2.3.10).

```
-- Explanation of message fields and variables:
-- ClientChallenge - The 8-byte challenge message generated by
    the client.
    LmChallengeResponse - The LM response to the server challenge.
    Computed by the client.
    NegFlg, User, UserDom - Defined in section 3.1.1.
    NTChallengeResponse - The NT response to the server challenge.
    Computed by the client.
    Passwd - Password of the user. If the password is longer than
    14 characters, then the LMOWF v1 cannot be computed. For LMOWF
    v1, if the password is shorter than 14 characters, it is padded
    by appending zeroes.
   ResponseKeyNT - Temporary variable to hold the results of
    calling NTOWF().
    ResponseKeyLM - Temporary variable to hold the results of
    calling LMGETKEY.
    CHALLENGE MESSAGE.ServerChallenge - The 8-byte challenge message
    generated by the server.
-- Functions Used:
  Z(M) - Defined in section 6.
Define NTOWFv1(Passwd, User, UserDom) as MD4(UNICODE(Passwd))
EndDefine
Define LMOWFv1(Passwd, User, UserDom) as
      ConcatenationOf( DES( UpperCase( Passwd) [0..6], "KGS!@#$%"),
                DES( UpperCase( Passwd) [7..13], "KGS!@#$%"))
EndDefine
Set ResponseKeyNT to NTOWFv1(Passwd, User, UserDom)
Set ResponseKeyLM to LMOWFv1( Passwd, User, UserDom )
Define ComputeResponse(NegFlg, ResponseKeyNT, ResponseKeyLM,
CHALLENGE MESSAGE.ServerChallenge, ClientChallenge, Time, ServerName)
As
If (User is set to "" AND Passwd is set to "")
    -- Special case for anonymous authentication
   Set NtChallengeResponseLen to 0
```

```
Set NtChallengeResponseMaxLen to 0
    Set NtChallengeResponseBufferOffset to 0
    Set LmChallengeResponse to Z(1)
ElseIf
If (NTLMSSP NEGOTIATE EXTENDED SESSIONSECURITY flag is set in NegFlg)
        Set NtChallengeResponse to DESL(ResponseKeyNT,
        MD5 (ConcatenationOf (CHALLENGE MESSAGE.ServerChallenge,
        ClientChallenge))[0..7])
        Set LmChallengeResponse to ConcatenationOf{ClientChallenge,
        Z(16)}
    Else
        Set NtChallengeResponse to DESL(ResponseKeyNT,
        CHALLENGE MESSAGE.ServerChallenge)
        If (NoLMResponseNTLMv1 is TRUE)
            Set LmChallengeResponse to NtChallengeResponse
        Else
            Set LmChallengeResponse to DESL(ResponseKeyLM,
            CHALLENGE MESSAGE.ServerChallenge)
        EndIf
    EndIf
EndIf
Set SessionBaseKey to MD4(NTOWF)
```

On the server, if the user account to be authenticated is hosted in **Active Directory**, the challenge-response pair MUST be sent to the DC to verify ([MS-APDS] section 3.1.5).

The DC calculates the expected value of the response using the NTOWF v1 and/or LMOWF v1, and matches it against the response provided. If the response values match, it MUST send back the SessionBaseKey; otherwise, it MUST return an error to the calling application. The server MUST return an error to the calling application if the DC returns an error. If the DC returns STATUS\_NTLM\_BLOCKED, then the server MUST return STATUS\_NOT\_SUPPORTED.

If the user account to be authenticated is hosted locally on the server, the server calculates the expected value of the response using the NTOWF v1 and/or LMOWF v1 stored locally, and matches it against the response provided. If the response values match, it MUST calculate KeyExchangeKey; otherwise, it MUST return an error to the calling application. <72>

### 3.3.2 NTLM v2 Authentication

The following pseudocode defines the details of the algorithms used to calculate the keys used in NTLM v2 authentication.

**Note** The NTLM authentication version is not negotiated by the protocol. It MUST be configured on both the client and the server prior to authentication. The NTOWF v2 and LMOWF v2 functions defined in this section are NTLM version-dependent and are used only by NTLM v2.

NTLM clients SHOULD use **UserDom** for calculating ResponseKeyNT and ResponseKeyLM.

The NT and LM response keys MUST be encoded using the following specific one-way functions where all strings are encoded as RPC\_UNICODE\_STRING ([MS-DTYP] section 2.3.10).

```
-- Explanation of message fields and variables:
-- NegFlg, User, UserDom - Defined in section 3.1.1.
-- Passwd - Password of the user.
```

```
LmChallengeResponse - The LM response to the server challenge.
    Computed by the client.
    NTChallengeResponse - The NT response to the server challenge.
    Computed by the client.
    ClientChallenge - The 8-byte challenge message generated by the
     client.
    CHALLENGE MESSAGE.ServerChallenge - The 8-byte challenge message
     generated by the server.
    ResponseKeyNT - Temporary variable to hold the results of
    calling NTOWF().
   ResponseKeyLM - Temporary variable to hold the results of
    calling LMGETKEY.
    ServerName - The
    NtChallengeResponseFields.NTLMv2 RESPONSE.NTLMv2 CLIENT CHALLENGE.AvPairs
     field structure of the AUTHENTICATE MESSAGE payload.
    KeyExchangeKey - Temporary variable to hold the results of
     calling KXKEY.
    HiResponserversion - The 1-byte highest response version
    understood by the client. Currently set to 1.
-- Responserversion - The 1-byte response version. Currently set
-- Time - The 8-byte little-endian time in GMT.
-- Functions Used:
-- Z(M) - Defined in section 6.
Define NTOWFv2 (Passwd, User, UserDom) as HMAC MD5 (
MD4 (UNICODE (Passwd)), UNICODE (ConcatenationOf ( Uppercase (User),
UserDom ) ) )
EndDefine
Define LMOWFv2 (Passwd, User, UserDom) as NTOWFv2 (Passwd, User,
UserDom)
EndDefine
Set ResponseKeyNT to NTOWFv2(Passwd, User, UserDom)
Set ResponseKeyLM to LMOWFv2(Passwd, User, UserDom)
Define ComputeResponse(NegFlg, ResponseKeyNT, ResponseKeyLM,
CHALLENGE MESSAGE.ServerChallenge, ClientChallenge, Time, ServerName)
As
If (User is set to "" && Passwd is set to "")
    -- Special case for anonymous authentication
    Set NtChallengeResponseLen to 0
    Set NtChallengeResponseMaxLen to 0
    Set NtChallengeResponseBufferOffset to 0
    Set LmChallengeResponse to Z(1)
Else
    Set temp to ConcatenationOf(Responserversion, HiResponserversion,
    Z(6), Time, ClientChallenge, Z(4), ServerName, Z(4))
    Set NTProofStr to HMAC MD5 (ResponseKeyNT,
    ConcatenationOf(CHALLENGE MESSAGE.ServerChallenge,temp))
    Set NtChallengeResponse to ConcatenationOf(NTProofStr, temp)
    Set LmChallengeResponse to ConcatenationOf(HMAC MD5(ResponseKeyLM,
    ConcatenationOf(CHALLENGE MESSAGE.ServerChallenge, ClientChallenge)),
    ClientChallenge )
EndIf
Set SessionBaseKey to HMAC MD5 (ResponseKeyNT, NTProofStr)
```

60 / 99

[MS-NLMP] — v20131025 NT LAN Manager (NTLM) Authentication Protocol

Copyright © 2013 Microsoft Corporation.

On the server, if the user account to be authenticated is hosted in Active Directory, the challenge-response pair SHOULD be sent to the DC to verify ([MS-APDS]).

The DC calculates the expected value of the response using the NTOWF v2 and/or LMOWF v2, and matches it against the response provided. If the response values match, it MUST send back the SessionBaseKey; otherwise, it MUST return an error to the calling application. The server MUST return an error to the calling application if the DC returns an error. If the DC returns STATUS\_NTLM\_BLOCKED then the server MUST return STATUS\_NOT\_SUPPORTED.

If the user account to be authenticated is hosted locally on the server, the server calculates the expected NTOWF v2 and/or LMOWF v2 value of the response using the NTOWF and/or LMOWF stored locally, and matches it against the response provided. If the response values match, it MUST calculate KeyExchangeKey; otherwise, it MUST return an error to the calling application. <73>

# 3.4 Session Security Details

If it is negotiated, session security provides message integrity (signing) and message confidentiality (sealing). When NTLM v2 authentication is not negotiated, only one key is used for sealing. As a result, operations are performed in a half-duplex mode: the client sends a message and then waits for a server response. For information on how key exchange, signing, and sealing keys are generated, see <a href="KXKEY">KXKEY</a>, SIGNKEY, and SEALKEY.

In connection-oriented mode, messages are assumed to be received in the order sent. The application or communications protocol is expected to guarantee this property. As a result, the client and server sealing keys are computed only once per session.

**Note** In connectionless mode, messages can arrive out of order. Because of this, the sealing key MUST be reset for every message. Rekeying with the same sealing key for multiple messages would not maintain message security. Therefore, a per-message sealing key, SealingKey', is computed as the MD5 hash of the original sealing key and the message sequence number. The resulting SealingKey' value is used to reinitialize the key state structure prior to invoking the following SIGN, SEAL, and MAC algorithms. To compute the SealingKey' and initialize the key state structure identified by the Handle parameter, use the following:

```
SealingKey' = MD5(ConcatenationOf(SealingKey, SequenceNumber))
RC4Init(Handle, SealingKey')
```

# 3.4.1 Abstract Data Model

NTLM session security is provided through the SSPI, the Microsoft implementation of GSS-API ([RFC2743]). Variables are maintained per security context.

The following variables are maintained across the NTLM authentication sequence:

- ClientHandle (Public): The handle to a key state structure corresponding to the current state of the ClientSealingKey.
- ServerHandle (Public): The handle to a key state structure corresponding to the current state of the ServerSealingKey.

The following define the services provided by the NTLM SSP.

61 / 99

[MS-NLMP] — v20131025 NT LAN Manager (NTLM) Authentication Protocol

Copyright © 2013 Microsoft Corporation.

**Note** The following variables are logical, abstract parameters that an implementation has to maintain and expose to provide the proper level of service. How these variables are maintained and exposed is up to the implementation.

- Integrity: Indicates that the caller wishes to construct signed messages so that they cannot be tampered with while in transit. If the client requests integrity, then the server MUST respond with integrity if supported or MUST NOT respond with integrity if not supported.
- Sequence Detect: Indicates that the caller wishes to construct signed messages such that out-oforder sequences can be detected. For more details, see section 3.4.2.
- Confidentiality: Indicates that the caller wishes to encrypt messages such that they cannot be read while in transit. If the client requests confidentiality, then the server MUST respond with confidentiality if supported or MUST NOT respond with confidentiality if not supported.
- MessageBlockSize: An integer that indicates the minimum size of the input\_message for GSS\_WrapEx (section 3.4.6). The size of the input\_message MUST be a multiple of this value. This value MUST be 1.

Usage of integrity and confidentiality is the responsibility of the application:

- If confidentiality is established, then the application MUST call GSS\_Wrap() to invoke confidentiality with the NTLM SSP. For more details, see section 3.4.3, Message Confidentiality.
- If integrity is established, then the application MUST call GSS\_GetMIC() to invoke integrity with the NTLM SSP. For more details, see section 3.4.2.

## 3.4.2 Message Integrity

The function to sign a message MUST be calculated as follows:

```
-- Input:
-- SigningKey - The key used to sign the message.
-- Message - The message being sent between the client and server.
-- SeqNum - Defined in section 3.1.1.
-- Handle - The handle to a key state structure corresponding to
-- the current state of the SealingKey
--
-- Output: Signed message
-- Functions used:
-- ConcatenationOf() - Defined in Section 6.
-- MAC() - Defined in section 3.4.3.

Define SIGN(Handle, SigningKey, SeqNum, Message) as
ConcatenationOf(Message, MAC(Handle, SigningKey, SeqNum, Message))
EndDefine
```

The format of the message integrity data that is appended to each message for signing and sealing purposes is defined by the NTLMSSP\_MESSAGE\_SIGNATURE structure (section <u>2.2.2.9</u>).

**Note** If the client is sending the message, the signing key is the one that the client calculated. If the server is sending the message, the signing key is the one that the server calculated. The same is true for the sealing key. The sequence number can be explicitly provided by the application protocol or by the NTLM security service provider. If the latter is chosen, the sequence number is initialized to zero and then incremented by one for each message sent.

62 / 99

On receipt, the **message authentication code (MAC)** value is computed and compared with the received value. If they differ, the message MUST be discarded (section 3.4.4).

## 3.4.3 Message Confidentiality

Message confidentiality, if it is negotiated, also implies message integrity. If message confidentiality is negotiated, a sealed (and implicitly signed) message is sent instead of a signed or unsigned message. The function that seals a message using the signing key, sealing key, and message sequence number is as follows:

```
-- Input:
-- SigningKey - The key used to sign the message.
-- Message - The message to be sealed, as provided to the application.
-- NegFlg, SegNum - Defined in section 3.1.1.
-- Handle - The handle to a key state structure corresponding to the
    current state of the SealingKey
-- Output:
    Sealed message - The encrypted message
    Signature - The checksum of the Sealed message
    Functions used:
   RC4() - Defined in Section 6 and 3.1.
  MAC() - Defined in Section 3.4.4.1 and 3.4.4.2.
  Define SEAL (Handle, SigningKey, SeqNum, Message) as
    Set Sealed message to RC4 (Handle, Message)
    Set Signature to MAC(Handle, SigningKey, SeqNum, Message)
    EndDefine
```

Message confidentiality is available in connectionless mode only if the client configures extended session security.

### 3.4.4 Message Signature Functions

In the case of connectionless NTLM authentication, the SeqNum parameter SHOULD be specified by the application and the RC4 stream MUST be reinitialized before each message (see section 3.4).

In the case of connection-oriented authentication, the *SeqNum* parameter MUST start at 0 and is incremented by one for each message sent. The receiver expects the first received message to have *SeqNum* equal to 0, and to be one greater for each subsequent message received. If a received message does not contain the expected *SeqNum*, an error MUST be returned to the receiving application, and *SeqNum* is not incremented.

# 3.4.4.1 Without Extended Session Security

When Extended Session Security (NTLMSSP\_NEGOTIATE\_EXTENDED\_SESSIONSECURITY) is not negotiated and session security (NTLMSSP\_NEGOTIATE\_SIGN or NTLMSSP\_NEGOTIATE\_SEAL) is negotiated, the message signature for NTLM without extended session security is a 16-byte value

63 / 99

that contains the following components, as described by the NTLMSSP\_MESSAGE\_SIGNATURE structure:

- A 4-byte version-number value that is set to 1.
- A 4-byte random pad.
- The 4-bytes of the message's CRC32.
- The 4-byte sequence number (SeqNum).

If message integrity is negotiated, the message signature is calculated as follows:

```
-- Input:
    SigningKey - The key used to sign the message.
    SealingKey - The key used to seal the message or checksum.
-- RandomPad - A random number provided by the client. Typically 0.
-- Message - The message being sent between the client and server.
-- SeqNum - Defined in section 3.1.1.
-- Handle - The handle to a key state structure corresponding to the
-- current state of the SealingKey
-- Output:
-- An NTLMSSP MESSAGE SIGNATURE structure whose fields are defined
    in section 2.2.2.9.
    SeqNum - Defined in section 3.1.1.
-- Functions used:
  ConcatenationOf() - Defined in Section 6.
-- RC4() - Defined in Section 6.
-- CRC32() - Defined in Section 6.
Define MAC(Handle, SigningKey, SeqNum, Message) as
    Set NTLMSSP MESSAGE_SIGNATURE.Version to 0x0000001
     Set NTLMSSP_MESSAGE_SIGNATURE.Checksum to CRC32(Message)
     Set NTLMSSP MESSAGE SIGNATURE.RandomPad RC4(Handle, RandomPad)
     Set NTLMSSP MESSAGE SIGNATURE. Checksum to RC4 (Handle,
        NTLMSSP MESSAGE SIGNATURE.Checksum)
    Set NTLMSSP MESSAGE SIGNATURE.SeqNum to RC4(Handle, 0x00000000)
     If (connection oriented)
         Set NTLMSSP MESSAGE SIGNATURE.SeqNum to
             NTLMSSP MESSAGE SIGNATURE.SeqNum XOR SeqNum
         Set SeqNum to SeqNum + 1
    Else
         Set NTLMSSP MESSAGE SIGNATURE.SeqNum to
             NTLMSSP MESSAGE SIGNATURE.SeqNum XOR
              (application supplied SeqNum)
     Endif
     Set NTLMSSP MESSAGE SIGNATURE.RandomPad to 0
EndDefine
```

# 3.4.4.2 With Extended Session Security

When Extended Session Security (NTLMSSP\_NEGOTIATE\_EXTENDED\_SESSIONSECURITY) is negotiated and session security (NTLMSSP\_NEGOTIATE\_SIGN or NTLMSSP\_NEGOTIATE\_SEAL) is

64 / 99

[MS-NLMP] — v20131025 NT LAN Manager (NTLM) Authentication Protocol

Copyright © 2013 Microsoft Corporation.

negotiated, the message signature for NTLM with extended session security is a 16-byte value that contains the following components, as described by the NTLMSSP\_MESSAGE\_SIGNATURE structure:

- A 4-byte version-number value that is set to 1.
- The first eight bytes of the message's HMAC\_MD5.
- The 4-byte sequence number (SeqNum).

If message integrity is negotiated, the message signature is calculated as follows:

```
-- Input:
-- SigningKey - The key used to sign the message.
   SealingKey - The key used to seal the message or checksum.
    Message - The message being sent between the client and server.
    SeqNum - Defined in section 3.1.1.
-- Handle - The handle to a key state structure corresponding to the
    current state of the SealingKey
-- Output:
-- An NTLMSSP MESSAGE SIGNATURE structure whose fields are defined
    in section 2.2.2.9.
   SeqNum - Defined in section 3.1.1.
-- Functions used:
    ConcatenationOf() - Defined in Section 6.
    RC4() - Defined in Section 6.
    HMAC MD5() - Defined in Section 6.
Define MAC(Handle, SigningKey, SeqNum, Message) as
     Set NTLMSSP MESSAGE SIGNATURE. Version to 0x00000001
     Set NTLMSSP MESSAGE SIGNATURE.Checksum to
        HMAC MD5 (SigningKey,
        ConcatenationOf(SeqNum, Message))[0..7]
     Set NTLMSSP MESSAGE SIGNATURE.SeqNum to SeqNum
     Set SeqNum to SeqNum + 1
EndDefine
```

If a key exchange key is negotiated, the message signature for the NTLM security service provider is the same as in the preceding description, except the 8 bytes of the HMAC\_MD5 are encrypted with RC4, as follows:

```
Define MAC(Handle, SigningKey, SeqNum, Message) as

Set NTLMSSP_MESSAGE_SIGNATURE.Version to 0x00000001

Set NTLMSSP_MESSAGE_SIGNATURE.Checksum to RC4(Handle,

HMAC_MD5(SigningKey, ConcatenationOf(SeqNum, Message))[0..7])

Set NTLMSSP_MESSAGE_SIGNATURE.SeqNum to SeqNum

Set SeqNum to SeqNum + 1

EndDefine
```

# 3.4.5 KXKEY, SIGNKEY, and SEALKEY

This topic specifies how key exchange (<u>KXKEY</u>), signing (<u>SIGNKEY</u>), and sealing (<u>SEALKEY</u>) keys are generated.

65 / 99

[MS-NLMP] — v20131025 NT LAN Manager (NTLM) Authentication Protocol

Copyright © 2013 Microsoft Corporation.

### 3.4.5.1 KXKEY

If NTLM v1 is used and extended session security is not negotiated, the 128-bit key exchange key value is calculated as follows:

```
-- Input:
-- SessionBaseKey - A session key calculated from the user's
    password.
    LmChallengeResponse - The LM response to the server challenge.
    Computed by the client.
-- NegFlg - Defined in section 3.1.1.
-- Output:
-- KeyExchangeKey - The Key Exchange Key.
-- Functions used:
-- ConcatenationOf() - Defined in Section 6.
    DES() - Defined in Section 6.
Define KXKEY(SessionBaseKey, LmChallengeResponse, ServerChallenge) as
If ( NTLMSSP NEGOTIATE LMKEY flag is set in NegFlg)
     Set KeyExchangeKey to ConcatenationOf(DES(LMOWF[0..6],
    LmChallengeResponse[0..7]),
    DES (ConcatenationOf (LMOWF[7], 0xBDBDBDBDBDBD),
    LmChallengeResponse[0..7]))
Else
    If ( NTLMSSP REQUEST NON NT SESSION KEY flag is set in NegFlg)
       Set KeyExchangeKey to ConcatenationOf(LMOWF[0..7], Z(8)),
       Set KeyExchangeKey to SessionBaseKey
    Endif
Endif
EndDefine
```

If NTLM v1 is used and extended session security is negotiated, the key exchange key value is calculated as follows:

```
-- Input:
-- SessionBaseKey - A session key calculated from the user's
    password.
   ServerChallenge - The 8-byte challenge message
   generated by the server.
   LmChallengeResponse - The LM response to the server challenge.
    Computed by the client.
-- Output:
-- KeyExchangeKey - The Key Exchange Key.
-- Functions used:
-- ConcatenationOf() - Defined in Section 6.
-- HMAC MD5() - Defined in Section 6.
Define KXKEY(SessionBaseKey, LmChallengeResponse, ServerChallenge) as
    Set KeyExchangeKey to HMAC MD5(SessionBaseKey, ConcatenationOf(ServerChallenge,
LmChallengeResponse [0..7]))
EndDefine
```

66 / 99

[MS-NLMP] — v20131025 NT LAN Manager (NTLM) Authentication Protocol

Copyright © 2013 Microsoft Corporation.

If NTLM v2 is used, the key exchange key MUST be the 128-bit session base key.

### 3.4.5.2 **SIGNKEY**

If extended session security is not negotiated (section 2.2.2.5), then no signing keys are available and message signing is not supported.

If extended session security is negotiated, the signing key is a 128-bit value that is calculated as follows from the random session key and the null-terminated ASCII constants shown.

```
-- Input:
-- ExportedSessionKey - A randomly generated session key.
-- NegFlg - Defined in section 3.1.1.
-- Mode - An enum that defines the local machine performing
    the computation.
    Mode always takes the value "Client" or "Server".
-- Output:
    SignKey - The key used for signing messages.
-- Functions used:
-- ConcatenationOf(), MD5(), NIL - Defined in Section 6.
Define SIGNKEY(NegFlg, ExportedSessionKey, Mode) as
If (NTLMSSP NEGOTIATE EXTENDED SESSIONSECURITY flag is set in NegFlg)
     If (Mode equals "Client")
         Set SignKey to MD5 (ConcatenationOf (ExportedSessionKey,
          "session key to client-to-server signing key magic
         constant"))
     Else
         Set SignKey to MD5 (ConcatenationOf (ExportedSessionKey,
         "session key to server-to-client signing key magic
         constant"))
    Endif
Else
    Set SignKey to NIL
Endif
EndDefine
```

# 3.4.5.3 **SEALKEY**

The sealing key function produces an encryption key from the random session key and the null-terminated ASCII constants shown.

- If extended session security is negotiated, the sealing key has either 40, 56, or 128 bits of entropy stored in a 128-bit value.
- If extended session security is not negotiated, the sealing key has either 40 or 56 bits of entropy stored in a 64-bit value.

**Note** The MD5 hashes completely overwrite and fill the 64-bit or 128-bit value.

```
-- Input:
```

67 / 99

[MS-NLMP] — v20131025 NT LAN Manager (NTLM) Authentication Protocol

Copyright © 2013 Microsoft Corporation.

```
-- ExportedSessionKey - A randomly generated session key.
-- NegFlg - Defined in section 3.1.1.
-- Mode - An enum that defines the local machine performing
    the computation.
    Mode always takes the value "Client" or "Server."
-- Output:
    SealKey - The key used for sealing messages.
-- Functions used:
-- ConcatenationOf(), MD5() - Defined in Section 6.
Define SEALKEY(NegFlg, ExportedSessionKey, Mode) as
If (NTLMSSP NEGOTIATE EXTENDED SESSIONSECURITY flag is set in NegFlg)
     If ( NTLMSSP NEGOTIATE 128 is set in NegFlg)
          Set SealKey to ExportedSessionKey
     ElseIf ( NTLMSSP NEGOTIATE 56 flag is set in NegFlg)
        Set SealKey to ExportedSessionKey[0..6]
        Set SealKey to ExportedSessionKey[0..4]
     Endif
     If (Mode equals "Client")
        Set SealKey to MD5(ConcatenationOf(SealKey, "session key to
        client-to-server sealing key magic constant"))
         Set SealKey to MD5 (ConcatenationOf (SealKey, "session key to
         server-to-client sealing key magic constant"))
     Endif
ElseIf ( (NTLMSSP NEGOTIATE LM KEY is set in NegFlg) or
       ( (NTLMSSP NEGOTIATE DATAGRAM is set in NegFlg)
            and (NTLMRevisionCurrent >= NTLMSSP REVISION W2K3) ) )
     If (NTLMSSP NEGOTIATE 56 flag is set in NegFlg)
         Set SealKey to ConcatenationOf(ExportedSessionKey[0..6], 0xA0)
          Set SealKey to ConcatenationOf(ExportedSessionKey[0..4], 0xE5,
          0x38, 0xB0)
    EndIf
Else
     Set SealKey to ExportedSessionKey
Endif
EndDefine
```

## 3.4.6 GSS\_WrapEx() Call

This call is an extension to **GSS\_Wrap** [RFC2743] that passes multiple buffers. The Microsoft implementation of **GSS\_WrapEx()** is called **EncryptMessage()**. For more information, see [MSDN-EncryptMsq].

### Inputs:

- context handle CONTEXT HANDLE
- qop\_req INTEGER, -- 0 specifies default QOP
- input\_message ORDERED LIST of:

68 / 99

[MS-NLMP] — v20131025 NT LAN Manager (NTLM) Authentication Protocol

Copyright © 2013 Microsoft Corporation.

- conf\_req\_flag BOOLEAN
- sign BOOLEAN
- data OCTET STRING

#### Outputs:

- major\_status INTEGER
- minor\_status INTEGER
- output\_message ORDERED LIST (in same order as input\_message) of:
  - conf state BOOLEAN
  - signed BOOLEAN
  - data OCTET STRING
- signature OCTET STRING

This call is identical to **GSS\_Wrap**, except that it supports multiple input buffers.

The input data can be a list of security buffers.

Input data buffers for which conf\_req\_flag==TRUE are encrypted (section 3.4.3, Message Confidentiality) in output\_message.

For NTLMv1, input data buffers for which sign==TRUE are included in the message signature. For NTLMv2, all input data buffers are included in the message signature (section 3.4.6.1).

# 3.4.6.1 Signature Creation for GSS\_WrapEx()

Section 3.4.3 describes the algorithm used by GSS\_WrapEx() to create the signature. The signature contains the NTLMSSP\_MESSAGE\_SIGNATURE structure (section 2.2.2.9).

The checksum is computed over the concatenated input buffers using only the input data buffers where sign==TRUE for NTLMv1 and all of the input data buffers for NTLMv2, including the cleartext data buffers.

# 3.4.7 GSS\_UnwrapEx() Call

This call is an extension to GSS\_Unwrap [RFC2743] that passes multiple buffers. The Microsoft implementation of GSS\_WrapEx() is called **DecryptMessage()**. For more information, see [MSDN-DecryptMsq].

## Inputs:

- context handle CONTEXT HANDLE
- input\_message ORDERED LIST of:
  - conf\_state BOOLEAN
  - signed BOOLEAN
  - data OCTET STRING

signature OCTET STRING

#### Outputs:

- qop\_req INTEGER, -- 0 specifies default QOP
- major\_status INTEGER
- minor\_status INTEGER
- output\_message ORDERED LIST (in same order as input\_message) of:
  - conf state BOOLEAN
  - data OCTET STRING

This call is identical to **GSS\_Unwrap**, except that it supports multiple input buffers. Input data buffers having conf\_state==TRUE are decrypted in the output\_message.

# 3.4.7.1 Signature Creation for GSS\_UnwrapEx()

For NTLMv1, all input data buffers where signed==TRUE are concatenated together and the signature is verified against the resulting concatenated buffer. For NTLMv2, the signature is verified for all of the input data buffers.

# 3.4.8 GSS\_GetMICEx() Call

### Inputs:

- context\_handle CONTEXT HANDLE
- qop\_req INTEGER, -- 0 specifies default QOP
- message ORDERED LIST of:
  - sign BOOLEAN
  - data OCTET STRING

### Outputs:

- major\_status INTEGER
- minor\_status INTEGER
- message ORDERED LIST of:
  - signed BOOLEAN
  - data OCTET STRING
- per\_msg\_token OCTET STRING

This call is identical to GSS\_GetMIC(), except that it supports multiple input buffers.

# 3.4.8.1 Signature Creation for GSS\_GetMICEx()

Section <u>3.4.2</u> describes the algorithm used by GSS\_GetMICEx() to create the signature. The per\_msg\_token contains the NTLMSSP\_MESSAGE\_SIGNATURE structure (section <u>2.2.2.9</u>).

The checksum is computed over the concatenated input buffers using only the input data buffers where sign==TRUE for NTLMv1 and all of the input data buffers including the buffers where sign==FALSE for NTLMv2.

# 3.4.9 GSS\_VerifyMICEx() Call

# Inputs:

- context\_handle CONTEXT HANDLE
- message ORDERED LIST of:
  - signed BOOLEAN
  - data OCTET STRING
- per\_msg\_token OCTET STRING

### Outputs:

- qop\_state INTEGER
- major\_status INTEGER
- minor\_status INTEGER

This call is identical to GSS\_VerifyMIC(), except that it supports multiple input buffers.

# 3.4.9.1 Signature Creation for GSS\_VerifyMICEx()

For NTLMv1, all input data buffers where signed==TRUE are concatenated together and the signature is verified against the resulting concatenated buffer. For NTLMv2, the signature is verified for all of the input data buffers including the buffers where signed==FALSE.

Section <u>3.4.2</u> describes the algorithm used by GSS\_VerifyMICEx() to create the signature to verify against. The per\_msg\_token contains the NTLMSSP\_MESSAGE\_SIGNATURE structure (section <u>2.2.2.9</u>).

# 4 Protocol Examples

# 4.1 NTLM Over Server Message Block (SMB)

NTLM over a Server Message Block (SMB) transport is one of the most common uses of NTLM authentication and encryption. Starting in Windows 2000 Server operating system and continuing in subsequent versions of the operating system according to the applicability list in section 7, KILE is the preferred authentication method of an SMB session. However, when a client attempts to authenticate to an SMB server using the KILE protocol and fails, it can attempt to authenticate with NTLM.

The following is an example protocol flow of NTLM and Simple and Protected Generic Security Service Application Program Interface Negotiation Mechanism (SPNEGO) ([MS-SPNG]) authentication of an SMB session.

**Note** The NTLM messages are embedded in the SMB messages. For details about how SMB embeds NTLM messages, see [MS-SMB] section 4.1.

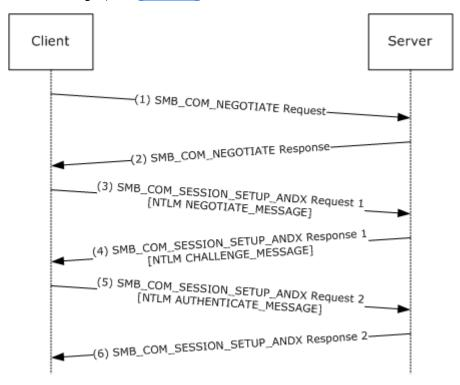


Figure 4: Message sequence to authenticate an SMB session

**Steps 1 and 2:** The SMB protocol negotiates protocol-specific options using the SMB\_COM\_NEGOTIATE request and response messages.

**Step 3:** The client sends an SMB\_COM\_SESSION\_SETUP\_ANDX request message. Assuming that NTLM authentication is negotiated, within this message an NTLM <u>NEGOTIATE MESSAGE</u> is embedded.

**Step 4:** The server responds with an SMB\_COM\_SESSION\_SETUP\_ANDX response message within which an NTLM <u>CHALLENGE MESSAGE</u> is embedded. The message includes an 8-byte random

number, called a "challenge", that the server generates and sends in the **ServerChallenge** field of the message.

**Step 5:** The client extracts the **ServerChallenge** field from the NTLM CHALLENGE\_MESSAGE and sends an NTLM <u>AUTHENTICATE</u> <u>MESSAGE</u> to the server (embedded in an SMB\_COM\_SESSION\_SETUP\_ANDX request message).

If the challenge and the response prove that the client knows the user's password, the authentication succeeds and the client's security context is now established on the server.

**Step 6:** The server sends a success message embedded in an SMB\_COM\_SESSION\_SETUP\_ANDX response message.

# 4.2 Cryptographic Values for Validation

The topics in this section contain Byte Array values which can be used when validating NTLM cryptographic implementations.

# 4.2.1 Common Values

These values are used in multiple examples.

#### User:

```
0000000: 55 00 73 00 65 00 72 00 U.s.e.r.
0000000: 55 00 53 00 45 00 52 00 U.S.E.R.
0000000: 55 73 65 72 User
```

#### UserDom:

```
0000000: 44 00 6f 00 6d 00 61 00 69 00 6e 00 D.o.m.a.i.n.
```

# Passwd:

```
0000000: 50 00 61 00 73 00 73 00 77 00 6f 00 72 00 64 00 P.a.s.s.w.o.r.d. 0000000: 50 41 53 53 57 4f 52 44 00 00 00 00 00 PASSWORD.....
```

#### Server Name:

```
00000000: 53 00 65 00 72 00 76 00 65 00 72 00 S.e.r.v.e.r.
```

## Workstation Name:

```
0000000: 43 00 4f 00 4d 00 50 00 55 00 54 00 45 00 52 00 C.O.M.P.U.T.E.R.
```

## RandomSessionKey:

#### Time:

```
0000000: 00 00 00 00 00 00 00 00 ......
```

## ClientChallenge:

```
0000000: aa aa aa aa aa aa aa ......
```

#### ServerChallenge:

```
0000000: 01 23 45 67 89 ab cd ef .#Eg..═.
```

#### 4.2.2 NTLM v1 Authentication

The following calculations are used in section 3.3.1.

The Challenge Flags used in the following NTLM v1 examples are:

- NTLMSSP\_NEGOTIATE\_KEY\_EXCH
- NTLMSSP\_NEGOTIATE\_56
- NTLMSSP\_NEGOTIATE\_128
- NTLMSSP\_NEGOTIATE\_VERSION
- NTLMSSP\_TARGET\_TYPE\_SERVER
- NTLMSSP\_NEGOTIATE\_ALWAYS\_SIGN
- NTLM NTLMSSP\_NEGOTIATE\_NTLM
- NTLMSSP\_NEGOTIATE\_SEAL
- NTLMSSP\_NEGOTIATE\_SIGN
- NTLM\_NEGOTIATE\_OEM
- NTLMSSP\_NEGOTIATE\_UNICODE

```
0000000: 33 82 02 e2 3...
```

# 4.2.2.1 Calculations

# 4.2.2.1.1 LMOWFv1()

The LMOWFv1() is defined in section 3.3.1.

74 / 99

[MS-NLMP] — v20131025 NT LAN Manager (NTLM) Authentication Protocol

Copyright © 2013 Microsoft Corporation.

When calculating the LMOWFv1 using the values above, then LMOWFv1("Password", "User", "Domain") is:

```
0000000: e5 2c ac 67 41 9a 9a 22 4a 3b 10 8f 3f a6 cb 6d ...qA.."J;..?..m
```

# 4.2.2.1.2 NTOWFv1()

The NTOWFv1() is defined in section 3.3.1. When calculating the NTOWFv1 using the values above, then NTOWFv1("Password", "User", "Domain") is:

```
0000000: a4 f4 9c 40 65 10 bd ca b6 82 4e e7 c3 0f d8 52 ...@e....N....R
```

## 4.2.2.1.3 Session Base Key and Key Exchange Key

The SessionBaseKey is specified in section 3.3.1.

```
0000000: d8 72 62 b0 cd e4 b1 cb 74 99 be cc cd f1 07 84 .rb.═...t...═...
```

#### 4.2.2.2 Results

## 4.2.2.2.1 NTLMv1 Response

The NTChallengeResponse is specified in section 3.3.1. With NTLMSSP\_NEGOTIATE\_EXTENDED\_SESSIONSECURITY not set, using the values above, the result is:

```
0000000: 67 c4 30 11 f3 02 98 a2 ad 35 ec e6 4f 16 33 1c ga*x2500;0.....5..03. 0000010: 44 bd be d9 27 84 1f 94 D...'...
```

## 4.2.2.2.2 LMv1 Response

The LmChallengeResponse is specified in section <u>3.3.1</u>. With the NTLMSSP\_NEGOTIATE\_EXTENDED\_SESSIONSECURITY flag not set and with the NoLMResponseNTLMv1 flag not set, using the values above, the result is:

```
0000000: 98 de f7 b8 7f 88 aa 5d af e2 df 77 96 88 a1 72 .......r
0000010: de f1 1c 7d 5c cd ef 13 ....\&\x\2550;...
```

If the NTLMSSP NEGOTIATE LM KEY flag is set then the KeyExchangeKey is:

```
0000000: b0 9e 37 9f 7f be cb 1e af 0a fd cb 03 83 c8 a0 ..7......
```

# 4.2.2.2.3 Encrypted Session Key

RC4 encryption of the RandomSessionKey with the KeyExchangeKey:

```
0000000: 51 88 22 b1 b3 f3 50 c8 95 86 82 ec bb 3e 3c b7 Q."...P......><.
NTLMSSP REQUEST NON NT SESSION KEY is set:
  0000000: 74 52 ca 55 c2 25 a1 ca 04 b4 8f ae 32 cf 56 fc tR.U.....2.V.
NTLMSSP_NEGOTIATE_LM_KEY is set:
```

```
0000000: 4c d7 bb 57 d6 97 ef 9b 54 9f 02 b8 f9 b3 78 64 L.W....T....xd
```

# 4.2.2.3 Messages

The <a href="#">CHALLENGE MESSAGE</a> (section <a href="#">2.2.1.2</a>):

```
0000000: 4e 54 4c 4d 53 53 50 00 02 00 00 0c 00 0c 00 NTLMSSP.....
0000010: 38 00 00 00 33 82 02 e2 01 23 45 67 89 ab cd ef 8...3...#Eg..=.
0000030: 06 00 70 17 00 00 00 0f 53 00 65 00 72 00 76 00 ··p·····S·e·r·v·
0000040: 65 00 72 00
```

The <u>AUTHENTICATE MESSAGE</u> (section <u>2.2.1.3</u>):

```
0000000: 4e 54 4c 4d 53 53 50 00 03 00 00 18 00 18 00 NTLMSSP.....
                                                         0000010: 6c 00 00 00 18 00 18 00 84 00 00 00 0c 00 0c 00
0000020: 48 00 00 00 08 00 08 00 54 00 00 00 10 00 10 00
                                                          H · · · · · · · · T · · · · · · ·
0000030: 5c 00 00 00 10 00 10 00 9c 00 00 00 35 82 80 e2
                                                          \ . . . . . . . . . . . 5 . . .
                                                          ··(····D·o·m·a·
0000040: 05 01 28 0a 00 00 0f 44 00 6f 00 6d 00 61 00
0000050: 69 00 6e 00 55 00 73 00 65 00 72 00 43 00 4f 00 i·n·U·s·e·r·C·O·
0000060: 4d 00 50 00 55 00 54 00 45 00 52 00 98 de f7 b8 M·P·U·T·E·R·....
0000070: 7f 88 aa 5d af e2 df 77 96 88 al 72 de fl 1c 7d
                                                          ...]...w...r...}
0000080: 5c cd ef 13 67 c4 30 11 f3 02 98 a2 ad 35 ec e6 \=..q-0.....5..
0000090: 4f 16 33 1c 44 bd be d9 27 84 1f 94 51 88 22 b1 0.3 D...'...Q.".
00000A0: b3 f3 50 c8 95 86 82 ec bb 3e 3c b7
                                                          ..P....><.
```

# 4.2.2.4 GSS\_WrapEx Examples

The GSS WrapEx() is specified in section 3.4.6. The following data is part of the security context state for the NTLM Session.

SeqNum for the message:

```
0000000: 00 00 00 00
```

76 / 99

[MS-NLMP] - v20131025NT LAN Manager (NTLM) Authentication Protocol

Copyright © 2013 Microsoft Corporation.

# NONCE(4):

```
0000000: 00 00 00 00 ....
```

Plaintext data where conf\_req\_flag == TRUE and sign == TRUE:

The output message data and signature is created using SEAL() specified in section <u>3.4.3</u>. Output\_message will contain conf\_state == TRUE, signed == TRUE and data:

#### Data:

```
0000000: 56 fe 04 d8 61 f9 31 9a f0 d7 23 8a 2e 3b 4d 45 V.•.a·1...#è.;ME 0000010: 7f b8
```

# Checksum: CRC32(Message):

```
0000000: 7d 84 aa 93 }...
```

## RandomPad: RC4(Handle, RandomPad):

```
0000000: 45 c8 44 e5 E.D.
```

## Checksum: RC4(Handle, NTLMSSP\_MESSAGE\_SIGNATURE.Checksum):

```
0000000: 09 dc d1 df ·...
```

# SeqNum: RC4(Handle, 0x00000000):

```
0000000: 2e 45 9d 36 .E.6
```

# SeqNum: XOR:

```
0000000: 2e 45 9d 36 .E.6
```

# 4.2.3 NTLM v1 with Client Challenge

The following calculations are used in section 3.3.1. This example uses weaker key strengths than advised. Using stronger key strengths with NTLM v1 with client challenge results in the same GSS WrapEx outputs with NTLMv2.

The Challenge Flags used in the following NTLM v1 examples are:

- NTLMSSP\_NEGOTIATE\_56
- NTLMSSP\_NEGOTIATE\_VERSION

77 / 99

- NTLMSSP\_NEGOTIATE\_EXTENDED\_SESSIONSECURITY
- NTLMSSP\_TARGET\_TYPE\_SERVER
- NTLMSSP\_NEGOTIATE\_ALWAYS\_SIGN
- NTLM NTLMSSP\_NEGOTIATE\_NTLM
- NTLMSSP\_NEGOTIATE\_SEAL
- NTLMSSP\_NEGOTIATE\_SIGN
- NTLM\_NEGOTIATE\_OEM
- NTLMSSP\_NEGOTIATE\_UNICODE

```
0000000: 33 82 0a 82 3...
```

#### 4.2.3.1 Calculations

# 4.2.3.1.1 NTOWFv1()

The NTOWFv1() is defined in section 3.3.1. When calculating the NTOWFv1 using the values above, then NTOWFv1("Password", "User", "Domain") is:

```
0000000: a4 f4 9c 40 65 10 bd ca b6 82 4e e7 c3 0f d8 52 ...@e....N....R
```

# 4.2.3.1.2 Session Base Key

The SessionBaseKey is specified in section 3.3.1:

```
0000000: d8 72 62 b0 cd e4 b1 cb 74 99 be cc cd f1 07 84 .rb.=...t...=.•.
```

# 4.2.3.1.3 Key Exchange Key

The KeyExchangeKey is specified in section 3.4.5.1. Using the values above, the result is:

```
0000000: eb 93 42 9a 8b d9 52 f8 b8 9c 55 b8 7f 47 5e dc ..B...R...U..G..
```

#### 4.2.3.2 Results

#### 4.2.3.2.1 LMv1 Response

The LmChallengeResponse is specified in section 3.3.1. Using the previous values, the result is:

# 4.2.3.2.2 NTLMv1 Response

The NTChallengeResponse is specified in section 3.3.1. Using the values above, the result is:

```
0000000: 75 37 f8 03 ae 36 71 28 ca 45 82 04 bd e7 ca f8 u7...6q(.E..... 0000010: 1e 97 ed 26 83 26 72 32 .... r2
```

# 4.2.3.3 Messages

The CHALLENGE MESSAGE (section 2.2.1.2):

The AUTHENTICATE MESSAGE (section 2.2.1.3):

```
0000000: 4e 54 4c 4d 53 53 50 00 03 00 00 18 00 18 00 NTLMSSP······
0000010: 6c 00 00 00 18 00 18 00 84 00 00 0c 00 0c 00 1......
0000020: 48 00 00 00 08 00 08 00 54 00 00 00 10 00 10 00
                                                     H · · · · · · · T · · · · · ·
0000030: 5c 00 00 00 00 00 00 9c 00 00 00 35 82 08 82
                                                      \ · · · · · · · · · · · · · · · 5 . · · .
                                                     ··(····D·o·m·a·
0000040: 05 01 28 0a 00 00 00 0f 44 00 6f 00 6d 00 61 00
0000050: 69 00 6e 00 55 00 73 00 65 00 72 00 43 00 4f 00
                                                     i·n·U·s·e·r·C·O·
0000060: 4d 00 50 00 55 00 54 00 45 00 52 00 aa aa aa aa M·P·U·T·E·R·....
0000080: 00 00 00 00 75 37 f8 03 ae 36 71 28 ca 45 82 04
                                                     ····u7. · . 6q(.E. ·
0000090: bd e7 ca f8 1e 97 ed 26 83 26 72 32
                                                     .....ù.&.&r2
```

## 4.2.3.4 GSS\_WrapEx Examples

The GSS\_WrapEx() is specified in section 3.4.6. The following data is part of the security context state for the NTLM Session.

SeqNum for the message:

```
0000000: 00 00 00 00
```

Plaintext data where conf\_req\_flag == TRUE and sign == TRUE:

```
0000000: 50 00 6c 00 61 00 69 00 6e 00 74 00 65 00 78 00 P·l·a·i·n·t·e·x·
0000010: 74 00 t
```

The sealkey is created using SEALKEY() (section 3.4.5.3):

Cut key exchange key to 56 bits:

```
0000000: eb 93 42 9a 8b d9 52 ..B...R
```

MD5(ConcatenationOf(SealKey, "session key to client-to-server sealing key magic constant")):

```
0000000: 04 dd 7f 01 4d 85 04 d2 65 a2 5c c8 6a 3a 7c 06 •...M..e.\.j:...
```

The signkey is created using SIGNKEY() (section 3.4.5.2):

 $\label{lem:mdomSessionKey} \mbox{MD5}(ConcatenationOf(RandomSessionKey, "session key to client-to-server signing key magic constant")):$ 

```
0000000: 60 e7 99 be 5c 72 fc 92 92 2a e8 eb e9 61 fb 8d `...\r...*...a..
```

The output message data and signature is created using SEAL() specified in section 3.4.4. Output\_message will contain conf\_state == TRUE, signed == TRUE and data:

#### Data:

Checksum: HMAC\_MD5(SigningKey, ConcatenationOf(SeqNum, Message))[0..7]:

```
0000000: ff 2a eb 52 f6 81 79 3a *.R..y:•
```

#### Signature:

```
0000000: 01 00 00 00 ff 2a eb 52 f6 81 79 3a 00 00 00 00 ... *.R..y:...
```

#### 4.2.4 NTLMv2 Authentication

The following calculations are used in section 3.3.2.

The Challenge Flags used in the following NTLM v2 examples are:

- NTLMSSP\_NEGOTIATE\_KEY\_EXCH
- NTLMSSP NEGOTIATE 56
- NTLMSSP\_NEGOTIATE\_128
- NTLMSSP\_NEGOTIATE\_VERSION
- NTLMSSP NEGOTIATE TARGET INFO
- NTLMSSP\_NEGOTIATE\_EXTENDED\_SESSIONSECURITY
- NTLMSSP\_TARGET\_TYPE\_SERVER
- NTLMSSP\_NEGOTIATE\_ALWAYS\_SIGN
- NTLM NTLMSSP\_NEGOTIATE\_NTLM
- NTLMSSP\_NEGOTIATE\_SEAL

- NTLMSSP\_NEGOTIATE\_SIGN
- NTLM\_NEGOTIATE\_OEM
- NTLMSSP\_NEGOTIATE\_UNICODE

```
00000000: 33 82 8a e2 3...

AV Pair 1 - NetBIOS Server name:

000000000: 53 00 65 00 72 00 76 00 65 00 72 00 S.e.r.v.e.r.
```

AV Pair 2 - NetBIOS Domain name:

00000000: 44 00 6f 00 6d 00 61 00 69 00 6e 00 D.o.m.a.i.n.

#### 4.2.4.1 Calculations

# 4.2.4.1.1 NTOWFv2() and LMOWFv2()

The LMOWFv2() and The NTOWFv2() are defined in section 3.3.2. When calculating the LMOWFv2 or NTOWFv2, using the values above, then NTOWFv2("Password", "User", "Domain") is:

```
0000000: 0c 86 8a 40 3b fd 7a 93 a3 00 le f2 2e f0 2e 3f ...@;.........
```

# 4.2.4.1.2 Session Base Key

The SessionBaseKey is specified in section 3.3.2. Using the values above:

```
0000000: 8d e4 0c ca db c1 4a 82 f1 5c b0 ad 0d e9 5c a3 .....J..\....\.
```

## 4.2.4.1.3 Temp

Temp is specified in section 3.2.2. Using the values above:

#### 4.2.4.2 Results

#### 4.2.4.2.1 LMv2 Response

The LmChallengeResponse is specified in section 3.3.2. Using the values above:

```
0000000: 86 c3 50 97 ac 9c ec 10 25 54 76 4a 57 cc cc 19 ......%TvJW...
```

81 / 99

[MS-NLMP] — v20131025 NT LAN Manager (NTLM) Authentication Protocol

Copyright © 2013 Microsoft Corporation.

## 4.2.4.2.2 NTLMv2 Response

The NTChallengeResponse is specified in section 3.3.2. Using the values above, the response (section 2.2.2.8) is:

```
0000000: 68 cd 0a b8 51 e5 1c 96 aa bc 92 7b eb ef 6a 1c h═...Q......{..j.
```

# 4.2.4.2.3 Encrypted Session Key

RC4 encryption of the RandomSessionKey with the KeyExchangeKey:

```
0000000: c5 da d2 54 4f c9 79 90 94 ce 1c e9 0b c9 d0 3e ...To.y......>
```

# 4.2.4.3 Messages

The <u>CHALLENGE MESSAGE</u> (section <u>2.2.1.2</u>):

The <u>AUTHENTICATE MESSAGE</u> (section <u>2.2.1.3</u>):

```
0000000: 4e 54 4c 4d 53 53 50 00 03 00 00 18 00 18 00 NTLMSSP.....
0000010: 6c 00 00 054 00 54 00 84 00 00 00 0c 00 0c 01 1···T·T·ä······
0000020: 48 00 00 00 08 00 08 00 54 00 00 10 00 10 00 H········T······
                                                       \ . . . . . . . . . . . . . 5 . . .
0000030: 5c 00 00 00 10 00 10 00 d8 00 00 00 35 82 88 e2
                                                       ··(····D·o·m·a·
0000040: 05 01 28 0a 00 00 00 0f 44 00 6f 00 6d 00 61 00
0000050: 69 00 6e 00 55 00 73 00 65 00 72 00 43 00 4f 00
                                                       i·n·U·s·e·r·C·O·
0000060: 4d 00 50 00 55 00 54 00 45 00 52 00 86 c3 50 97
                                                       M \cdot P \cdot U \cdot T \cdot E \cdot R \cdot ... P.
                                                       ....%TvJW.....
0000070: ac 9c ec 10 25 54 76 4a 57 cc cc 19 aa aa aa
0000080: aa aa aa aa 68 cd 0a b8 51 e5 1c 96 aa bc 92 7b
                                                       ....h=..Q......{
                                                       δηj.....
0000090: eb ef 6a 1c 01 01 00 00 00 00 00 00 00 00 00
00000B0: 02 00 0c 00 44 00 6f 00 6d 00 61 00 69 00 6e 00
                                                       ····D·o·m·a·i·n·
0000000: 01 00 0c 00 53 00 65 00 72 00 76 00 65 00 72 00
                                                       ····S·e·r·v·e·r·
00000D0: 00 00 00 00 00 00 00 c5 da d2 54 4f c9 79 90
                                                       .....TO.y.
00000E0: 94 ce 1c e9 0b c9 d0 3e
                                                       .....>
```

#### 4.2.4.4 GSS\_WrapEx Examples

The GSS\_WrapEx() is specified in section <u>3.4.6</u>. The following data is part of the security context state for the NTLM Session.

# SeqNum for the message:

```
0000000: 00 00 00 00 ....
```

Plaintext data where conf\_req\_flag == TRUE and sign == TRUE:

```
0000000: 50 00 6c 00 61 00 69 00 6e 00 74 00 65 00 78 00 P·l·a·i·n·t·e·x·
0000010: 74 00 t
```

The sealkey is created using SEALKEY() (section 3.4.5.3):

MD5(ConcatenationOf(RandomSessionKey, "session key to client-to-server sealing key magic constant")):

```
0000000: 59 f6 00 97 3c c4 96 0a 25 48 0a 7c 19 6e 4c 58 Y.•.<-..*%H•.•nLX
```

The signkey is created using SIGNKEY() (section 3.4.5.2):

MD5(ConcatenationOf(RandomSessionKey, "session key to client-to-server signing key magic constant")):

```
0000000: 47 88 dc 86 1b 47 82 f3 5d 43 fd 98 fe 1a 2d 39 G...•G..]C...•-9
```

The output message data and signature is created using SEAL() specified in section 3.4.3. Output\_message will contain conf\_state == TRUE, signed == TRUE and data:

#### Data:

```
0000000: 54 e5 01 65 bf 19 36 dc 99 60 20 c1 81 1b 0f 06 \, T.*e.*6..`...*** 0000010: fb 5f
```

Checksum: HMAC MD5(SigningKey, ConcatenationOf(SeqNum, Message))[0..7]:

```
0000000: 70 35 28 51 f2 56 43 09 p5(Q.VC•
```

Checksum: RC4(Checksum above):

```
0000000: 7f b3 8e c5 c5 5d 49 76 .....]Iv
```

## Signature:

```
0000000: 01 00 00 00 7f b3 8e c5 c5 5d 49 76 00 00 00 .....]Iv....
```

# **5** Security

# **5.1 Security Considerations for Implementers**

Implementers should be aware that NTLM does not support any recent cryptographic methods, such as AES or SHA-256. It uses **cyclic redundancy check (CRC)** or message digest algorithms ([RFC1321]) for integrity, and it uses RC4 for encryption. Deriving a key from a password is as specified in [RFC1320] and [FIPS46-2]. Therefore, applications are generally advised not to use NTLM.<74>

The NTLM server does not require the NTLM client to send the MIC, but sending the MIC when the timestamp is present greatly increases security. Although implementations of NLMP will work without support for MIC, they will be vulnerable to message tampering.

# **5.2 Index of Security Parameters**

Security parameter	Section
MD4/MD5 usage in NTLM v1	3.3.1
MD4/MD5 usage in NTLM v2	3.3.2
MD5/RC4 usage during session security	3.4

# 6 Appendix A: Cryptographic Operations Reference

In the algorithms provided in this documentation, pseudocode is provided to illustrate the process used to compute keys and perform other cryptographic operations prior to protocol exchange. The following table defines the general purpose functions and operations used in this pseudocode.

Functions	Description	Section
AddAVPair(T, Id, Value)	An auxiliary function that is used to manage AV pairs in NTLM messages. It is defined as follows.	3.2.5.1.1
	AddAvPair(T, Id, Value) {    STRING T    USHORT Id    STRING Value    T = ConcatenationOf(T, Id)    T = ConcatenationOf(T, Length(Value))    T = ConcatenationOf(T, Value) }	
ComputeResponse()	A function that computes the NT response, LM responses, and key exchange key from the response keys and challenge.	3.1.5.1.2, 3.2.5.1.2, 3.3.1, 3.3.2
ConcatenationOf(string1, string2, stringN)	Indicates the left-to-right concatenation of the string parameters, from the first string to the <i>Nn</i> th. Any numbers are converted to strings and all numeric conversions to strings retain all digits, even nonsignificant ones. The result is a string. For example, ConcatenationOf(0x00122, "XYZ", "Client") results in the string "00122XYZClient."	3.3.1, 3.3.2, 3.4.2, 3.4.3, 3.4.4, 3.4.5.1, 3.4.5.2, 3.4.5.3
CRC32(M)	Indicates a 32-bit CRC calculated over M.	<u>3.4.3</u> , <u>3.4.4</u>
DES(K, D)	Indicates the encryption of an 8-byte data item D with the 7-byte key K using the Data Encryption Standard (DES) algorithm in Electronic Codebook (ECB) mode. The result is 8 bytes in length ([FIPS46-2]).	3.3.1, 3.4.5.1
DESL(K, D)	Indicates the encryption of an 8-byte data item D with the 16-byte key K using the Data Encryption Standard Long (DESL) algorithm. The result is 24 bytes in length. DESL(K, D) is computed as follows.  ConcatenationOf( DES(K[06], D), \DES(K[713], D), DES(\ConcatenationOf(K[1415], Z(5)), D));  Note K[] implies a key represented as a character array.	3.3.1
GetVersion()	An auxiliary function that returns an operating system version-specific value (section 2.2.2.8).	3.1.5.1.1, 3.1.5.1.2, 3.2.5.1.1, 3.2.5.1.2
LMGETKEY(U, D)	Retrieve the user's LM response key from the server database ( <b>directory</b> or local database).	3.2.5.1.2

Functions	Description	Section
NTGETKEY(U, D)	Retrieve the user's NT response key from the server database.	3.2.5.1.2
HMAC(K, M)	Indicates the encryption of data item M with the key K using the HMAC algorithm ([RFC2104]).	3.3.2, 3.4.4
HMAC_MD5(K, M)	Indicates the computation of a 16-byte HMAC-keyed MD5 message digest of the byte string M using the key K.	3.3.2, 3.4.4
KXKEY(K, LM, SC)	Produces a key exchange key from the session base key, LM response and server challenge as defined in the sections KXKEY, SIGNKEY, and SEALKEY.	3.1.5.1.2, 3.2.5.1.2, 3.4.5.1
LMOWF()	Computes a one-way function of the user's password to use as the response key. NTLM v1 and NTLM v2 define separate LMOWF() functions in the NTLM v1 authentication and NTLM v2 authentication sections, respectively.	3.1.5.1.2, 3.3.1, 3.3.2
MD4(M)	Indicates the computation of an MD4 message digest of the null-terminated byte string M ([RFC1320]).	3.3.1, 3.3.2
MD5(M)	Indicates the computation of an MD5 message digest of the null-terminated byte string M ([RFC1321]).	3.3.1, 3.3.2, 3.4.4, 3.4.5.2, 3.4.5.3
MD5_HASH(M)	Indicates the computation of an MD5 message digest of a binary blob ([RFC4121] section 4.1.1.2).	
NIL	A zero-length string.	3.1.5.1.1, 3.1.5.1.2, 3.2.5.1.1, 3.2.5.2.2, 3.4.5.2
NONCE(N)	Indicates the computation of an <i>N</i> -byte cryptographic-strength random number. <b>Note</b> The NTLM Authentication Protocol does not define the statistical properties of the random number generator. It is left to the discretion of the implementation to define the strength requirements of the NONCE(N) operation.	3.1.5.1.2, 3.2.5.1.1, 3.4.3
NTOWF()	Computes a one-way function of the user's password to use as the response key. NTLM v1 and NTLM v2 define separate NTOWF() functions in the NTLM v1 authentication and NTLM v2 authentication sections, respectively.	3.1.5.1.2, 3.3.1, 3.3.2
RC4(H, D)	The RC4 Encryption Algorithm. To obtain this stream cipher that is licensed by RSA Data Security, Inc., contact this company.  Indicates the encryption of data item D with the current session or message key state, using the RC4 algorithm. H is the handle to a key state structure initialized by RC4INIT.	3.4.3, 3.4.4
RC4K(K,D)	Indicates the encryption of data item D with the key K using the RC4 algorithm.	3.1.5.1.2, 3.4.4

Functions	Description	Section
	<b>Note</b> The key sizes for RC4 encryption in NTLM are defined in sections KXKEY, SIGNKEY, and SEALKEY, where they are created.	
RC4Init(H, K)	Initialization of the RC4 key and handle to a key state structure for the session.	3.1.5.1.2, 3.2.5.1.2
SEALKEY(F, K, string1)	Produces an encryption key from the session key as defined in sections KXKEY, SIGNKEY, and SEALKEY.	3.1.5.1.2, 3.4.5.3
SIGNKEY(flag, K, string1)	Produces a signing key from the session key as defined in sections KXKEY, SIGNKEY, and SEALKEY.	3.1.5.1.2, 3.4.5.2
Currenttime	Indicates the retrieval of the current time as a 64-bit value, represented as the number of 100-nanosecond ticks elapsed since midnight of January 1st, 1601 (UTC).	3.1.5.1.2
UNICODE(string)	Indicates the 2-byte little-endian byte order encoding of the Unicode UTF-16 representation of string. The Byte Order Mark (BOM) is not sent over the wire.	3.3.1, 3.3.2
UpperCase(string)	Indicates the uppercase representation of string.	3.3.1, 3.3.2
Z(N)	Indicates the creation of a byte array of length $N$ . Each byte in the array is initialized to the value zero.	3.3.1, 3.3.2

# 7 Appendix B: Product Behavior

The information in this specification is applicable to the following Microsoft products or supplemental software. References to product versions include released service packs:

- Windows NT operating system
- Windows 2000 operating system
- Windows XP operating system
- Windows Server 2003 operating system
- Windows Vista operating system
- Windows Server 2008 operating system
- Windows 7 operating system
- Windows Server 2008 R2 operating system
- Windows 8 operating system
- Windows Server 2012 operating system
- Windows 8.1 operating system
- Windows Server 2012 R2 operating system

Exceptions, if any, are noted below. If a service pack or Quick Fix Engineering (QFE) number appears with the product version, behavior changed in that service pack or QFE. The new behavior also applies to subsequent service packs of the product unless otherwise specified. If a product edition appears with the product version, behavior is different in that product edition.

Unless otherwise specified, any statement of optional behavior in this specification that is prescribed using the terms SHOULD or SHOULD NOT implies product behavior in accordance with the SHOULD or SHOULD NOT prescription. Unless otherwise specified, the term MAY implies that the product does not follow the prescription.

<1> Section 1.3: Only Windows NT clients initiate requests for the LM version of the protocol. All Microsoft Windows servers still accept it if properly configured.

<2> Section 1.3.1: It is possible, with the Windows implementation of connectionless NTLM, for messages protected by NTLM session security to precede the completion of the established NTLM session, but such message orderings do not occur in practice.

<3> Section 1.4: When authenticating a domain account with NTLM, Windows uses Netlogon ([MS-APDS]) to have the DC take the challenge and the client's response, and validate the user authentication against the DC's user database.

<4> Section 1.6: Windows applications that use Negotiate ([MS-SPNG]) may authenticate via NTLM if Kerberos is not available. Authenticating via NTLM would occur if either the client or server are down-level (running Windows NT 4.0 or earlier) systems, if the server is not joined to a domain, if the application is using a **remote procedure call (RPC)** interface that uses NTLM directly, or if the administrator has not configured Kerberos properly. An implementer who wants to support these scenarios in which Kerberos does not work would need to implement NTLM.

- <5> Section 2.2.1.1: The Version field is NOT sent or accessed by Windows NT or Windows 2000. Windows NT and Windows 2000 assume that the Payload field started immediately after WorkstationBufferOffset. Since all references into the Payload field are by offset from the start of the message (not from the start of the Payload field), Windows NT and Windows 2000 can correctly interpret messages with Version fields.
- <a href="mailto:</a> <a href="mailto:section-2.2.1.1"><a href="mai
- <7> Section 2.2.1.2: The Version field is NOT sent or accessed by Windows NT or Windows 2000. Windows NT and Windows 2000 assume that the Payload field started immediately after TargetInfoBufferOffset. Since all references into the Payload field are by offset from the start of the message (not from the start of the Payload field), Windows NT and Windows 2000 can correctly interpret messages with Version fields.
- <8> Section 2.2.1.3: Although the protocol allows authentication to succeed if the client provides either LmChallengeResponse or NtChallengeResponse, Windows implementations provide both.
- <9> Section 2.2.1.3: The Version field is NOT sent or consumed by Windows NT or Windows 2000. Windows NT and Windows 2000 assume that the Payload field started immediately after NegotiateFlags. Since all references into the Payload field are by offset from the start of the message (not from the start of the Payload field), Windows NT and Windows 2000 can correctly interpret messages constructed with Version fields.
- <10> Section 2.2.1.3: The MIC field is omitted in Windows NT, Windows 2000, Windows XP, and Windows Server 2003.
- <11> Section 2.2.2.1: MsvAvDnsTreeName AV\_PAIR type is not supported in Windows NT and Windows 2000.
- <12> Section 2.2.2.1: MsvAvFlags AV\_PAIR type is not supported in Windows NT and Windows 2000.
- <13> Section 2.2.2.1: Not supported in Windows NT, Windows 2000, Windows XP, Windows Server 2003, Windows Vista, Windows Server 2008, Windows 7 or Windows Server 2008 R2.
- <14> Section 2.2.2.1: MsvAvTimestamp AV\_PAIR type is not supported in Windows NT, Windows 2000, Windows XP, and Windows Server 2003.
- <15> Section 2.2.2.1: MsvAvSingleHost AV\_PAIR type is not supported in Windows NT, Windows 2000, Windows XP, and Windows Server 2003.
- <16> Section 2.2.2.1: MsvAvTargetName AV\_PAIR type is not supported in Windows NT, Windows 2000, Windows XP, Windows Server 2003, Windows Vista, or Windows Server 2008.
- <17> Section 2.2.2.1: MsvChannelBindings AV\_PAIR type is not supported in Windows NT, Windows 2000, Windows XP, Windows Server 2003, Windows Vista, or Windows Server 2008.
- <18> Section 2.2.2.2: No version of Windows processes this field when sent on the wire.
- <19> Section 2.2.2.2: Windows NT, Windows 2000, Windows XP, Windows Server 2003, and Windows Vista do not create or send the **CustomData** field. The **CustomData** field is not processed when sent on the wire.

- <20> Section 2.2.2.2: Windows NT, Windows 2000, Windows XP, Windows Server 2003, and Windows Vista do not create or send the MachineID. The MachineID is not processed when sent on the wire.
- <21> Section 2.2.2.5: Windows 7, Windows Server 2008 R2, Windows 8, Windows Server 2012, Windows 8.1, and Windows Server 2012 R2 support only 128-bit session key negotiation by default; therefore this bit is always be set.
- <22> Section 2.2.2.5: The NTLMSSP\_NEGOTIATE\_VERSION flag is not supported in Windows NT and Windows 2000. This flag is used for debug purposes only.
- <23> Section 2.2.2.5: The NTLMSSP\_NEGOTIATE\_EXTENDED\_SESSIONSECURITY is not set in the NEGOTIATE\_MESSAGE to the server and the CHALLENGE\_MESSAGE to the client in Windows NT Server 4.0 SP3.
- <24> Section 2.2.2.5: The NTLMSSP\_NEGOTIATE\_OEM\_WORKSTATION\_SUPPLIED flag is not supported in Windows NT and Windows 2000.
- <25> Section 2.2.2.5: The NTLMSSP\_NEGOTIATE\_OEM\_DOMAIN\_SUPPLIED flag is not supported in Windows NT and Windows 2000.
- <26> Section 2.2.2.5: Windows sends this bit for anonymous connections, but a Windows-based NTLM server does not use this bit when establishing the session.
- <27> Section 2.2.2.5: Windows NTLM clients can set this bit. No versions of Windows NTLM servers support it, so this bit is never used.
- <28> Section 2.2.2.10: NTLMSSP\_NEGOTIATE\_VERSION cannot be negotiated in Windows NT, Windows 2000, and Windows XP SP1.
- <29> Section 2.2.2.10: For Windows XP SP2 and Windows Server 2003, the value of this field is WINDOWS\_MAJOR\_VERSION\_5. For Windows Vista, Windows Server 2008, Windows 7, Windows Server 2008 R2, Windows 8, Windows Server 2012, Windows 8.1, and Windows Server 2012 R2 the value of this field is WINDOWS MAJOR VERSION 6.
- <30> Section 2.2.2.10: For Windows Vista and Windows Server 2008, the value of this field is WINDOWS\_MINOR\_VERSION\_0. For Windows XP SP2, Windows 7, and Windows Server 2008 R2, the value of this field is WINDOWS\_MINOR\_VERSION\_1. For Windows Server 2003, Windows 8, and Windows Server 2012, the value of this field is WINDOWS\_MINOR\_VERSION\_2. For Windows 8.1 and Windows Server 2012 R2, the value of this field is WINDOWS\_MINOR\_VERSION\_3.
- <31> Section 3.1.1.1: The default value of this state variable is TRUE. Windows NT Server 4.0 SP3 does not support providing NTLM instead of LM responses.
- <32> Section 3.1.1.1: The default value of this state variable is FALSE. ClientBlocked is not supported in Windows NT, Windows 2000, Windows XP, Windows Server 2003, Windows Vista, and Windows Server 2008.
- <33> Section 3.1.1.1: The default value of this state variable is NULL. ClientBlockExceptions is not supported in Windows NT, Windows 2000, Windows XP, Windows Server 2003, Windows Vista, and Windows Server 2008.
- <34> Section 3.1.1.1: In Windows NT, Windows 2000, Windows XP, Windows Server 2003, Windows Vista, and Windows Server 2008 this variable is set to FALSE. In Windows 7, Windows Server 2008 R2, Windows 8, Windows Server 2012, Windows 8.1, and Windows Server 2012 R2, this variable is set to TRUE.

- <35> Section 3.1.1.1: In Windows NT 4.0 and Windows 2000, the maximum lifetime for the challenge is 30 minutes. In Windows XP, Windows Server 2003, Windows Vista, Windows Server 2008, Windows 7, Windows Server 2008 R2, Windows 8, Windows Server 2012, Windows 8.1, and Windows Server 2012 R2, the maximum lifetime is 36 hours.
- <36> Section 3.1.1.2: Windows exposes these logical parameters to applications through the SSPI interface on Windows.
- <37> Section 3.1.1.2: ClientSuppliedTargetName is not supported in Windows NT, Windows 2000, Windows XP, Windows Server 2003, Windows Vista, and Windows Server 2008.
- <38> Section 3.1.1.2: ClientChannelBindingsUnhashed is not supported in Windows NT, Windows 2000, Windows XP, Windows Server 2003, Windows Vista, and Windows Server 2008.
- <39> Section 3.1.1.2: Not supported in Windows NT, Windows 2000, Windows XP, Windows Server 2003, Windows Vista, Windows Server 2008, Windows 7 or Windows Server 2008 R2.
- <40> Section 3.1.4: This functionality is not supported in Windows NT, Windows 2000, Windows XP, Windows Server 2003, Windows Vista, and Windows Server 2008.
- <41> Section 3.1.5.1.1: This functionality is not supported in Windows NT, Windows 2000, Windows XP, Windows Server 2003, Windows Vista, and Windows Server 2008.
- <42> Section 3.1.5.1.2: Not supported by Windows NT, Windows 2000, Windows XP, and Windows Server 2003.
- <43> Section 3.1.5.1.2: This functionality is not supported in Windows NT, Windows 2000, Windows XP, Windows Server 2003, Windows Vista, and Windows Server 2008.
- <44> Section 3.1.5.1.2: Not supported in Windows NT, Windows 2000, Windows XP, and Windows Server 2003.
- <45> Section 3.1.5.1.2: This functionality is not supported in Windows NT, Windows 2000, Windows XP, Windows Server 2003, Windows Vista, and Windows Server 2008.
- <a href="46"><46> Section 3.1.5.1.2:</a> Not supported in Windows NT, Windows 2000, Windows XP, Windows Server 2003, Windows Vista, Windows Server 2008, Windows 7 or Windows Server 2008 R2.
- <47> Section 3.1.5.2: Connectionless is not supported in Windows 7, Windows Server 2008 R2, Windows 8, Windows Server 2012, Windows 8.1, or Windows Server 2012 R2.
- <48> Section 3.1.5.2.1: This functionality is not supported in Windows NT, Windows 2000, Windows XP, Windows Server 2003, Windows Vista, and Windows Server 2008.
- <49> Section 3.1.5.2.1: This functionality is not supported in Windows NT, Windows 2000, Windows XP, Windows Server 2003, Windows Vista, and Windows Server 2008.
- <50> Section 3.1.5.2.1: Not supported by Windows NT, Windows 2000, Windows XP, and Windows Server 2003.
- <51> Section 3.1.5.2.1: Not supported in Windows NT, Windows 2000, Windows XP, and Windows Server 2003.
- <52> Section 3.1.5.2.1: This functionality is not supported in Windows NT, Windows 2000, Windows XP, Windows Server 2003, Windows Vista, and Windows Server 2008.
- <53> Section 3.1.5.2.1: Not supported in Windows NT, Windows 2000, Windows XP, Windows Server 2003, Windows Vista, Windows Server 2008, Windows 7 or Windows Server 2008 R2.

- <54> Section 3.2.1.1: The default value of this state variable is FALSE. ServerBlock is not supported in Windows NT, Windows 2000, Windows XP, Windows Server 2003, Windows Vista or Windows Server 2008.
- <55> Section 3.2.1.1: In Windows NT, Windows 2000, Windows XP, Windows Server 2003, Windows Vista, and Windows Server 2008 this variable is set to FALSE. In Windows 7, Windows Server 2008 R2, Windows 8, Windows Server 2012, Windows 8.1, and Windows Server 2012 R2 this variable is set to TRUE.
- <56> Section 3.2.1.2: This functionality is not supported in Windows NT, Windows 2000, Windows XP, Windows Server 2003, Windows Vista, and Windows Server 2008.
- <57> Section 3.2.1.2: This functionality is not supported in Windows NT, Windows 2000, Windows XP, Windows Server 2003, Windows Vista, and Windows Server 2008.
- <58> Section 3.2.5.1.1: This functionality is not supported in Windows NT, Windows 2000, Windows XP, Windows Server 2003, Windows Vista, and Windows Server 2008.
- <59> Section 3.2.5.1.1: Windows NT will set NTLMSSP\_NEGOTIATE\_TARGET\_INFO only if NTLMSSP\_NEGOTIATE\_EXTENDED\_SESSIONSECURITY is set. Windows 2000, Windows XP, and Windows Server 2003 will set NTLMSSP\_NEGOTIATE\_TARGET\_INFO only if NTLMSSP\_NEGOTIATE\_EXTENDED\_SESSIONSECURITY or NTLMSSP\_REQUEST\_TARGET is set.
- <60> Section 3.2.5.1.2: ServerBlock is not supported in Windows NT, Windows 2000, Windows XP, Windows Server 2003, Windows Vista, and Windows Server 2008.
- <61> Section 3.2.5.1.2: This functionality is not supported in Windows NT, Windows 2000, Windows XP, Windows Server 2003, Windows Vista, and Windows Server 2008.
- <62> Section 3.2.5.1.2: Not supported in Windows NT, Windows 2000, Windows XP, Windows Server 2003, Windows Vista, Windows Server 2008, Windows 7 or Windows Server 2008 R2.
- <a><63> Section 3.2.5.1.2: MIC fields are not supported in Windows NT, Windows 2000, Windows XP, and Windows Server 2003.</a>
- <64> Section 3.2.5.1.2: Supported by Windows NT, Windows 2000 and Windows XP.
- <65> Section 3.2.5.2: Connectionless NTLM is not supported in Windows 7, Windows Server 2008 R2, Windows 8, Windows Server 2012, Windows 8.1, and Windows Server 2012 R2.
- <a href="example:266">< Section 3.2.5.2.2:</a> This functionality is not supported in Windows NT, Windows 2000, Windows XP, Windows Server 2003, Windows Vista, and Windows Server 2008.
- <a href="Mindows XP"><67> Section 3.2.5.2.2:</a> This functionality is not supported in Windows NT, Windows 2000, Windows XP, Windows Server 2003, Windows Vista, and Windows Server 2008.
- <68> Section 3.2.5.2.2: Not supported in Windows NT, Windows 2000, Windows XP, and Windows Server 2003.
- <69> Section 3.2.5.2.2: Supported by Windows NT, Windows 2000 and Windows XP.
- <70> Section 3.2.5.2.2: This functionality is not supported in Windows NT, Windows 2000, Windows XP, Windows Server 2003, Windows Vista, and Windows Server 2008.
- <71> Section 3.2.5.2.2: Not supported in Windows NT, Windows 2000, Windows XP, Windows Server 2003, Windows Vista, Windows Server 2008, Windows 7 or Windows Server 2008 R2.

<72> Section 3.3.1: If the client sends a domain that is unknown to the server, the server tries to perform the authentication against the local database.

<73> Section 3.3.2: If the client sends a domain that is unknown to the server, the server tries to perform the authentication against the local database.

<74> Section 5.1: NTLM domain considerations are as follows:

Microsoft DCs determine the minimum security requirements for NTLM authentication between a Windows client and the local Windows domain. Based on the minimum security settings in place, the DC can either allow or refuse the use of LM, NTLM, or NTLM v2 authentication, and servers can force the use of extended session security on all messages between the client and server. In a Windows domain, the DC controls domain level security settings through the use of Windows Group Policy, which replicates security policies to clients and servers throughout the local domain.

Domain-level security policies dictated by Windows Group Policy must be supported on the local system for authentication to take place. During NTLM authentication, clients and servers exchange NTLM capability flags that specify what levels of security they are able to support. If either the client or server's level of security support is less than the security policies of the domain, the authentication attempt is refused by the computer with the higher level of minimum security requirements. This is important for interdomain authentication where differing security policies may be enforced on either domain, and the client or server may not be able to support the security policies of the other's domain.

NTLM security levels are as follows:

The security policies exchanged by the server and client can be set independently of the DC minimum security requirements dictated by Windows Group Policy. Higher local security policies can be exchanged by a client and server in a domain with low minimum security requirements in connection-oriented authentication during the capability flags exchange. However, during connectionless (datagram-oriented) authentication, it is not possible to exchange higher local security policies because they are strictly enforced by Windows Group Policy. Local security policies that are set independently of the DC are subordinate to domain-level security policies for clients authenticating to a server on the local domain; therefore, it is not possible to use local-system policies that are less secure than domain-level policies.

Stand-alone servers that do not have a DC to authenticate clients set their own minimum security requirements.

NTLM security levels determine the minimum security settings allowed on a client, server, or DC to authenticate in an NTLM domain. The security levels cannot be modified in Windows NT 4.0 SP3 by setting this registry key to one of the following security level values.

HKEY\_LOCAL\_MACHINE\System\CurrentControlSet\Control\Lsa\LMCompatibilityLevel

# Security-level descriptions:

**0:** Server sends LM and NTLM response and never uses extended session security. Clients use LM and NTLM authentication, and never use extended session security. DCs accept LM, NTLM, and NTLM v2 authentication.

1: Servers use NTLM v2 session security if it is negotiated. Clients use LM and NTLM authentication and use extended session security if the server supports it. DCs accept LM, NTLM, and NTLM v2 authentication.

93 / 99

- 2: Server sends NTLM response only. Clients use only NTLM authentication and use extended session security if the server supports it. DCs accept LM, NTLM, and NTLM v2 authentication.
- **3:** Server sends NTLM v2 response only. Clients use NTLM v2 authentication and use extended session security if the server supports it. DCs accept LM, NTLM, and NTLM v2 authentication.
- **4:** DCs refuse LM responses. Clients use NTLM authentication and use extended session security if the server supports it. DCs refuse LM authentication but accept NTLM and NTLM v2 authentication.
- **5:** DCs refuse LM and NTLM responses, and accept only NTLM v2. Clients use NTLM v2 authentication and use extended session security if the server supports it. DCs refuse NTLM and LM authentication, and accept only NTLM v2 authentication.

# 8 Change Tracking

This section identifies changes that were made to the [MS-NLMP] protocol document between the August 2013 and November 2013 releases. Changes are classified as New, Major, Minor, Editorial, or No change.

The revision class **New** means that a new document is being released.

The revision class **Major** means that the technical content in the document was significantly revised. Major changes affect protocol interoperability or implementation. Examples of major changes are:

- A document revision that incorporates changes to interoperability requirements or functionality.
- An extensive rewrite, addition, or deletion of major portions of content.
- The removal of a document from the documentation set.
- Changes made for template compliance.

The revision class **Minor** means that the meaning of the technical content was clarified. Minor changes do not affect protocol interoperability or implementation. Examples of minor changes are updates to clarify ambiguity at the sentence, paragraph, or table level.

The revision class **Editorial** means that the language and formatting in the technical content was changed. Editorial changes apply to grammatical, formatting, and style issues.

The revision class **No change** means that no new technical or language changes were introduced. The technical content of the document is identical to the last released version, but minor editorial and formatting changes, as well as updates to the header and footer information, and to the revision summary, may have been made.

Major and minor changes can be described further using the following change types:

- New content added.
- Content updated.
- Content removed.
- New product behavior note added.
- Product behavior note updated.
- Product behavior note removed.
- New protocol syntax added.
- Protocol syntax updated.
- Protocol syntax removed.
- New content added due to protocol revision.
- Content updated due to protocol revision.
- Content removed due to protocol revision.
- New protocol syntax added due to protocol revision.

- Protocol syntax updated due to protocol revision.
- Protocol syntax removed due to protocol revision.
- New content added for template compliance.
- Content updated for template compliance.
- Content removed for template compliance.
- Obsolete document removed.

Editorial changes are always classified with the change type Editorially updated.

Some important terms used in the change type descriptions are defined as follows:

- **Protocol syntax** refers to data elements (such as packets, structures, enumerations, and methods) as well as interfaces.
- Protocol revision refers to changes made to a protocol that affect the bits that are sent over the wire.

The changes made to this document are listed in the following table. For more information, please contact <a href="mailto:protocol@microsoft.com">protocol@microsoft.com</a>.

Section	Tracking number (if applicable) and description	Major change (Y or N)	Change type
2.2.1.1 NEGOTIATE MESSAGE	67284 Clarified the flags set values compared to the unset values for DomainNameFields and WorkstationFields.	N	Content updated.
2.2.1.3 AUTHENTICATE MESSAGE	67291 Removed misleading references to null terminator for DomainName and Workstation.	N	Content updated.
2.2.2.10 VERSION	69152 Changed description of the ProductMinorVersion field to add WINDOWS_MINOR_VERSION_3 to the table of possible values. Modified product behavior note to update information about ProductMinorVersion field values.	Y	Content updated.
3.2.5.1.2 Server Receives an AUTHENTICATE MESSAGE from the Client	69205 Added information describing that regardless of whether or not the client is an ANONYMOUS user, if the security features selected by the client are not strong enough for the server security policy, the server MUST return an error to the calling application.	Y	Content updated.
3.4.6 GSS WrapEx() Call	67293 Removed reference to unused, unimplemented FQOP.	Y	Content updated.

# 9 Index

A	Data model - abstract
	client
Abstract data model	overview 40
client	variables
overview 40	exposed 41
variables	<u>internal</u> 40
exposed 41	server
internal 40	<u>overview</u> 49
server	variables
<u>overview</u> 49	exposed 49
variables	internal 49
exposed 49	session security 61
internal 49	_
session security 61	E
Applicability 14	
AUTHENTICATE MESSAGE message 22	Examples
Authentication	common values 73
<u>NTLMv1</u> 58	cryptographic values for validation 73
<u>NTLMv2</u> 59	NTLM over Server Message Block (SMB) 72
AV PAIR message 28	NTLMv1
	authentication
С	GSS WrapEx 76
	messages 76
Call flow	overview 74
connectionless 13	client challenge
connection-oriented 12	GSS WrapEx 79
overview 11	messages 79
Capability negotiation 14	overview 77
CHALLENGE MESSAGE message 19	NTLMv2
<u>Change tracking</u> 95	authentication
Client	GSS WrapEx 82
abstract data model	messages 82
<u>overview</u> 40	overview 80
variables	_
exposed 41	F
internal 40	
higher-layer triggered events 42	<u>Fields - vendor-extensible</u> 14
initialization 42	
<u>local events</u> 48	G
message processing	Classes 7
connectionless 47	Glossary 7
connection-oriented 43	GSS_GetMICEx()
overview 43	call 70
sequencing rules	signature creation 71
connectionless 47	GSS_UnwrapEx()
connection-oriented 43	call 69
overview 43	signature creation 70 GSS_VerifyMICEx()
timer events 48	call 71
timers 42	signature creation 71
Common values example 73 Confidentiality 63	GSS_WrapEx()
	call 68
Connection exignted call flow 13	signature creation 69
Connection-oriented call flow 12	<u>signature creation</u> 03
Cryptographic	н
operations reference 85	••
values for validation example 73	Higher-layer triggered events
n	client 42
D	CHOIL TE

97 / 99

[MS-NLMP] — v20131025 NT LAN Manager (NTLM) Authentication Protocol

Copyright © 2013 Microsoft Corporation.

server 50	example 77
I	GSS WrapEx example 79 messages example 79
Incolors autor accounts accounts and outlines 04	overview 58
<u>Implementer - security considerations</u> 84 <u>Index of security parameters</u> 84	NTLMv2 authentication 59
Informative references 10	example 80
Initialization	GSS WrapEx example 82
client 42	messages example 82
server 50	overview 58
Introduction 7	NTLMv2 CLIENT CHALLENGE message 35
W.	NTLMv2 RESPONSE message 36
K	0
KXKEY (section 3.4.5 65, section 3.4.5.1 66)	O .
101121 ( <u>366601131113</u> 03) <u>36660113111312</u> 00)	Overview (synopsis) 10
L	
	P
LM RESPONSE message 31	
LMv2 RESPONSE message 31	Parameters - security index 84
Local events	Preconditions 14
client 48 server 57	Prerequisites 14 Product behavior 88
<u>server</u> 57	Troduct Bellavior 00
M	R
Message processing	References
client	informative 10
connectionless 47 connection-oriented 43	normative 9 Relationship to other protocols 13
overview 43	Restriction Encoding message 29
	Nestriction Encoding message 25
Server	
server connectionless 56	S
connectionless 56 connection-oriented 50	s
connectionless 56 connection-oriented 50 overview 50	SEALKEY ( <u>section 3.4.5</u> 65, <u>section 3.4.5.3</u> 67)
connectionless 56 connection-oriented 50 overview 50 Messages	SEALKEY (section 3.4.5 65, section 3.4.5.3 67) Security
connectionless 56 connection-oriented 50 overview 50  Messages syntax 15	SEALKEY (section 3.4.5 65, section 3.4.5.3 67) Security implementer considerations 84
connectionless 56 connection-oriented 50 overview 50 Messages	SEALKEY (section 3.4.5 65, section 3.4.5.3 67) Security implementer considerations 84 parameter index 84
connectionless 56 connection-oriented 50 overview 50  Messages syntax 15	SEALKEY (section 3.4.5 65, section 3.4.5.3 67) Security implementer considerations 84 parameter index 84 session 61
connectionless 56 connection-oriented 50 overview 50  Messages syntax 15 transport 15	SEALKEY (section 3.4.5 65, section 3.4.5.3 67) Security implementer considerations 84 parameter index 84
connectionless 56 connection-oriented 50 overview 50  Messages syntax 15 transport 15  N  NEGOTIATE message 32	SEALKEY (section 3.4.5 65, section 3.4.5.3 67) Security implementer considerations 84 parameter index 84 session 61 Sequencing rules client connectionless 47
connectionless 56 connection-oriented 50 overview 50  Messages syntax 15 transport 15  N  NEGOTIATE message 32 NEGOTIATE MESSAGE message 16	SEALKEY (section 3.4.5 65, section 3.4.5.3 67) Security implementer considerations 84 parameter index 84 session 61 Sequencing rules client connectionless 47 connection-oriented 43
connectionless 56 connection-oriented 50 overview 50  Messages syntax 15 transport 15  N  NEGOTIATE message 32 NEGOTIATE MESSAGE message 16 Normative references 9	SEALKEY (section 3.4.5 65, section 3.4.5.3 67) Security implementer considerations 84 parameter index 84 session 61 Sequencing rules client connectionless 47 connection-oriented 43 overview 43
connectionless 56 connection-oriented 50 overview 50  Messages syntax 15 transport 15  N  NEGOTIATE message 32 NEGOTIATE MESSAGE message 16 Normative references 9 NTLM	SEALKEY (section 3.4.5 65, section 3.4.5.3 67) Security implementer considerations 84 parameter index 84 session 61 Sequencing rules client connectionless 47 connection-oriented 43 overview 43 server
connectionless 56 connection-oriented 50 overview 50  Messages syntax 15 transport 15  N  NEGOTIATE message 32 NEGOTIATE MESSAGE message 16 Normative references 9 NTLM authentication call flow 11	SEALKEY (section 3.4.5 65, section 3.4.5.3 67) Security implementer considerations 84 parameter index 84 session 61 Sequencing rules client connectionless 47 connection-oriented 43 overview 43 server connectionless 56
connectionless 56 connection-oriented 50 overview 50  Messages syntax 15 transport 15  N  NEGOTIATE message 32 NEGOTIATE MESSAGE message 16 Normative references 9 NTLM authentication call flow 11 connectionless call flow 13	SEALKEY (section 3.4.5 65, section 3.4.5.3 67) Security implementer considerations 84 parameter index 84 session 61 Sequencing rules client connectionless 47 connection-oriented 43 overview 43 server connectionless 56 connection-oriented 50
connectionless 56 connection-oriented 50 overview 50  Messages syntax 15 transport 15  N  NEGOTIATE message 32 NEGOTIATE MESSAGE message 16 Normative references 9 NTLM authentication call flow 11	SEALKEY (section 3.4.5 65, section 3.4.5.3 67) Security implementer considerations 84 parameter index 84 session 61 Sequencing rules client connectionless 47 connection-oriented 43 overview 43 server connectionless 56
connectionless 56 connection-oriented 50 overview 50  Messages syntax 15 transport 15  N  NEGOTIATE message 32 NEGOTIATE MESSAGE message 16 Normative references 9 NTLM authentication call flow 11 connectionless call flow 13 connection-oriented call flow 12 over Server Message Block (SMB) example 72 NTLM RESPONSE message 35	SEALKEY (section 3.4.5 65, section 3.4.5.3 67) Security implementer considerations 84 parameter index 84 session 61 Sequencing rules client connectionless 47 connection-oriented 43 overview 43 server connectionless 56 connection-oriented 50 overview 50
connectionless 56 connection-oriented 50 overview 50  Messages syntax 15 transport 15  N  NEGOTIATE message 32 NEGOTIATE MESSAGE message 16 Normative references 9 NTLM authentication call flow 11 connectionless call flow 13 connection-oriented call flow 12 over Server Message Block (SMB) example 72 NTLM RESPONSE message 35 NTLMheader message 15	SEALKEY (section 3.4.5 65, section 3.4.5.3 67) Security implementer considerations 84 parameter index 84 session 61 Sequencing rules client connectionless 47 connection-oriented 43 overview 43 server connectionless 56 connection-oriented 50 overview 50 Server abstract data model overview 49
connectionless 56 connection-oriented 50 overview 50  Messages syntax 15 transport 15  N  NEGOTIATE message 32 NEGOTIATE MESSAGE message 16 Normative references 9 NTLM authentication call flow 11 connectionless call flow 13 connection-oriented call flow 12 over Server Message Block (SMB) example 72 NTLM RESPONSE message 35 NTLMheader message 15 NTLMSSP MESSAGE SIGNATURE structure 37	SEALKEY (section 3.4.5 65, section 3.4.5.3 67) Security implementer considerations 84 parameter index 84 session 61 Sequencing rules client connectionless 47 connection-oriented 43 overview 43 server connectionless 56 connection-oriented 50 overview 50 Server abstract data model overview 49 variables
connectionless 56 connection-oriented 50 overview 50  Messages syntax 15 transport 15  N  NEGOTIATE message 32 NEGOTIATE MESSAGE message 16 Normative references 9 NTLM authentication call flow 11 connectionless call flow 13 connection-oriented call flow 12 over Server Message Block (SMB) example 72 NTLM RESPONSE message 35 NTLMHeader message 15 NTLMSSP MESSAGE SIGNATURE structure 37 NTLMSSP MESSAGE SIGNATURE EXTENDED SESS	SEALKEY (section 3.4.5 65, section 3.4.5.3 67) Security implementer considerations 84 parameter index 84 session 61 Sequencing rules client connectionless 47 connection-oriented 43 overview 43 server connectionless 56 connection-oriented 50 overview 50 Server abstract data model overview 49 variables exposed 49
connectionless 56 connection-oriented 50 overview 50  Messages syntax 15 transport 15  N  NEGOTIATE message 32 NEGOTIATE MESSAGE message 16 Normative references 9 NTLM authentication call flow 11 connectionless call flow 13 connection-oriented call flow 12 over Server Message Block (SMB) example 72 NTLM RESPONSE message 35 NTLMHeader message 15 NTLMSSP MESSAGE SIGNATURE structure 37 NTLMSSP MESSAGE SIGNATURE EXTENDED SESS IONSECURITY message 37	SEALKEY (section 3.4.5 65, section 3.4.5.3 67) Security implementer considerations 84 parameter index 84 session 61 Sequencing rules client connectionless 47 connection-oriented 43 overview 43 server connectionless 56 connection-oriented 50 overview 50 Server abstract data model overview 49 variables exposed 49 internal 49
connectionless 56 connection-oriented 50 overview 50  Messages syntax 15 transport 15  N  NEGOTIATE message 32 NEGOTIATE MESSAGE message 16 Normative references 9 NTLM authentication call flow 11 connectionless call flow 13 connection-oriented call flow 12 over Server Message Block (SMB) example 72 NTLM RESPONSE message 35 NTLMHeader message 15 NTLMSSP MESSAGE SIGNATURE structure 37 NTLMSSP MESSAGE SIGNATURE EXTENDED SESS	SEALKEY (section 3.4.5 65, section 3.4.5.3 67) Security implementer considerations 84 parameter index 84 session 61 Sequencing rules client connectionless 47 connection-oriented 43 overview 43 server connectionless 56 connection-oriented 50 overview 50 Server abstract data model overview 49 variables exposed 49
connectionless 56 connection-oriented 50 overview 50  Messages syntax 15 transport 15  N  NEGOTIATE message 32 NEGOTIATE MESSAGE message 16 Normative references 9 NTLM authentication call flow 11 connectionless call flow 13 connection-oriented call flow 12 over Server Message Block (SMB) example 72 NTLM RESPONSE message 35 NTLMheader message 15 NTLMSSP MESSAGE SIGNATURE structure 37 NTLMSSP MESSAGE SIGNATURE EXTENDED SESS IONSECURITY message 37 NTLMSSP MESSAGE SIGNATURE preNTLMv2 message 37 NTLMSSP MESSAGE SIGNATURE preNTLMv2 message 37 NTLMSSP MESSAGE SIGNATURE preNTLMv2 message 37 NTLMV1	SEALKEY (section 3.4.5 65, section 3.4.5.3 67) Security implementer considerations 84 parameter index 84 session 61 Sequencing rules client connectionless 47 connection-oriented 43 overview 43 server connectionless 56 connection-oriented 50 overview 50 Server abstract data model overview 49 variables exposed 49 internal 49 higher-layer triggered events 50 initialization 50 local events 57
connectionless 56 connection-oriented 50 overview 50  Messages syntax 15 transport 15  N  NEGOTIATE message 32 NEGOTIATE MESSAGE message 16 Normative references 9 NTLM authentication call flow 11 connectionless call flow 13 connection-oriented call flow 12 over Server Message Block (SMB) example 72 NTLM RESPONSE message 35 NTLMSSP MESSAGE SIGNATURE structure 37 NTLMSSP MESSAGE SIGNATURE EXTENDED SESS IONSECURITY message 37 NTLMSSP MESSAGE SIGNATURE preNTLMv2 message 37 NTLMSSP MESSAGE SIGNATURE preNTLMv2 message 37 NTLMV1 authentication 58	SEALKEY (section 3.4.5 65, section 3.4.5.3 67) Security implementer considerations 84 parameter index 84 session 61 Sequencing rules client connectionless 47 connection-oriented 43 overview 43 server connectionless 56 connection-oriented 50 overview 50 Server abstract data model overview 49 variables exposed 49 internal 49 higher-layer triggered events 50 initialization 50 local events 57 message processing
connectionless 56 connection-oriented 50 overview 50  Messages syntax 15 transport 15  N  NEGOTIATE message 32 NEGOTIATE MESSAGE message 16 Normative references 9 NTLM authentication call flow 11 connectionless call flow 13 connection-oriented call flow 12 over Server Message Block (SMB) example 72 NTLM RESPONSE message 35 NTLMBSP MESSAGE SIGNATURE structure 37 NTLMSSP MESSAGE SIGNATURE EXTENDED SESS IONSECURITY message 37 NTLMSSP MESSAGE SIGNATURE preNTLMv2 message 37 NTLMSSP MESSAGE SIGNATURE preNTLMv2 message 37 NTLMV1 authentication 58 example 74	SEALKEY (section 3.4.5 65, section 3.4.5.3 67) Security implementer considerations 84 parameter index 84 session 61 Sequencing rules client connectionless 47 connection-oriented 43 overview 43 server connectionless 56 connection-oriented 50 overview 50 Server abstract data model overview 49 variables exposed 49 internal 49 higher-layer triggered events 50 initialization 50 local events 57 message processing connectionless 56
connectionless 56 connection-oriented 50 overview 50  Messages syntax 15 transport 15  N  NEGOTIATE message 32 NEGOTIATE MESSAGE message 16 Normative references 9 NTLM authentication call flow 11 connectionless call flow 13 connection-oriented call flow 12 over Server Message Block (SMB) example 72 NTLM RESPONSE message 35 NTLMSSP MESSAGE SIGNATURE structure 37 NTLMSSP MESSAGE SIGNATURE EXTENDED SESS IONSECURITY message 37 NTLMSSP MESSAGE SIGNATURE preNTLMv2 message 37 NTLMSSP MESSAGE SIGNATURE preNTLMv2 message 37 NTLMV1 authentication 58 example 74 GSS WrapEx example 76	SEALKEY (section 3.4.5 65, section 3.4.5.3 67) Security implementer considerations 84 parameter index 84 session 61 Sequencing rules client connectionless 47 connection-oriented 43 overview 43 server connectionless 56 connection-oriented 50 overview 50 Server abstract data model overview 49 variables exposed 49 internal 49 higher-layer triggered events 50 initialization 50 local events 57 message processing connectionless 56 connection-oriented 50
connectionless 56 connection-oriented 50 overview 50  Messages syntax 15 transport 15  N  NEGOTIATE message 32 NEGOTIATE MESSAGE message 16 Normative references 9 NTLM authentication call flow 11 connectionless call flow 13 connection-oriented call flow 12 over Server Message Block (SMB) example 72 NTLM RESPONSE message 35 NTLMBSP MESSAGE SIGNATURE structure 37 NTLMSSP MESSAGE SIGNATURE EXTENDED SESS IONSECURITY message 37 NTLMSSP MESSAGE SIGNATURE preNTLMv2 message 37 NTLMSSP MESSAGE SIGNATURE preNTLMv2 message 37 NTLMV1 authentication 58 example 74	SEALKEY (section 3.4.5 65, section 3.4.5.3 67) Security implementer considerations 84 parameter index 84 session 61 Sequencing rules client connectionless 47 connection-oriented 43 overview 43 server connectionless 56 connection-oriented 50 overview 50 Server abstract data model overview 49 variables exposed 49 internal 49 higher-layer triggered events 50 initialization 50 local events 57 message processing connectionless 56

```
connectionless 56
    connection-oriented 50
    overview 50
  timer events 57
  timers 50
Session security
  abstract data model 61
  confidentiality 63
  GSS_GetMICEx()
    call 70
    signature creation 71
  GSS_UnwrapEx()
    call 69
    signature creation 70
  GSS_VerifyMICEx()
    call 71
    signature creation 71
  GSS_WrapEx()
    call 68
    signature creation 69
  integrity 62
  KXKEY (section 3.4.5 65, section 3.4.5.1 66)
  over<u>view</u> 61
  SEALKEY (<u>section 3.4.5</u> 65, <u>section 3.4.5.3</u> 67)
  signature functions
    overview 63
    with extended 64
    without extended 63
  SIGNKEY (section 3.4.5 65, section 3.4.5.2 67)
Signature functions
  overview 63
  with extended 64
  without extended 63
SIGNKEY (section 3.4.5 65, section 3.4.5.2 67)
Standards assignments 14
Structures - NTLMSSP MESSAGE SIGNATURE 37
Syntax 15
Т
Timer events
  client 48
  server 57
Timers
  client 42
  server 50
Tracking changes 95
Transport 15
Triggered events - higher-layer
  client 42
  server 50
Vendor-extensible fields 14
VERSION message 38
Versioning 14
```