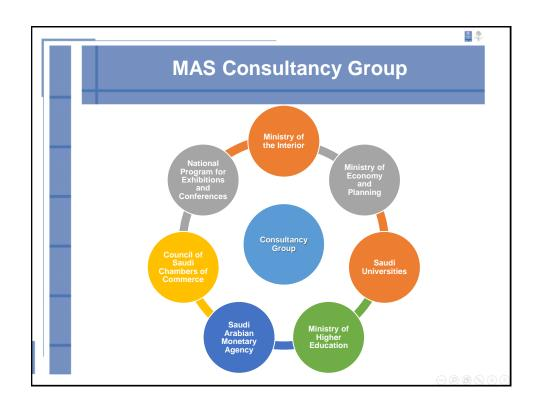


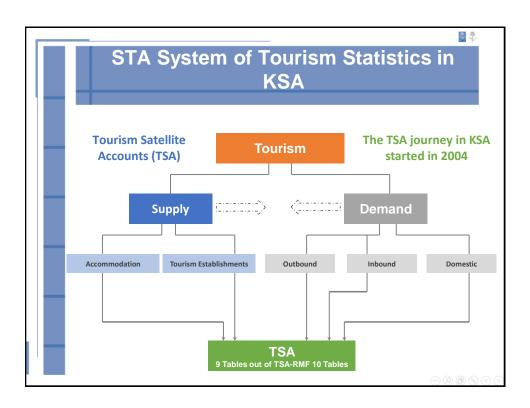
Contents

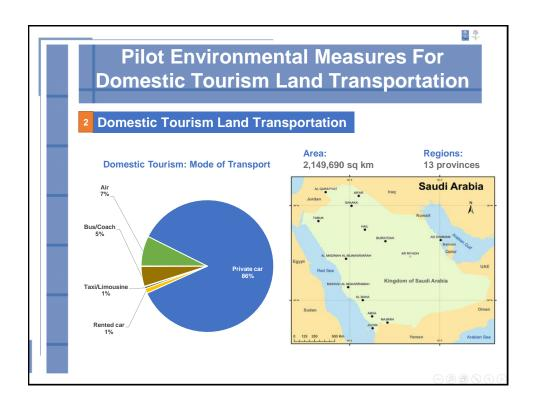
- System of Tourism Statistics in the KSA
 - > MAS Center: Background
 - > Main Data Sources for Tourism in the KSA
- Pilot Environmental Measures For Tourism
 - > Domestic Tourism Land Transportation
- ***** Conclusion and Recommendations

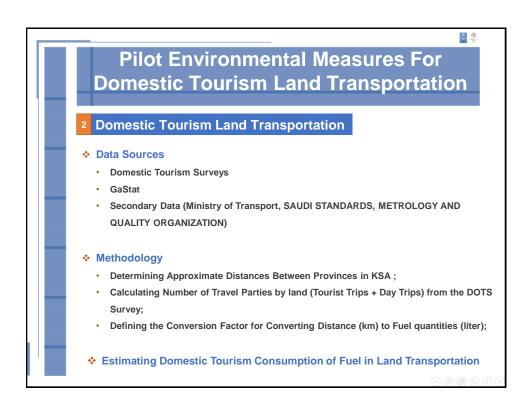
Tourism Information and Research Centre (MAS) Vision The leadership in providing accurate and timely information, and achieving excellence in research to support tourism decision-making. Mission Collecting, managing and analyzing tourism data, information and statistics; conducting excellent research and tourism studies; and disseminate them to partners to contribute effectively to the development of sustainable tourism in the Kingdom of Saudi Arabia.

Institutional Platform Establishing a dedicated Tourism Information and Research Centre (MAS) for the first time in the region (2002) by SCTH. Using MOU's Memorandum of Understanding with other government agencies to insure coordination and support. Set up MAS consultancy group, to insure coordination and alliance with key stakeholders (2006).





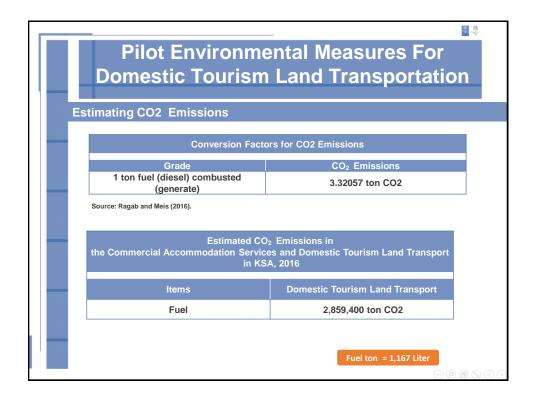




Ar		ome	ot E estic	: То	uris	m L	and	d Tr	ans	por	tati	on	
	Riyadh	Qassim	Makkah	Madinah	Eastern	Assir	Jazan	Najran	Baha	Tabuk	Hail	Jouf	Northern
Riyadh	-	338	880	869	389	1,051	1,245	979	1,040	1,310	641	1,207	1,048
Qassim	338	-	867	531	756	1,409	1,418	1,336	1,077	974	305	1,113	954
Makkah	880	867	-	427	1,292	661	699	945	336	1,117	888	1,347	1,506
Madinah	869	531	427	-	1,287	1,068	1,135	1,336	775	690	461	929	1,088
Eastern	389	756	1,292	1,287	-	1,446	1,639	1,373	1,452	1,681	1,053	1,207	1,048
Assir	1,051	1,409	661	1,068	1,446	-	192	279	331	1,797	1,529	1,959	2,156
Jazan	1,245	1,418	699	1,135	1,639	192	-	473	500	1,825	1,596	2,064	2,223
Najran	979	1,336	945	1,336	1,373	279	473	-	610	2,076	1,641	2,205	2,046
Baha	1,040	1,077	336	775	1,452	331	500	610	-	1,466	1,211	1,704	1,863
Tabuk	1,310	974	1,117	690	1,681	1,797	1,825	2,076	1,466	-	669	475	633
Hail	641	305	888	461	1,053	1,529	1,596	1,641	1,211	669	-	908	1,067
Jouf	1,207	1,113	1,347	929	1,207	1,959	2,064	2,205	1,704	475	908	-	159
Northern	1,048	954	1,506	1,088	1,048	2,156	2,223	2,046	1,863	633	1,067	159	-

	D	ome	ot E	: То	uris	m L	and	d Tr	ans	por		on	2
Origin Destination	Riyadh	Qassim	Makkah	Madinah	Eastern	Assir	Jazan	Najran	Baha	Tabuk	Hail	Jouf	Northern
Riyadh	-	249,684	275,952	31,879	297,099	422,459	72,570	75,520	6,171	71,970	27,307	70,381	28,618
Qassim	1,523,293	-	1,080,093	1,003,574	446,744	1,321,862	393,345	249,812	161,496	277,370	18,919	37,466	27,077
Makkah	142,773	69,949	-	514,669	229,896	47,757	25,120	19,395	18,948	102,860	21,368	24,055	13,987
Madinah	147,767	33,067	37,018	-	23,657	2,701	-	16,183	-	14,655	77,023	46,511	24,091
Eastern	713,893	91,468	106,604	18,708	-	112,583	39,076	21,577	1,651	17,014	6,612	41,343	33,229
Assir	140,282	20,760	342,189	22,033	37,057	-	135,568	131,680	19,563	205,698	3,306	3,101	2,102
Jazan	14,428	12,665	60,471	34,381	7,503	8,103	-	3,596	1,302	137,689	9,919	53,151	26,277
Najran	38,861	93,553	16,345	13,252	11,203	2,701	-	-	-	9,159	253,241	34,391	15,360
Baha	12,023	15,123	4,328	-	33,137	5,402	-	3,596	-	18,319	2,204	48,422	18,836
Tabuk	54,996	2,462	119,712	1,969	8,145	532,688	26,814	38,563	434	-	1,102	-	-
Hail	65,354	3,520	21,553	-	12,842	113,503	4,585	2,601	-	1,832	-	-	1,051
Jouf	17,918	5,632	235,672	15,221	19,821	33,332	2,791	3,596	-	26,173	2,204	-	1,051
Northern	892	8,795	3,572	-	4,309	-	-	-	1	1,832	5,510	87,201	-

	Domestic Tourism	ental Measures For Land Transportation					
		nsumption of Fuel in Land Transportat					
Fuei	•	el it takes to travel a certain distance.					
	Passenger Car Lat	pel Fuel Economy Limits					
	Grade	Fuel Economy					
	Excellent	14.7 km/l					
	Very Good	14.2 km/l					
	Good	13.6 km/l					
	Average	13.0 km/l					
	Poor	12.5 km/l					
	Average	13.6 km/l					
Si	ource: SAUDI STANDARDS, METROLOGY AND QUAL Domestic Tourism Consumption of	ITY ORGANIZATION Fuel in Land Transportation in KSA, 2016					
	Item	Domestic Tourism Consumption					
		1.005 million liter					





- Countries that have A TSA are already covering around 50% of the Key statistical domains of the MST (e.g. data on Visitor movements, Tourism activity and expenditure, Tourism characteristic industries, Tourism employment);
- The pervious showed KSA experience examines partially some environmental impacts of tourism, however it does not provide a "Statistical Framework" for the MST;
- A very important question needs to be addressed is:

"How can a country provide environmental measurers for tourism based on the TSA when it does not have environmental accounts (SEEA)?"

2 2

Conclusion and Recommendations

- A pilot study is required to answer the previous question;
- More efforts are needed to encourage the National Statistical Authorities to develop the SEEA and linking it to TSA;
- Multi-stakeholder partnerships are to be developed for facing the new data challenges for the MST.

