

(12) United States Design Patent (10) Patent No.:

Liou

(54) GOLF CLUB HEAD

US D505,465 S

** May 24, 2005 (45) Date of Patent:

()		
(75)	Inventor:	Jethro Liou, Walnut, CA (US)
(73)	Assignee:	Trophy Sports, Inc., City of Industry, CA (US)
(**)	Term:	14 Years
(21)	Appl. No.:	29/198,332
(22)	123 . 4.	Tom 20 2004

(22) Filed: Jan. 28, 2004

(52) U.S. Cl. D21/733

473/324-331, 343-346

(56)**References Cited**

U.S. PATENT DOCUMENTS

D349,934	S	*	8/1994	Feche et al	D21/733
D410,053	\mathbf{S}	*	5/1999	$Wu\$	D21/733
D453,203	\mathbf{S}	*	1/2002	Madore et al	D21/752
D453,365	\mathbf{S}	*	2/2002	Carr et al	D21/752
D461,513	S	*	8/2002	Madore et al	D21/733

D465,535 S * 11/2002 Liou D21/752

* cited by examiner

Primary Examiner—Mitchell Siegel

(74) Attorney, Agent, or Firm-Squire, Sanders & Dempsey L.L.P.

(57)**CLAIM**

The ornamental design for a golf club head, as shown and described.

DESCRIPTION

FIG. 1 is a perspective view of a composite metal head with graphite cover golf club head showing my new design;

FIG. 2 is a top view of the golf club head of FIG. 1,

FIG. 3 is a front view of the golf club head of FIG. 1;

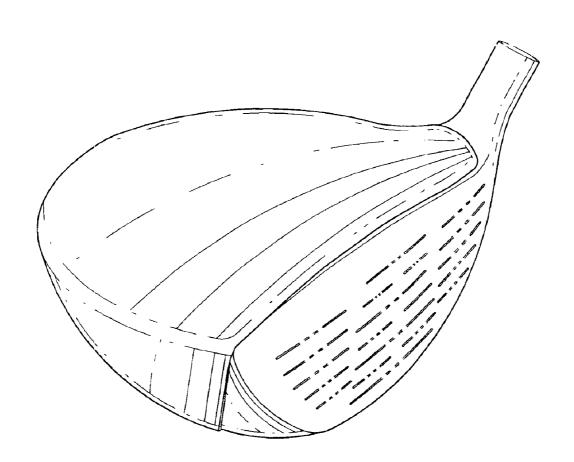
FIG. 4 is a bottom view of the gold club head of FIG. 1

FIG. 5 is a rear view of the golf club head of FIG. 1;

FIG. 6 is a left-side view of the golf club head of FIG. 1; and, FIG. 7 is right-side view of the golf club head of FIG. 1. The line patterns shown in broken lines on the hitting surface

depicted in FIGS. 1 and 3 are for illustrative purposes only and form no part of the claimed design.

1 Claim, 3 Drawing Sheets



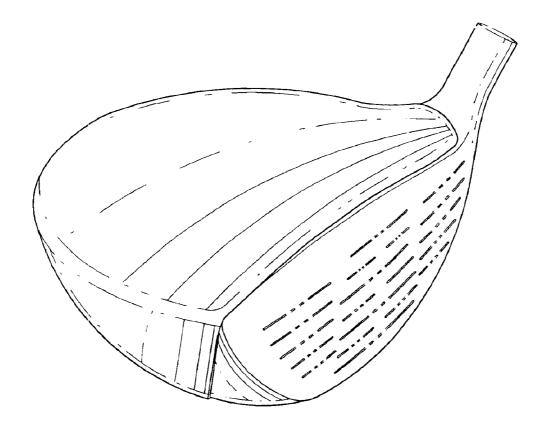


FIG. 1

FIG. 2

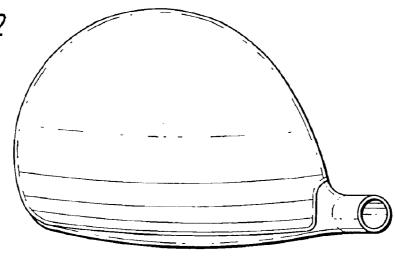
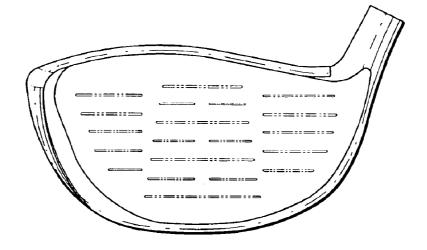


FIG. 3



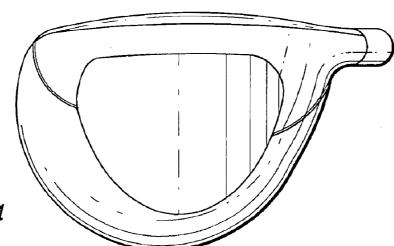


FIG. 4

