

US00D646665S

(12) United States Design Patent (10) Patent No.: Lijima (45) Date of Pate

(10) Patent No.: US D646,665 S (45) Date of Patent: ** Oct. 11, 2011

(54)	SPEAKER BOX						
(75)	Inventor:	Yoshimune Iijima, Tokyo (JP)					
(73)	Assignee:	Sony Corporation, Tokyo (JP)					
(**)	Term:	14 Years					
(21)	Appl. No.:	29/371,312					
(22)	Filed:	Dec. 28, 2010					
(51)	LOC (9) C	Cl 14-01					
(52)	U.S. Cl	D14/214					
(58)	Field of Classification Search D14/204,						
	D14/210–216, 172; 181/143–144, 147–148						
	1	81/150–153, 157, 198–199; 381/300–303,					
	381/306, 332–333, 336, 345, 361–364, 38						
	See application file for complete search history.						

(56) References Cited

U.S. PATENT DOCUMENTS

D230,489 S	nje	2/1974	Everett D14/214
4,281,738 A	¥	8/1981	Jackson 181/151
D376,149 S	¥.	12/1996	Moose D14/215
D442,942 S		5/2001	Tsuge
D471,534 S		3/2003	Suzuki et al.
D508,690 S		8/2005	Hioki
D553,120 S		10/2007	Yano
D570,829 S		6/2008	Matsuoka
D578,105 S		10/2008	Komiyama

D578,107 S		10/2008	Shimizu	
D585,424 S		1/2009	Yoneda	
D587,239 S	sic	2/2009	Raisanen et al	D14/214
D619,995 S		7/2010	Jha	

FOREIGN PATENT DOCUMENTS

JP D1143808 S 6/2002

Primary Examiner — Nanda Bondade

(74) Attorney, Agent, or Firm — Rader, Fishman & Grauer PLLC

(57) CLAIM

The ornamental design for a speaker box, as shown and described.

DESCRIPTION

FIG. 1 is a perspective view of a speaker box showing my new design:

FIG. 2 is a front elevational view thereof;

FIG. 3 is a rear elevational view thereof;

FIG. 4 is a left side elevational view thereof;

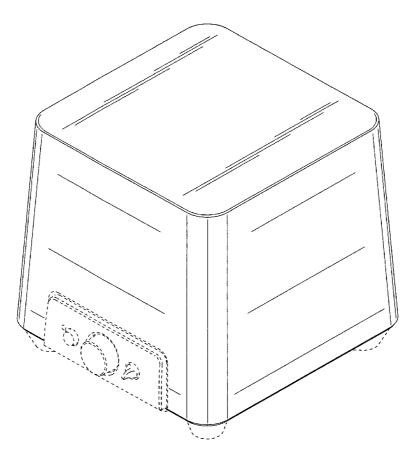
FIG. 5 is a right side elevational view thereof;

FIG. 6 is a top plan view thereof; and,

FIG. 7 is a bottom plan view thereof.

Portions in broken lines are for illustrative purposes only and form no part of the claimed design.

1 Claim, 7 Drawing Sheets



^{*} cited by examiner

FIG.1

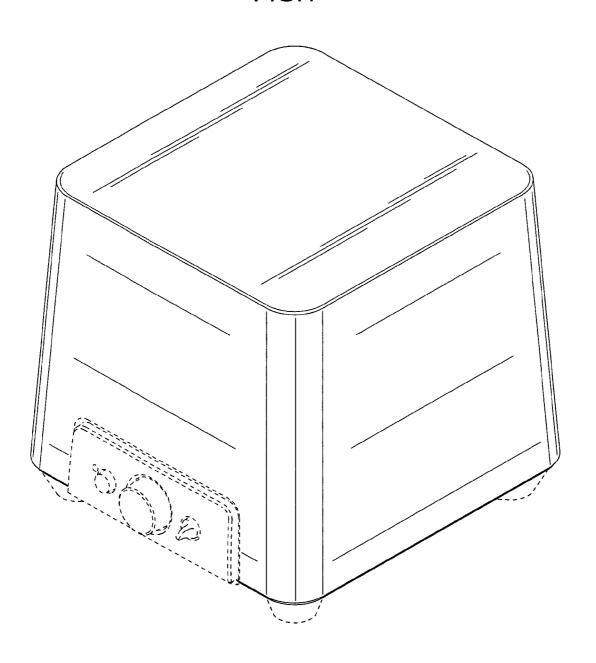


FIG.2

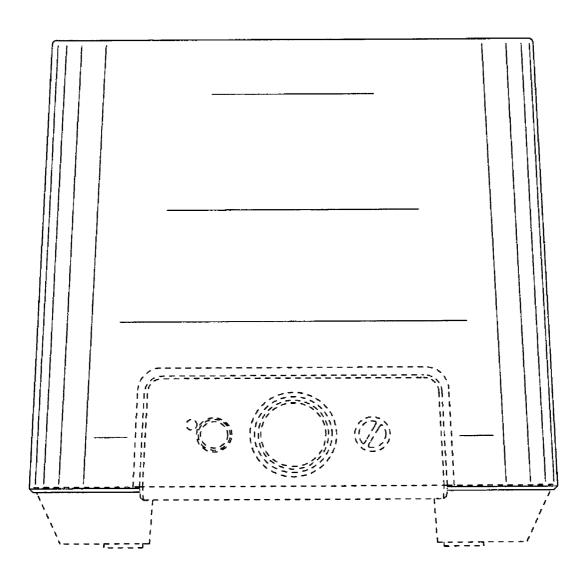


FIG.3

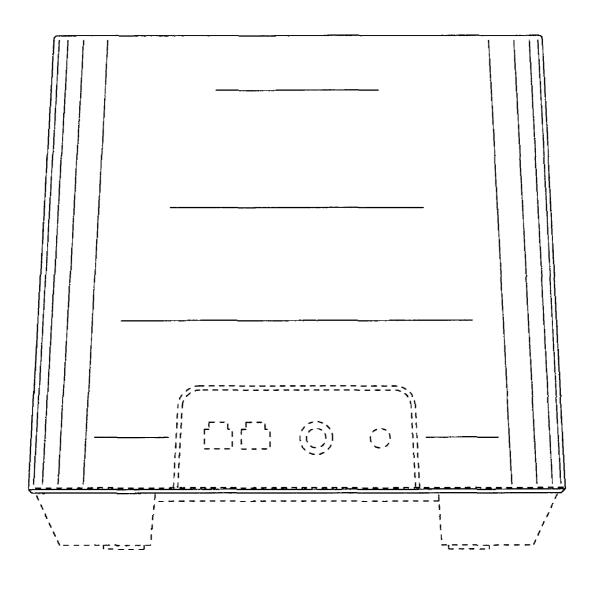


FIG.4

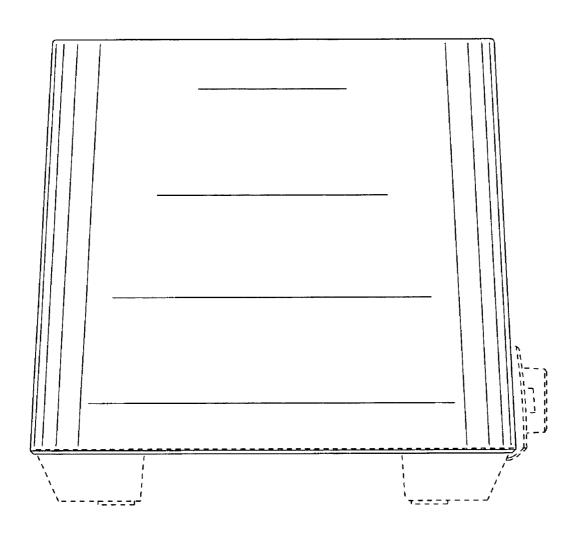


FIG.5

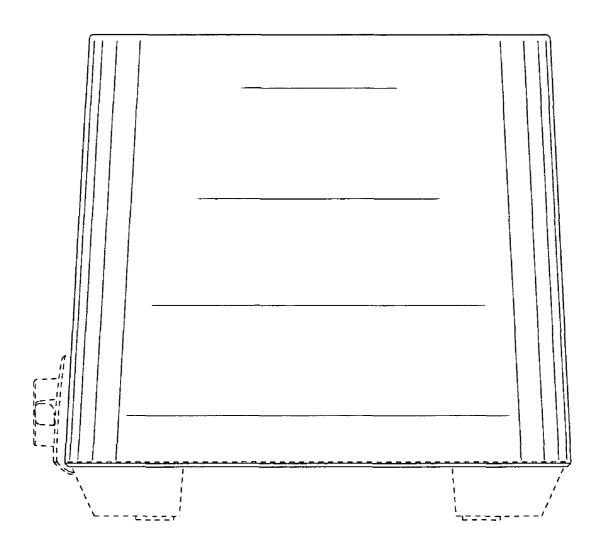


FIG.6

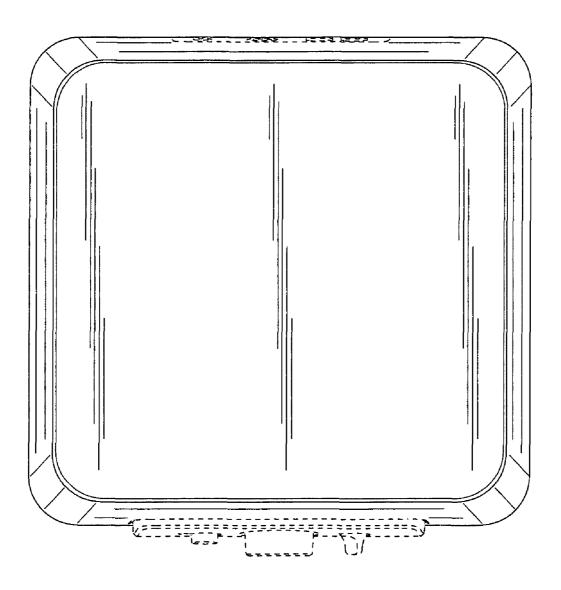


FIG.7

