Non-Interactive Threshold BBS+ From Pseudorandom Correlations

Sebastian Faust¹, Carmit Hazay³, David Kretzler¹, Leandro Rometsch², and Benjamin Schlosser¹

Technical University of Darmstadt, Germany {first.last}@tu-darmstadt.de
 Technical University of Darmstadt, Germany {first.last}@stud.tu-darmstadt.de
 Bar-Ilan University, Israel carmit.hazay@biu.ac.il

Abstract. The BBS+ signature scheme is one of the most prominent solutions for realizing anonymous credentials. Its prominence is due to properties like selective disclosure and efficient protocols for creating and showing possession of credentials. Traditionally, a single credential issuer produces BBS+ signatures, which poses significant risks due to a single point of failure.

In this work, we address this threat via a novel t-out-of-n threshold BBS+ protocol. Our protocol supports an arbitrary security threshold $t \leq n$ and works in the so-called preprocessing setting. In this setting, we achieve non-interactive signing in the online phase and sublinear communication complexity in the number of signatures in the offline phase, which, as we show in this work, are important features from a practical point of view. As it stands today, none of the widely studied signature schemes, such as threshold ECDSA and threshold Schnorr, achieve both properties simultaneously. To this end, we design specifically tailored presignatures that can be directly computed from pseudorandom correlations and allow servers to create signature shares without additional cross-server communication. Both our offline and online protocols are actively secure in the Universal Composability model. Finally, we evaluate the concrete efficiency of our protocol, including an implementation of the online phase and the expansion algorithm of the pseudorandom correlation generator (PCG) used during the offline phase. The online protocol without network latency takes less than 15ms for $t \leq 30$ and credentials sizes up to 10. Further, our results indicate that the influence of t on the online signing is insignificant, < 6% for $t \le 30$, and the overhead of the thresholdization occurs almost exclusively in the offline phase. Our implementation of the PCG expansion is the first considering correlations between more than 3 parties and shows that even for a committee size of 10 servers, each server can expand a correlation of up to 2¹⁶ presignatures in about 600 ms per presignature.

Keywords: Threshold Signature \cdot BBS+ \cdot Pseudorandom Correlation Functions \cdot Pseudorandom Correlation Generators

1 Introduction

Anonymous credentials schemes, as introduced by Chaum in 1985 [Cha85] and subsequently refined by a line of work [Che95, LRSW99, CL01, CL04, Cam06, CDHK15, CKL⁺15, BBDE19, YAY19, allow an issuing party to create credentials for users, which then can prove individual attributes about themselves without revealing their identities. The BBS+ signature scheme [ASM06, CDL16] named after the group signature scheme of Boneh, Boyen, and Shacham [BBS04] is one of the most prominent solutions for realizing anonymous credential schemes. Abstractly speaking, a BBS+ signature over a set of attributes constitutes credentials, and the holder of such a credential can prove possession of individual attributes using efficient zero-knowledge protocols. BBS+ signatures are particularly suited for anonymous credentials because of their appealing features, including the ability to sign an array of attributes while keeping the signature size constant, efficient protocols for blind signing, and efficient zero-knowledge proofs for selective disclosure of signed attributes (without having to reveal the signature). The importance of BBS+ is illustrated by the renewed attention in the research community [TZ23, DKL⁺23], several industrial implementations [Tri23, MAT23, Mic23], ongoing standardization efforts by the W3C Verifiable Credentials Group and IETF [LS23, LKWL23], and adaption in further real-world applications [ASM06, Che09, BL10, BL11, CDL16].

In traditional credential systems, the credential issuer who is in possession of the signing key constitutes a single point of failure. A powerful and widely adapted tool mitigating such a single point of failure is to distribute the cryptographic task (e.g., [Lin17, GG18, LN18, DKLS19, SA19, CCL+20, CGG+20, KG20, KMOS21, ANO+22, CLT22, CGRS23] and many more) via so-called threshold cryptography. Here, the cryptographic key is shared among a set of servers such that any subset of t servers can produce a signature, while the underlying signature scheme remains secure even if up to t-1 servers are corrupted. The thresholdization of digital signature schemes comes with significant overhead in computation, communication, and round complexity. This is particularly the case for randomized signature schemes, where a random secret nonce has to be generated among a set of servers. In the signing protocol, this nonce is then used together with the shared key to produce the signature. Concretely, for BBS+ signing, we require a distributed protocol to compute the exponentiation of the inverse of the secret key added to the random nonce securely.

The straightforward approach to compute the inverse is based on the inversion protocol by Bar-Ilan and Beaver [BB89] and requires server interaction. In order to strengthen the protection against failure and corruption, we assess it as likely for servers to be located in different jurisdictional and geographic regions. In such a setting, any additional communication round involves a significant performance overhead. Therefore, an ideal threshold BBS+ scheme has a non-interactive signing phase that enables servers to respond to signature requests without any cross-server interaction.

A popular approach in secure distributed computation to cope with the high complexities of protocols is to split the computation into an input-independent offline and input-dependent online phase [DPSZ12, NNOB12, WRK17a, WRK17b]. The offline phase provides precomputation material, which in the setting of a digital signature scheme is called presignatures [EGM96]. These presignatures are produced during idle times of the system and facilitate an efficient online phase. In recent years, Boyle et al. [BCGI18, BCG⁺19b, BCG⁺20a] put forth a novel concept to generate precomputation material called pseudorandom correlationbased precomputation (PCP). The main advantage of this concept is the generation of precomputation material in sublinear communication complexity in the amount of generated precomputation material. Recently, this technique also attracted interest for use in threshold signature protocols [ANO⁺22, KOR23]. In PCP, precomputed values are generated by a pseudorandom correlation generator (PCG) or a pseudorandom correlation function (PCF). These primitives include an interactive setup phase where short keys are generated and distributed. Then, in the evaluation phase, every party locally evaluates on its key and a common input. The outputs look pseudorandom but still satisfy some correlation, e.g., oblivious linear evaluation (OLE), oblivious transfer (OT), or multiplication triples.

1.1 Contribution

We propose a novel t-out-of-n threshold BBS+ signature scheme in the offline-online model with an arbitrary security threshold $t \le n$. The centerpiece of our protocol is the design of specifically tailored presignatures that can be directly instantiated from PCG or PCF evaluations and can be used by servers to create signature shares without any additional cross-server communication. This way, our scheme simultaneously provides a non-interactive online signing phase and an offline phase with sublinear communication complexity in the number of signatures. Thus, our protocol is the first threshold BBS+ signature scheme with non-interactive signing. Even for the widely studied signature schemes ECDSA and Schnorr, no threshold protocol exists that achieves both features simultaneously. Moreover, we are the first to present a PCG/PCF-based protocol that supports t-out-of-n threshold, while previous protocols support only n-out-of-n. We formally analyze the static security of all our protocols in the Universal Composability framework under active corruption.

We present two instantiations of the offline phase, one based on PCGs and one based on PCFs. Conceptually, PCFs are better suited than PCGs for preprocessing signatures as PCFs allow servers to compute presignatures only when needed. In contrast, PCGs require the generation of a large batch of presignatures at once that need to be stored on the server side. Nevertheless, existing PCG constructions provide better efficiency than PCF constructions. Therefore, we present protocols for both primitives.

Unlike prior work using silent preprocessing in the context of threshold signatures [ANO⁺22], we use the PCG and PCF primitive in a black-box way, allowing for a modular treatment. In this process, we identify several issues in using the primitives in a black-box way, extend the definitional frameworks ac-

cordingly, and prove the security of existing constructions under the adapted properties.

On a practical level, we provide an extensive evaluation of our protocol, including an implementation and experimental evaluation of the online phase and the seed expansion of the PCG-based offline phase. Since state-of-the-art PCF constructions lack concrete efficiency, we focus our evaluation on the PCG-based preprocessing. Given preprocessed presignatures, the total runtime of the online signing protocol is below 13.595 ms plus one round trip time of the slowest client-server connection for $t \leq 30$ signers and message arrays of size $k \leq 10$. Our benchmarks show that the influence of the number of signers on the runtime of the online protocol is minimal; increasing the number of signers from 2 to 30 increases the runtime by just 1.14% - 5.52% (for message array sizes between 2 and 50). Further, our results show that the cost of thresholdization occurs almost exclusively in the offline phase; a threshold signature on a single message array takes 7.536 ms in our protocol, while a non-threshold signature, including verification of the received signature, takes 7.248 ms; ignoring network delays which are the same in both settings. Our implementation of the PCG seed expansion is the first to consider more than 3 parties. In our benchmarks, we extend batches of up to 2^{16} presignatures for $2 \le n \le 10$ parties in both the *n*-out-of-*n* and the *t*-out-of-*n* setting. Even when considering the *t*-out-of-10 setting and batches of 2^{16} presignatures, the computation time per signature is roughly 600 ms. Our results show that the computation cost increases linearly with the number of parties and superlinear with the size of the presignature batches. However, our complexity analysis shows that the PCG key size and the communication of a distributed key generation protocol grow sublinear, leading to a trade-off between communication and computation complexity.

We summarize our contribution as follows:

- We propose the first threshold BBS+ scheme with a non-interactive online signing phase.
- Our scheme simultaneously achieves non-interactive online signing and sublinear communication in the offline phase. This combination is not achieved by the widely studied threshold protocols for ECDSA and Schnorr.
- We extend the definitional framework of PCGs and PCFs by introducing the notion of (strong) reusability for both primitives.
- We specify two instantiations for the offline phase, one based on PCGs and one based on PCFs.
- We prove the static security of our protocols in the Universal Composability framework with active corruption.
- We provide an evaluation of the whole protocol with the PCG-based precomputation.
- We provide an implementation and evaluation of the online phase and the PCG-based offline phase's seed expansion.

For the sake of presentation, we focus the main body on PCGs and present the definition of reusable PCFs and the PCF-based offline phase in the Appendix.

1.2 Technical Overview

BBS+ signatures. Let \mathbb{G}_1 , \mathbb{G}_2 , and \mathbb{G}_T be groups of prime order p with generators $g_1\in\mathbb{G}_1$ and $g_2\in\mathbb{G}_2$ and let map $\mathbf{e}:\mathbb{G}_1\times\mathbb{G}_2\to\mathbb{G}_T$ be a bilinear paring. A BBS+ signature on a message array $\{m_\ell\}_{\ell\in[k]}$ is a tuple (A,e,s) with $A=(g_1\cdot h_0^s\cdot\prod_{\ell\in[k]}h_\ell^{m_\ell})^{\frac{1}{x+e}}$ for random nonces $e,s\in_R\mathbb{Z}_p$, secret key $x\in\mathbb{Z}_p$ and a set of random elements $\{h_\ell\}_{\ell\in[0..k]}$ in \mathbb{G}_1 . To verify under public key g_2^x , check if $\mathbf{e}(A,g_2^x\cdot g_2^e)=\mathbf{e}(g_1\cdot h_0^s\cdot\prod_{\ell\in[k]}h_\ell^{m_\ell},g_2)$ (see Appendix A for a formal description).

Distributed inverse calculation. The main difficulty in thresholdizing the BBS+ signature algorithm comes from the signing operation requiring the computation of the inverse of x+s without leaking x. This highly non-linear operation is expensive to be computed in a distributed way. Similar challenges are known from other signature schemes relying on exponentiation (or a scalar multiplication in additive notion) of the inverse of secret values, e.g., ECDSA [AHS20, CGG⁺20, ANO⁺22, WMYC23, BS23]. The typical approach (cf. [BB89]) to compute $M^{\frac{1}{y}}$ for a group element M and a secret shared y is to separately open $B=M^a$ and $\delta=a\cdot y$ for a freshly shared random a. The desired result can be reconstructed by computing $M^{\frac{1}{y}}=B^{\frac{1}{\delta}}$.

Since δ is the product of two secret shared values, it still is a non-linear operation requiring interaction between the parties. Nevertheless, as δ is independent of the actual message, several such values can be precomputed in an offline phase. As explained next, a similar, yet more involved, approach can be applied to the BBS+ protocol, allowing an efficient, non-interactive online signing based on correlated precomputation material.

The threshold BBS+ online protocol. We describe a simplified, n-out-of-n version of our threshold BBS+ protocol. Assume a BBS+ secret key x, elements $\{h_\ell\}_{\ell\in[0..k]}$ in \mathbb{G}_1 , a random blinding factor $a\in\mathbb{Z}_p$ and n servers, each having access to a preprocessed tuple $(a_i,e_i,s_i,\delta_i,\alpha_i)\in\mathbb{Z}_p^5$, in the following called presignatures, such that

$$\delta = \sum_{i \in [n]} \delta_i = a(x+e), \qquad \sum_{i \in [n]} \alpha_i = as$$
for $a = \sum_{i \in [n]} a_i, \qquad e = \sum_{i \in [n]} e_i, \qquad s = \sum_{i \in [n]} s_i.$

$$(1)$$

To sign a message array $\{m_\ell\}_{\ell\in[k]}$, each server computes $A_i := (g_1 \cdot \prod_{\ell\in[k]} h_\ell^{m_\ell})^{a_i} \cdot h_0^{\alpha_i}$ and outputs a partial signature $\sigma_i := (A_i, \delta_i, e_i, s_i)$. This allows the receiver of the partial signatures to reconstruct δ , e and s and compute

$$A = (\prod_{i \in [n]} A_i)^{\frac{1}{\delta}} = ((g_1 \cdot \prod_{\ell \in [k]} h_{\ell}^{m_{\ell}})^a \cdot h_0^{as})^{\frac{1}{a(x+e)}}$$

such that the tuple (A, e, s) constitutes a valid BBS+ signature. Each signature requires a new preprocessed tuple to prevent straightforward forgeries.

The specialized layout of our presignatures allows us to realize a non-interactive signing procedure. In contrast, using plain multiplication triples, as often done in multi-party computation protocols [Bea91, DPSZ12], would require one additional round of communication. Further, our online protocol provides active security at a low cost. This is achieved by verifying the received signatures and works since the presignatures are created securely.

The preprocessing protocol. An appealing choice for instantiating the preprocessing protocol is to use pseudorandom correlation generators (PCG) or functions (PCF), as they enable the efficient generation of correlated random tuples. More precisely, PCGs and PCFs allow two parties to expand short seeds to fresh correlated random tuples locally. While the distributed generation of the seeds requires more involved protocols and typically relies on general-purpose multi-party computation, the seed size and the communication complexity of the generating protocols are sublinear in the size of the expanded correlated tuples [BCGI18, BCG⁺19b].

The correlated pseudorandom presignatures required by our online signing procedure are specifically tailored to the BBS+ setting (cf. (1)). For these specific presignatures, there exist no tailored PCG or PCF constructions. Instead, we show how to obtain these presignatures from simple correlations. Specifically, we leverage oblivious linear evaluation (OLE) and vector oblivious linear evaluation (VOLE) correlations. For both of these correlations, there exist PCG and PCF constructions [BCGI18, BCG⁺19b, BCG⁺20a, BCG⁺20b, CRR21, OSY21, BCG⁺22]. An OLE tuple is a two-party correlation, in which party P_1 gets random values (a, u) and party P_2 gets random values (s, v) such that $a \cdot s = u + v$. A VOLE tuple provides the same correlation but fixes s over all tuples computed by the particular PCG or PCF instance. In these tuples, we call a and s the input value of party P_1 and P_2 . Further, the PCGs/PCFs used by our protocol provide a so-called reusability feature, allowing parties to fix the input values over several PCG/PCF instances. This feature enables parties to turn two-party into multiparty correlations as shown by [BCG⁺20b, ANO⁺22, AS22]. It is achieved by extending the definitions with the ability of both parties to provide parameters to the key generation.

For computing the product of two secret shared values, a and s, the parties use OLE correlations. Let $\alpha = \sum_{i \in [n]} a_i \cdot \sum_{j \in [n]} s_j$, where a_i and s_i are known to party P_i . Only $a_i s_i$ can be locally computed by P_i . For all cross terms $a_i s_j$ for $i \neq j$, the parties use OLE correlations to get an additive share of that cross term, i.e., $a_i s_j = u_{i,j} + v_{i,j}$. By adding $a_i s_i$ to the sum of all additive shares $u_{i,j}$ and $v_{j,i}$, party P_i obtains an additive share of α . Note that the a_i value must be the same for all cross terms, so we require the OLE PCG/PCF to provide the reusability feature. This allows party P_i to use the same input value a_i in all OLE correlations for the cross terms $a_i s_j$ with $j \neq i$.

Using PCGs/PCFs in a black-box way. Pseudorandom correlation generators (PCGs) and pseudorandom correlation functions (PCFs) are introduced in [BCGI18]

and [BCG⁺20a]. Concrete constructions of both primitives for simple correlations, such as VOLE, are presented in a line of work including [BCGI18, BCG⁺19b, BCG⁺19a, BCG⁺20b, BCG⁺20a, CRR21, OSY21]. In our work, we aim to deal with PCGs/PCFs in a black-box way such that we can instantiate our protocols with arbitrary constructions as long as they fulfill our requirements. These requirements include supporting VOLE and OLE correlations, the active security setting, and the opportunity to reuse inputs, as emphasized above. A first step towards black-box usage of PCGs was taken by [BCG⁺19b]. This work defines an ideal functionality for correlated randomness, which they show can be instantiated by PCGs. However, the definition does not support reusing inputs to PCGs.

[BCG⁺19b] and [BCG⁺20a] lay the foundation of the reusability property for PCGs and PCFs. However, their definitions consider passive security only and are unsuitable for black-box usage. Therefore, we introduce new notions called reusable PCG and reusable PCF, which capture the active security setting and permit black-box use. Identical to prior definitions of PCGs and PCFs, our primitives consist of a key generation Gen and an expansion algorithm Expand or evaluation algorithm Eval. The reusability feature allows both parties to specify an input to the key generation, which is used to derive the correlation tuples. Additionally, our reusable primitives must satisfy four properties. Three of these properties are stated by [BCG⁺19b] and [BCG⁺20a], two of which we slightly modified. Our new insight is the requirement of the key indistinguishability property, which we specifically introduce to cover malicious parties. The key indistinguishability property states that the adversary cannot learn information about the honest party's input to the key generation, even if the corrupted party chooses its input arbitrarily. This property makes our notion suitable for the active security setting.

We present reusable PCG constructions for VOLE and OLE correlations and prove that the VOLE PCF construction by Boyle et al. [BCG⁺20a] fulfills our new definition. Additionally, we present an extension of this construction for OLE correlations.

The t-out-of-n setting. So far, we discussed a setting where n-out-of-n servers must contribute to the signature creation. However, in many use cases, we need to support the more flexible t-out-of-n setting with $t \leq n$. In this setting, the secret key material is distributed to n servers, but only t must contribute to the signing protocol. A threshold $t \leq n$ improves the flexibility and robustness of the signing process, as not all servers must be online.

The typical approach in the t-out-of-n setting is to share the secret key material using Shamir's secret sharing [Sha79] instead of an additive sharing as done above. While additive shares are reconstructed by summation, Shamir-style shares must be aggregated using Lagrange interpolation, either on the client or server side. In this work, we reconstruct on the server side due to technical details of our precomputation protocols. Note that prior threshold signature schemes leveraging PCF/PCGs (e.g., [ANO $^+22$, KOR23]) achieve only n-out-of-n, in contrast to a flexible t-out-of-n setting.

On a technical level, the challenge for client-side reconstruction is due to (V)OLE correlations providing us with two-party additive sharings of multiplications, e.g., $u_{i,j}+v_{i,j}=a_is_j$. For a product of two additively shared values $a\cdot s$, we can rewrite the product as $\sum_{i\in[n]}a_i\cdot\sum_{i\in[n]}s_i=\sum_{i\in[n]}\sum_{j\in[n]}a_is_j=\sum_{i\in[n]}\sum_{j\in[n]}u_{i,j}+v_{i,j}$. Here, $u_{i,j}$ and $v_{i,j}$ can be interpreted as additive shares of the product. These additive shares are sufficient for the n-out-of-n setting. However, it is unclear how (V)OLE outputs can be transformed to Shamir sharing of $a\cdot s$ required for t-out-of-n with client reconstruction.

We, therefore, incorporate a share conversion mechanism from Shamir-style shared key material into additively shared presignatures on the server side. Our mechanism consists of the servers applying the corresponding Lagrange interpolation directly to the outputs of the VOLE correlation. More precisely, as described above, each party P_i gets additive shares of the cross terms $a_i x_j$ and $a_j x_i$ for every other party P_j . Here, x_ℓ denotes the Shamir-style share of the secret key belonging to party P_ℓ . Let $c_{i,j}$ be the additive share of $a_i x_j$, then party P_i multiplies the required Lagrange coefficient $L_{j,\mathcal{T}}$ to this share and $L_{i,\mathcal{T}}$ to $c_{j,i}$, where \mathcal{T} is the set of t signers. The client provides the set of servers as part of the signing request to enable the servers to compute the interpolation.

1.3 Related Work

Most related to our work are the works by Gennaro et al. [GGI19] and Doerner et al. [DKL⁺23], proposing threshold protocols for the BBS+ signing algorithm. While [GGI19] focuses on a group signature scheme with threshold issuance based on the BBS signatures, their techniques can be directly applied to BBS+. [DKL⁺23] presents a threshold anonymous credential scheme based on BBS+. Both schemes compute the inverse using classical techniques of Bar-Ilan and Beaver [BB89]. Moreover, they realize the multiplication of two secret shared values by multiplying each pair of shares. While [GGI19] uses a three-round multiplication protocol based on an additively homomorphic encryption scheme, [DKL⁺23] integrates a two-round OT-based multiplier. Although the OT-based multiplier requires a one-time setup, both schemes do not use precomputed values per signing request. This is in contrast to our scheme but at the cost of requiring several rounds of communication during the signing. Parts of their protocols are independent of the message that will be signed; thus, in principle, these steps can be moved to a presigning phase. In this case, the signing phase is non-interactive, but on the downside, the communication complexity of the presigning phase has linear complexity. In contrast, our protocol achieves both a non-interactive online phase and an offline phase with sublinear complexity. In addition, both works [GGI19, DKL⁺23] consider a security model tailored to the BBS+ signature scheme while we show security with respect to a more generic threshold signature ideal functionality.

In the non-threshold setting, Tessaro and Zhu [TZ23] show that short BBS+ signatures, where the signature consists only of A and e, are also secure under the q-SDH assumption. Their results suggest removing s to reduce the signature size to one group element and a scalar. Like prior proofs of BBS+, their security

proof in the standard model incurs a multiplicative loss. However, they present a tight proof in the Algebraic Group Model [FKL18]. We discuss the impact of their work on our evaluation in Appendix N.

Another anonymous credential scheme with threshold issuance, called Coconut, is proposed by Sonnino et al. [SAB+19] and the follow-up work by Rial and Piotrowska [RP22]. Their scheme is based on the Pointcheval-Sanders (PS) signature scheme, which allows them to have a non-interactive issuance phase without coordination or precomputation. We emphasize that the PS signature scheme is less popular than BBS+ and not subject to standardization efforts. The security of PS and Coconut is based on a modified variant of the LRSW assumption introduced in [PS16]. This assumption is interactive in contrast to the q-Strong Diffie-Hellman assumption on which the security of BBS+ is based. While PS and Coconut also support multi-attribute credentials, the secret and public key size increases linearly in the number of attributes. In BBS+, the key size is constant. Further, PS and, therefore, the Coconut scheme relies on Type-3 pairings, while our scheme can be instantiated with any pairing type. The security of Coconut was not shown under concurrent composition while our scheme is analyzed in the Universal Composability framework.

Like our work, [ANO⁺22] and [KOR23] leverage pseudorandom correlations for threshold signatures. [ANO⁺22] presents an ECDSA scheme, while [KOR23] focuses on Schnorr signatures. [ANO⁺22] constructs a tailored PCG generating ECDSA- presignatures while our scheme uses existing VOLE and OLE PCGs/PCFs in a black-box way and combines the OLE and VOLE correlations to BBS+ presignatures. Further, in contrast to our work, [ANO⁺22] presents an *n*-out-of-*n* protocol without a flexible threshold. [KOR23] introduces the new notion of a discrete log PCF and constructs a two-party protocol based on this primitive. In contrast to our work, [KOR23] captures only the 2-out-of-2 setting. Both schemes [ANO⁺22, KOR23] require additional per-presignature communication. Depending on the phase this communication is assigned to, the schemes either have linear communication in the offline phase or require two rounds of communication in the online phase.

2 Preliminaries

Throughout this work, we denote the security parameter by $\lambda \in \mathbb{N}$, the set $\{1, \ldots, k\}$ as [k], the set $\{0, 1, \ldots, k\}$ as [0..k], the number of parties by n and a specific party by P_i . The set of indices of corrupted parties is denoted by $\mathcal{C} \subsetneq [n]$ and honest parties are denoted by $\mathcal{H} = [n] \setminus \mathcal{C}$. We denote vectors of elements via bold letters, e.g., \mathbf{a} , and the i-th element of a vector \mathbf{a} by $\mathbf{a}[i]$.

We model our protocol in the Universal Composability (UC) framework by Canetti [Can01]. We refer to Appendix B for a brief introduction to UC. In our constructions, we denote by $\mathcal Z$ the UC environment and use sid and ssid to denote session and subsession identifier. We model a malicious adversary corrupting up to t-1 parties. We consider static corruption and a rushing adversary. Our protocols are in the synchronous communication model.

We make use of a bilinear mapping following the definition of [BF01, BBS04]. A bilinear mapping is described by three cyclic groups $(\mathbb{G}_1, \mathbb{G}_2, \mathbb{G}_T)$ of prime order p, generators $g_1 \in \mathbb{G}_1, g_2 \in \mathbb{G}_2$, and a pairing $e : \mathbb{G}_1 \times \mathbb{G} \to \mathbb{G}_T$. We call e a bilinear map iff it can be computed efficiently, $e(u^a, v^b) = e(u, v)^{ab}$ for all $(u, v, a, b) \in \mathbb{G}_1 \times \mathbb{G}_2 \times \mathbb{Z}_p \times \mathbb{Z}_p$, and $e(g_1, g_2) \neq 1$ for all generators g_1 and g_2 . We refer to [BF01] for a more formal specification.

3 Reusable Pseudorandom Correlation Generators

In this section we introduce our definition of reusable PCGs, extending the definition of programmable PCGs from [BCG⁺19b] and [BCG⁺20b]. We argue why existing constructions for PCGs satisfy our new definition in Appendix D. The extended definitional framework for PCFs and the PCF-based instantiation of the precomputation are stated in Appendix E and G.

In a nuthsell, pseudorandom correlation generators allow two parties to generate a large amount of correlated randomness from short seeds. They are useful in many two- and multi-party protocols in the offline-online-model [DPSZ12, NNOB12, WRK17a, WRK17b]. Examples for frequently used correlations are oblivious linear evaluations, oblivious transfer and multiplication triples.

Our modifications and extensions of the definitions of [BCG⁺19a] and [BCG⁺20b] reflect the challenges we faced when using PCGs as black-box primitives in our threshold BBS+ protocol. We present our definition and highlight these challenges and changes in the following. We note that Boyle et al. [BCG⁺19b] presents an ideal functionality for corruptible, correlated randomness which can be instantiated by PCGs. While this simulation-based notion allows to abstract from concrete PCG constructions, their ideal functionality does not cover the reusability feature required in our setting. Therefore, we present a suitable game-based definition.

3.1 Definition

As mentioned above, a PCF/PCG realizes a target correlation \mathcal{Y} . For some correlations, like VOLE, parts of the correlation outputs are fixed over all outputs. In the example of VOLE, where the correlation is v = as + u over some ring R, the s value is fixed for all tuples.

Additionally, in a multi-party setting, we like PCG/PCF constructions that allow parties to obtain the same values for parts of the correlation output in multiple instances. Concretely, assume party P_i evaluates one VOLE PCG/PCF instance with party P_j and one with party P_k . P_i evaluates the PCG/PCF to $(a_{i,j},u_{i,j})$ for the first instance and $(a_{i,k},u_{i,k})$ for the second instance. Here, we want to give party P_i the opportunity to get $a_{i,j}=a_{i,k}$ when applied on the same input. This property is necessary to construct multi-party correlations from two-party PCG/PCF instances.

To formally model the abovementioned properties, we define a *target correlation* as a tuple of probabilistic algorithms ($\mathsf{Setup}, \mathcal{Y}$), where Setup takes two

inputs and creates a master key mk. These inputs enable fixing parts of the correlation, e.g., the fixed value s in VOLE correlations. Algorithm $\mathcal Y$ uses the master key to sample correlation outputs.

Finally, we follow [BCG⁺19a, BCG⁺20b] and require a target correlation to be reverse-sampleable to facilitate a suitable definition of PCGs. In contrast to [BCG⁺19b, BCG⁺20b], our definition of a target correlation explicitly considers the reusability of values over multiple invocations.

Definition 1 (Reverse-sampleable correlation with setup). Let $\ell_0(\lambda), \ell_1(\lambda) \leq \text{poly}(\lambda)$ be output length functions. Let (Setup, \mathcal{Y}) be a tuple of probabilistic algorithms, such that Setup on input 1^{λ} and two parameters ρ_0, ρ_1 returns a master key mk; algorithm \mathcal{Y} on input 1^{λ} and mk returns a pair of outputs $(y_0^{(i)}, y_1^{(i)}) \in \{0, 1\}^{\ell_0(\lambda)} \times \{0, 1\}^{\ell_1(\lambda)}$.

We say that the tuple (Setup, \mathcal{Y}) defines a reverse-sampleable correlation with setup if there exists a probabilistic polynomial time algorithm RSample that takes as input 1^{λ} , $\mathsf{mk}, \sigma \in \{0,1\}, y_{\sigma}^{(i)} \in \{0,1\}^{\ell_{\sigma}(\lambda)}$ and outputs $y_{1-\sigma}^{(i)} \in \{0,1\}^{\ell_{1-\sigma}(\lambda)}$, such that for all $\sigma \in \{0,1\}$, for all mk , mk' in the range of Setup for arbitrary but fixed input ρ_{σ} the following distributions are statistically close:

$$\begin{split} &\{(y_0,y_1)|(y_0,y_1) \overset{\$}{\leftarrow} \mathcal{Y}(1^{\lambda},\mathsf{mk})\} \\ &\{(y_0,y_1)|(y_0',y_1') \overset{\$}{\leftarrow} \mathcal{Y}(1^{\lambda},\mathsf{mk}'), \\ &y_{\sigma} \leftarrow y_{\sigma}', y_{1-\sigma} \leftarrow \mathsf{RSample}(1^{\lambda},\mathsf{mk},\sigma,y_{\sigma})\}. \end{split}$$

Given the definition of a reverse-sampleable correlation with setup, we define our primitive called $reusable\ PCG\ (rPCG)$.

The security properties in the original notion of programmable PCGs assumes randomly selected seeds that are inserted into the key generation. This reflects a passive or semi-honest setting in which the adversary cannot deviate from the protocol description such that the seeds are indeed random. We are interested in the active security setting, where an adversary can insert arbitrary seeds into the key generation. Therefore, we propose the notion of reusable pseudorandom correlation generators.

Definition 2 (Reusable pseudorandom correlation generator (rPCG)). Let (Setup, \mathcal{Y}) be a reverse-sampleable and indexable correlation with setup which has output length functions $\ell_0(\lambda), \ell_1(\lambda)$, let $\lambda \leq \eta(\lambda) \leq \operatorname{poly}(\lambda)$ be the sample size function. Let (PCG.Gen_p, PCG.Expand) be a pair of algorithms with the following syntax:

- PCG.Gen_p(1^{λ} , ρ_0 , ρ_1) is a probabilistic polynomial-time algorithm that on input the security parameter 1^{λ} and reusable inputs ρ_0 , ρ_1 outputs a pair of keys (k_0 , k_1).
- PCG.Expand (σ, k_{σ}) is a deterministic polynomial-time algorithm that on input $\sigma \in \{0, 1\}$ and key k_{σ} outputs $\mathbf{y}_{\sigma} \in \{0, 1\}^{\ell_{\sigma}(\lambda) \times \eta(\lambda)}$, i.e. an array of size $\eta(\lambda)$ with elements being bit-strings of length $\ell_{\sigma}(\lambda)$.

We say (PCG.Gen_p, PCG.Expand) is a reusable pseudorandom correlation generator (rPCG) for (Setup, \mathcal{Y}), if the following conditions hold:

- **Programmability.** There exist public efficiently computable functions ϕ_0, ϕ_1 , such that for all $\rho_0, \rho_1 \in \{0, 1\}^*$

$$\Pr \begin{bmatrix} (\mathsf{k}_0,\mathsf{k}_1) \xleftarrow{\$} \mathsf{PCG}.\mathsf{Gen}_\mathsf{p}(1^\lambda,\rho_0,\rho_1) & \mathbf{x}_0 = \phi_0(\rho_0) \\ (\mathbf{x}_0,\mathbf{z}_0) \leftarrow \mathsf{PCG}.\mathsf{Expand}(0,\mathsf{k}_0), & \vdots \\ (\mathbf{x}_1,\mathbf{z}_1) \leftarrow \mathsf{PCG}.\mathsf{Expand}(1,\mathsf{k}_1) & \mathbf{x}_1 = \phi_1(\rho_1) \end{bmatrix} \geq 1 - \mathsf{negl}(\lambda).$$

- **Pseudorandom** Y-correlated outputs. For every non-uniform adversary A of size $poly(\lambda)$ it holds that

$$\left|\Pr[\mathsf{Exp}^{\mathsf{pr-g}}_{\mathcal{A}}(\lambda) = 1] - \frac{1}{2}\right| \leq \mathsf{negl}(\lambda)$$

for all sufficiently large λ , where $\mathsf{Exp}^{\mathsf{pr-g}}_{\mathcal{A}}(\lambda)$ is as defined in Figure 1.

- Security. For each $\sigma \in \{0,1\}$ and non-uniform adversary \mathcal{A} of size $\mathsf{poly}(\lambda)$, it holds that

$$\left|\Pr[\mathsf{Exp}^{\mathsf{sec-g}}_{\mathcal{A},\sigma}(\lambda) = 1] - \frac{1}{2}\right| \leq \mathsf{negl}(\lambda)$$

for all sufficiently large λ , where $\mathsf{Exp}_{\mathcal{A},\sigma}^{\mathsf{sec-g}}(\lambda)$ is as defined in Figure 2.

- **Key indistinguishability.** For any $\sigma \in \{0,1\}$ and non-uniform adversary $\mathcal{A} = (\mathcal{A}_0, \mathcal{A}_1)$, it holds

$$\Pr[\mathsf{Exp}_{\mathcal{A},\sigma}^{\mathsf{key\text{-}ind\text{-}g}}(\lambda) = 1] \leq \frac{1}{2} + \mathsf{negl}(\lambda)$$

for all sufficiently large λ , where $\mathsf{Exp}_{\mathcal{A},\sigma}^{\mathsf{key-ind-g}}$ is as defined in Figure 1.

$$\boxed{ \begin{bmatrix} \operatorname{Exp}_{\mathcal{A},\sigma}^{\operatorname{pr-g}}(\lambda) : \\ b \overset{\$}{\leftarrow} \{0,1\}, N \leftarrow \eta(\lambda), (\rho_0,\rho_1) \leftarrow \mathcal{A}_0(1^{\lambda}) \\ \operatorname{mk} \overset{\$}{\leftarrow} \operatorname{Setup}(1^{\lambda},\rho_0,\rho_1) \\ (k_0,k_1) \overset{\$}{\leftarrow} \operatorname{PCG.Gen}_{\mathfrak{p}}(1^{\lambda},\rho_0,\rho_1) \\ \operatorname{if} b = 0 \ \operatorname{then} \ (\mathbf{y}_0,\mathbf{y}_1) \overset{\$}{\leftarrow} \mathcal{Y}(1^{\lambda},\operatorname{mk}) \\ \operatorname{else} \ \mathbf{y}_{\sigma} \leftarrow \operatorname{PCG.Expand}(\sigma,k_{\sigma}) \ \operatorname{for} \ \sigma \in \{0,1\} \\ b' \leftarrow \mathcal{A}_1(1^{\lambda},\mathbf{y}_0,\mathbf{y}_1), \ \operatorname{return} \ b' = b \\ \end{bmatrix} } \begin{bmatrix} \operatorname{Exp}_{\mathcal{A},\sigma}^{\operatorname{key-ind-g}}(\lambda) : \\ b \overset{\$}{\leftarrow} \{0,1\}, \rho_{\sigma} \leftarrow \mathcal{A}_0(1^{\lambda}) \\ b \overset{(0)}{\leftarrow} \{0,1\}, \rho_{\sigma} \leftarrow \mathcal{A}_0(1^{\lambda}) \\ \rho_{1-\sigma}^{(0)}, \rho_{1-\sigma}^{(1)} \overset{\$}{\leftarrow} \{0,1\}^* \\ \rho_{1-\sigma} \leftarrow \rho_{1-\sigma}^{(b)} \\ (k_0,k_1) \leftarrow \operatorname{PCG.Gen}_{\mathfrak{p}}(1^{\lambda},\rho_0,\rho_1) \\ b' \leftarrow \mathcal{A}_1(1^{\lambda},k_{\sigma},\rho_{1-\sigma}^{(0)}) \\ \operatorname{return} \ b' = b \\ \end{bmatrix}$$

Fig. 1: Security games for pseudorandom \mathcal{Y} -correlated outputs property (left) and the key indistinguishability property (right) of a rPCG.

```
\begin{split} &\frac{\mathsf{Exp}_{\mathcal{A},\sigma}^{\mathsf{sec-g}}(\lambda):}{b\overset{\$}{\leftarrow} \{0,1\}, N \leftarrow \eta(\lambda)} \\ &(\rho_0,\rho_1) \leftarrow \mathcal{A}_0(1^{\lambda}) \\ &\mathsf{mk} \overset{\$}{\leftarrow} \mathsf{Setup}(1^{\lambda},\rho_0,\rho_1) \\ &(\mathsf{k}_0,\mathsf{k}_1) \overset{\$}{\leftarrow} \mathsf{PCG}.\mathsf{Gen_p}(1^{\lambda},\rho_0,\rho_1) \\ &\mathbf{y}_{\sigma} \overset{\$}{\leftarrow} \mathsf{PCG}.\mathsf{Expand}(\sigma,k_{\sigma}) \\ &\mathbf{if} \ b = 0 \ \mathbf{then} \ (\mathbf{y}_{1-\sigma}) \leftarrow \mathsf{PCG}.\mathsf{Expand}(1-\sigma,k_{1-\sigma}) \\ &\mathsf{else} \ \mathbf{y}_{1-\sigma} \leftarrow \mathsf{RSample}(1^{\lambda},\mathsf{mk},\sigma,\mathbf{y}_{\sigma}) \\ &b' \leftarrow \mathcal{A}_1(1^{\lambda},\mathbf{y}_0,\mathbf{y}_1), \ \mathbf{return} \ b' = b \end{split}
```

Fig. 2: Game for security property of a rPCG.

3.2 Correlations

Our OLE correlation of size N over a finite field \mathbb{F}_p is given by $\mathbf{z}_1 = \mathbf{x}_0 \cdot \mathbf{x}_1 + \mathbf{z}_0$, where $\mathbf{x}_0, \mathbf{x}_1, \mathbf{z}_0, \mathbf{z}_1 \in \mathbb{F}_p^N$. Moreover, we require \mathbf{x}_0 and \mathbf{x}_1 being computed by a pseudorandom generator (PRG). Formally, we define the reverse-sampleable target correlation with setup (Setup_{OLE}, \mathcal{Y}_{OLE}) of size N over a field \mathbb{F}_p as

$$\mathsf{mk} = (\rho_0, \rho_1) \leftarrow \mathsf{Setup}_{\mathsf{OLE}}(1^{\lambda}, \rho_0, \rho_1) ,$$

$$((F_0(\rho_0), \mathbf{z}_0), (F_1(\rho_1), \mathbf{z}_1)) \leftarrow \mathcal{Y}_{\mathsf{OLE}}(1^{\lambda}, \mathsf{mk}) \quad \text{such that}$$

$$\mathbf{z}_0 \stackrel{\$}{\leftarrow} \mathbb{F}_n^N \text{ and } \mathbf{z}_1 = F_0(\rho_0) \cdot F_1(\rho_1) + \mathbf{z}_0 ,$$

$$(2)$$

where F_0 , F_1 being pseudorandom generators (PRG). Note that while the Setup algorithm for our OLE and VOLE correlation essentially is the identity function, the algorithm might be more complex for other correlations. The reverse-sampling algorithm is defined such that $(F_1(\rho_1), F_0(\rho_0) \cdot F_1(\rho_1) + \mathbf{z}_0) \leftarrow \mathsf{RSample}_{\mathsf{OLE}}(1^\lambda, \mathsf{mk}, 0, (F_0(\rho_0), \mathbf{z}_0))$ and $(F_0(\rho_0), \mathbf{z}_1 - F_0(\rho_0) \cdot F_1(\rho_1)) \leftarrow \mathsf{RSample}_{\mathsf{OLE}}(1^\lambda, \mathsf{mk}, 1, (F_1(\rho_1), \mathbf{z}_1)).$

Our VOLE correlation is the same as OLE but the value x_1 is a fixed scalar in \mathbb{F}_p , i.e., $\mathbf{z}_1 = \mathbf{x}_0 \cdot x_1 + \mathbf{z}_0$. We formally define the reverse-sampleable target correlation with setup (Setup_{VOLE}, \mathcal{Y}_{VOLE}) of size N over field \mathbb{F}_p as

$$\begin{aligned} \mathsf{mk} &= (\rho, x_1) \leftarrow \mathsf{Setup}_{\mathsf{VOLE}}(1^{\lambda}, \rho, x_1) \,, \\ &((F(\rho), \mathbf{z}_0), (x_1, \mathbf{z}_1)) \leftarrow \mathcal{Y}_{\mathsf{VOLE}}(1^{\lambda}, \mathsf{mk}) \quad \text{such that} \\ &\mathbf{z}_0 \overset{\$}{\leftarrow} \mathbb{F}_p^N \text{ and } \mathbf{z}_1 = F_0(\rho_0) \cdot x_1 + \mathbf{z}_0 \,, \end{aligned} \tag{3}$$

where F being a pseudorandom generator (PRG). The reverse-sampling algorithm is defined such that $(x_1, F(\rho) \cdot \mathbf{x}_1 + \mathbf{z}_0) \leftarrow \mathsf{RSample}_{\mathsf{VOLE}}(1^\lambda, \mathsf{mk}, 0, (F(\rho), \mathbf{z}_0))$ and $(F(\rho), \mathbf{z}_1 - F(\rho) \cdot x_1) \leftarrow \mathsf{RSample}_{\mathsf{VOLE}}(1^\lambda, \mathsf{mk}, 1, (x_1, \mathbf{z}_1)).$

We state PCG constructions realizing these definitions of OLE and VOLE correlations in Appendix D.

4 Threshold Online Protocol

In this section, we present our threshold BBS+ protocol. This protocol yields a signing phase without interaction between the signers and a flexible threshold parameter t.

We show the security of our protocol against a malicious adversary statically corrupting up to t-1 parties in the UC framework. We show that our scheme implements a modification of the generic ideal functionality for threshold signature schemes introduced by Canetti et al. [CGG⁺20]. We deliberately chose the generic threshold signature functionality by Canetti et al. [CGG⁺20] over a specific BBS+ functionality such as the one used in [DKL⁺23]. Proving security under a generic threshold functionality enables our threshold BBS+ protocol to be used whenever a threshold signature scheme is required (e.g., for the construction of a more complex protocol such as an anonymous credential system). We present the ideal functionality and discuss the changes with respect to the original version in Appendix H.

Our protocol uses precomputation to accelerate online signing. An intuitive description of the precomputation used is given in Section 1.2. We formally model the precomputation by describing our protocol in a hybrid model where parties can access a hybrid preprocessing functionality $\mathcal{F}_{\mathsf{Prep}}$. Using a hybrid model allows us to abstract from the concrete instantiation of the preprocessing functionality. We present concrete instantiations of $\mathcal{F}_{\mathsf{Prep}}$ in Section 5 and Appendix G.

4.1 Ideal Preprocessing Functionality

The preprocessing functionality consists of two phases. First, the *Initialization* phase samples a private/public key pair. Second, the *Tuple* phase provides correlated tuples upon request. In the second phase, the output values of the honest parties are reverse sampled, given the corrupted parties' outputs. To explicitly model the Tuple phase as non-interactive, we require the simulator to specify a function Tuple during the Initialization. This function defines the corrupted parties' output values in the Tuple phase and is computed first to reverse sample the honest parties' outputs.

Functionality $\mathcal{F}_{\mathsf{Prep}}$

The functionality $\mathcal{F}_{\mathsf{Prep}}$ interacts with parties P_1, \ldots, P_n and ideal-world adversary \mathcal{S} . The functionality is parameterized by a threshold parameter t. During the initialization, \mathcal{S} provides a tuple function $\mathsf{Tuple}(\cdot, \cdot, \cdot) \to \mathbb{Z}_p^5$. **Initialization.** Upon receiving (init, sid) from all parties,

- 1. Sample the secret key $\mathsf{sk} \stackrel{\$}{\leftarrow} \mathbb{Z}_p$.
- 2. Send $pk = (g_2^{sk})$ to S. Upon receiving $(ok, Tuple(\cdot, \cdot, \cdot))$ from S, send pk to every honest party.

Tuple. On input (tuple, sid, ssid, \mathcal{T}) from party P_i where $i \in \mathcal{T}$, $\mathcal{T} \subseteq [n]$ of size t do:

- If $(ssid, \mathcal{T}, \{(a_{\ell}, e_{\ell}, s_{\ell}, \delta_{\ell}, \alpha_{\ell})\}_{\ell \in \mathcal{T}})$ is stored, send $(a_i, e_i, s_i, \delta_i, \alpha_i)$ to P_i . Else, compute $(a_j, e_j, s_j, \delta_j, \alpha_j) \leftarrow \mathsf{Tuple}(\mathsf{ssid}, \mathcal{T}, j)$ for every corrupted party P_i where $j \in \mathcal{C} \cap \mathcal{T}$. Next, sample $a, e, s \xleftarrow{\$} \mathbb{Z}_p$ and tuples $(a_j, e_j, s_j, \delta_j, \alpha_j)$ over \mathbb{Z}_p for $j \in \mathcal{H} \cap \mathcal{T}$ such that

$$\sum_{\ell \in \mathcal{T}} a_{\ell} = a \qquad \sum_{\ell \in \mathcal{T}} e_{\ell} = e \qquad \sum_{\ell \in \mathcal{T}} s_{\ell} = s$$

$$\sum_{\ell \in \mathcal{T}} \delta_{\ell} = a(\mathsf{sk} + e) \qquad \sum_{\ell \in \mathcal{T}} \alpha_{\ell} = as$$

$$(4)$$

Store (sid, ssid, \mathcal{T} , $\{(a_{\ell}, e_{\ell}, s_{\ell}, \delta_{\ell}, \alpha_{\ell})\}_{\ell \in \mathcal{T}}$) and send (sid, ssid, $a_i, e_i, s_i, \delta_i, \alpha_i$) to honest party P_i .

Abort. On input (abort, sid) from \mathcal{S} , send abort to all honest parties and halt.

Online Signing Protocol

Next, we formally state our threshold BBS+ protocol. We refer the reader to the technical overview in Section 1.2 for a high-level description of our protocol. Further, we discuss extensions for anonymous credentials systems, blind signing and efficiency improvements in Appendix C.

Construction 1: $\pi_{\mathsf{TBBS}+}$

We describe the protocol from the perspective of an honest party P_i .

Public Parameters. Number of parties n, maximal number of signatures N, size of message arrays k, security threshold t, a bilinear mapping tuple $(\mathbb{G}_1, \mathbb{G}_2, \mathbb{G}_T, p, g_1, g_2, e)$ and randomly sampled \mathbb{G}_1 elements $\{h_\ell\}_{\ell \in [0..k]}$. Let $\mathsf{Verify}_{\mathsf{pk}}(\cdot,\cdot)$ be the BBS+ verification algorithm as defined in Appendix A.

KeyGen.

- Upon receiving (keygen, sid) from \mathcal{Z} , send (init, sid) to $\mathcal{F}_{\mathsf{Prep}}$ and receive pk in
- Upon receiving (pubkey, sid) from \mathcal{Z} output (pubkey, sid, Verify_{pk} (\cdot, \cdot)).

Sign. Upon receiving (sign, sid, ssid, \mathcal{T} , $\mathbf{m} = \{m_\ell\}_{\ell \in [k]}$) from \mathcal{Z} with $P_i \in \mathcal{T}$ and no tuple (sid, ssid $\mod N$, ·) is stored, perform the following steps:

- 1. Send (tuple, sid, ssid mod N, \mathcal{T}) to $\mathcal{F}_{\mathsf{Prep}}$ and receive tuple $(a_i, e_i, s_i, \delta_i, \alpha_i)$.
- 2. Store (sid, ssid, m) and send (sid, ssid, $\mathcal{T}, A_i := (g_1 \cdot \prod_{\ell \in [k]} h_\ell^{m_\ell})^{a_i} \cdot h_0^{\alpha_i}, \delta_i, e_i, s_i)$ to each party $P_i \in \mathcal{T}$.
- 3. Once (sid, ssid, $\mathcal{T}, A_j, \delta_j, e_j, s_j$) is received from every party $P_j \in \mathcal{T} \setminus \{P_i\}$,

 - (a) compute $e = \sum_{\ell \in \mathcal{T}} e_{\ell}$, $s = \sum_{\ell \in \mathcal{T}} s_{\ell}$, $\epsilon = \left(\sum_{\ell \in \mathcal{T}} \delta_{\ell}\right)^{-1}$, and $A = (\Pi_{\ell \in \mathcal{T}} A_{\ell})^{\epsilon}$. (b) If $\mathsf{Verify_{pk}}(\mathbf{m}, (A, e, s)) = 1$, set $\mathsf{out} = \sigma = (A, e, s)$. Otherwise, set $\mathsf{out} = \sigma = (A, e, s)$. abort. Then, output (sig, sid, ssid, \mathcal{T} , m, out).

Verify. Upon receiving (verify, sid, $\mathbf{m} = \{m_\ell\}_{\ell \in [k]}, \sigma, \text{Verify}_{\mathsf{pk'}}(\cdot, \cdot))$ from \mathcal{Z} output (verified, sid, \mathbf{m} , σ , Verify_{pk'} $(\mathbf{m}$, σ)).

Remark. While we simplified our UC model to capture the scenario where every signer obtains the final signature, we expect real-world scenarios to have a dedicated client which is the only party to obtain the signature. In the latter case, the signers send the partial signature in Step 2 only to the client and Steps 3a and 3b are performed by the client. We stress that in both cases the communication follows a request-response pattern which is the minimum for MPC protocols. Moreover, note that the (tuple, \cdot , \cdot , \cdot)-call to $\mathcal{F}_{\text{Prep}}$ does not involve additional communication when being instantiated based on PCGs or PCFs as done in this work. Using such an instantiation, the (tuple, \cdot , \cdot , \cdot)-call is realized by local evaluation of the PCF or local expansion of the PCG so that no interaction between the parties is needed.

Theorem 1. Assuming the strong unforgeability of BBS+, protocol $\pi_{\mathsf{TBBS+}}$ UCrealizes $\mathcal{F}_{\mathsf{tsig}}$ in the $\mathcal{F}_{\mathsf{Prep}}$ -hybrid model in the presence of malicious adversaries controlling up to t-1 parties.

The proof is given in Appendix I.

5 PCG-based Threshold Preprocessing Protocol

We state our threshold BBS+ signing protocol in Section 4 in a $\mathcal{F}_{\mathsf{Prep}}$ -hybrid model. Now, we present an instantiation of the $\mathcal{F}_{\mathsf{Prep}}$ functionality using pseudorandom correlation generators (PCGs). In particular, our $\pi_{\mathsf{Prep}}^{\mathsf{PCG}}$ protocol builds on PCGs for VOLE and OLE correlations. The resulting protocol consists of an interactive *Initialization* and a non-interactive *Tuple* phase, consisting only of the retrieval of stored PCG tuples and additional local computation.

Our preprocessing protocol consists of four steps: the first three are part of the Initialization phase, and the fourth one builds the Tuple phase. First, the parties set up a secret and corresponding public key. For the BBS+ signature scheme, the public key is $pk = g_2^x$, while the secret key is sk = x, which is secretshared using Shamir's secret sharing. This procedure constitutes a standard distributed key generation protocol for a DLOG-based cryptosystem. Therefore, we abstract from the concrete instantiation of this protocol and model the key generation as a hybrid functionality \mathcal{F}_{KG} . Second, the parties set up the keys for the PCG instances. The protocol uses two-party PCGs, meaning each pair of parties sets up required instances. We model the PCG key generation as a hybrid functionality $\mathcal{F}_{\mathsf{Setup}}^{\mathsf{PCG}}$. Third, every party expands the local seeds to the required OLE- and VOLE-correlations and store them in their storage. The fourth step constitutes the Tuple phase and is executed by every party in the signer set \mathcal{T} of a signing request. In this phase party P_i generates $(a_i, e_i, s_i, \delta_i, \alpha_i)$, where the values fulfill correlation (4). For a signing request with ssid, P_i takes the ssid-th component of the previously expanded correlation vectors a, e and s denoted by a_i, e_i, s_i . Note that the a_i values constitute an additive secret sharing of a and the same holds for e and s (cf. (4)). Then, $\sum_{\ell \in \mathcal{T}} \alpha_{\ell} = as$ can be rewritten as $as = \sum_{\ell \in \mathcal{T}} a_{\ell} \cdot \sum_{j \in \mathcal{T}} s_{j} = \sum_{\ell \in \mathcal{T}} \sum_{j \in \mathcal{T}} a_{\ell} s_{j}$. Each multiplication $a_{\ell} s_{j}$ is equal to the additive shares of an OLE correlation, i.e., $c_{1} - c_{0} = a_{\ell} s_{j}$. The parties use the stored OLE correlations that were expanded in the third step. Note that the parties use again the ssid-th component of the vectors to get consistent values. Finally, party P_i locally adds $a_i s_i$ and the outputs of its PCG expansions to get an additive sharing of as. The same idea works for computing δ_i such that $\sum_{\ell \in \mathcal{T}} \delta_{\ell} = a(\mathsf{sk} + e) = a\mathsf{sk} + ae$. Note that while the values a, e, s are fresh random values for each signing request, sk is fixed. Therefore, the parties use VOLE correlations to compute ask instead of OLE correlations.

Note that party P_i uses PCG instances for computing additive shares of $a_i s_j$ and $a_i s_\ell$ for two different parties P_j and P_ℓ . Since a_i must be the same for both products, we use reusable PCGs so parties can fix a_i over multiple PCG instances. Based on these two requirements, our protocol relies on strong reusable PCGs defined in Section 3.

Key Generation Functionality. We abstract from the concrete instantiation of the key generation. Therefore, we state a very simple key generation functionality for discrete logarithm-based cryptosystems similar to the functionality of [Wik04]. The functionality describes a standard distributed key generation for discrete logarithm-based cryptosystems and can be realized by [GJKR99, Wik04] or the key generation phase of [CGG⁺20] or [DKL⁺23].

Functionality \mathcal{F}_{KG}

The functionality is parameterized by the order of the group from which the secret key is sampled p, a generator for the group of the public key g_2 , and a threshold parameter t. The key generation functionality interacts with parties P_1, \ldots, P_n and ideal-world adversary \mathcal{S} .

Key Generation. Upon receiving (keygen, sid) from every party P_i and (corruptedShares, sid, $\{sk_i\}_{i\in\mathcal{C}}$) from \mathcal{S} :

- 1. Sample random polynomial $F \in \mathbb{Z}_p[X]$ of degree t-1 such that $F(j) = \mathsf{sk}_j$
- 2. Set $\mathsf{sk} = F(0)$, $\mathsf{pk} = g_2^{\mathsf{sk}}$, $\mathsf{sk}_\ell = F(\ell)$ and $\mathsf{pk}_\ell = g_2^{\mathsf{sk}_\ell}$ for $\ell \in [n]$. 3. Send $(\mathsf{sid}, \mathsf{sk}_i, \mathsf{pk}, \{\mathsf{pk}_\ell\}_{\ell \in [n]})$ to every party P_i .

Setup Functionality. The setup functionality gets random values, secret key shares, and partial public keys as input from every party. Then, it first checks if the secret key shares and the partial public keys match and next generates the PCG keys using the random values. Finally, it returns the generated PCG keys to the parties.

In order to provide modularity, we abstract from concrete instantiation by specifying this functionality. Nevertheless, $\mathcal{F}_{\mathsf{Setup}}$ can be instantiated using generalpurpose MPC or tailored protocols similar to distributed seed generation protocols from prior work [BCG⁺20b, ANO⁺22]. We leave a formal specification of a tailored protocol as future work.

Functionality $\mathcal{F}_{\mathsf{Setup}}^{\mathsf{PCG}}$

Let (PCG_{VOLE}.Gen_p, PCG_{VOLE}.Expand) be an rPCG for VOLE correlations and let (PCG_{OLE}.Gen_p, PCG_{OLE}.Expand) be an rPCG for OLE correlations. The

setup functionality interacts with parties P_1, \ldots, P_n . **Setup.** Upon receiving (setup, sid, $\rho_a^{(i)}, \rho_s^{(i)}, \rho_e^{(i)}, \mathsf{sk}_i, \{\mathsf{pk}_\ell^{(i)}\}_{\ell \in [n]})$ from every

1. Check if $g_2^{\mathsf{sk}_\ell} = \mathsf{pk}_\ell^{(i)}$ for every $\ell, i \in [n]$. If the check fails, send abort to all

Else, compute for every pair of parties (P_i, P_j) :

- (a) $(k_{i,j,0}^{\text{VOLE}}, k_{i,j,1}^{\text{VOLE}}) \leftarrow \text{PCG}_{\text{VOLE}}.\text{Gen}_{p}(1^{\lambda}, \rho_{a}^{(i)}, \text{sk}_{j}),$ (b) $(k_{i,j,0}^{(\text{OLE},1)}, k_{i,j,1}^{(\text{OLE},1)}) \leftarrow \text{PCG}_{\text{OLE}}.\text{Gen}_{p}(1^{\lambda}, \rho_{a}^{(i)}, \rho_{s}^{(j)}),$ and (c) $(k_{i,j,0}^{(\text{OLE},2)}, k_{i,j,1}^{(\text{OLE},2)}) \leftarrow \text{PCG}_{\text{OLE}}.\text{Gen}_{p}(1^{\lambda}, \rho_{a}^{(i)}, \rho_{e}^{(j)}).$
- $(\mathsf{sid}, \mathsf{k}^{\mathsf{VOLE}}_{i,j,0}, \mathsf{k}^{\mathsf{VOLE}}_{j,i,1}, \mathsf{k}^{(\mathsf{OLE},1)}_{i,j,0}, \mathsf{k}^{(\mathsf{OLE},1)}_{j,i,1}, \mathsf{k}^{(\mathsf{OLE},2)}_{i,j,0}$ 2. Send $\mathsf{k}_{j,i,1}^{(\mathsf{OLE},2)})_{j\neq i}$ to every party P_i .

PCG-based Preprocessing Protocol. In this section, we formally present our PCGbased preprocessing protocol in the $(\mathcal{F}_{KG}, \mathcal{F}_{Setup}^{PCG})$ -hybrid model.

Construction 2: $\pi_{\mathsf{Prep}}^{\mathsf{PCG}}$

Let $(\mathsf{PCG}_{\mathsf{VOLE}}.\mathsf{Gen}_p, \mathsf{PCG}_{\mathsf{VOLE}}.\mathsf{Expand})$ be an rPCG for VOLE correlations and let (PCG_{OLE}.Gen_p, PCG_{OLE}.Expand) be an rPCG for OLE correlations.

We describe the protocol from the perspective of P_i .

Initialization. Upon receiving input (init, sid), do:

- 1. Send (keygen, sid) to \mathcal{F}_{KG} .
- 2. Upon receiving (sid, sk_i, pk, {pk_ℓ⁽ⁱ⁾}_{ℓ∈[n]}) from \mathcal{F}_{KG} , sample $\rho_a^{(i)}, \rho_s^{(i)}, \rho_e^{(i)} \in \{0, 1\}^{\lambda}$ and send (setup, sid, $\rho_a^{(i)}, \rho_s^{(i)}, \rho_e^{(i)}, \text{sk}_{i}, \{pk_ℓ^{(i)}\}_{ℓ∈[n]}\}$ to $\mathcal{F}_{Setup}^{PCG}$.

 3. Upon receiving (sid, $k_{i,j,0}^{VOLE}, k_{j,i,1}^{VOLE}, k_{i,j,0}^{(OLE,1)}, k_{j,i,1}^{(OLE,2)}, k_{i,j,0}^{OLE,2)}$,
- $\mathsf{k}_{j,i,1}^{(\mathsf{OLE},2)})_{j\neq i}$ from $\mathcal{F}^{\mathsf{PCG}}_{\mathsf{Setup}}$, compute and store for every $j\in[N]\setminus\{i\}$:
 - $\begin{array}{l} \text{(a)} \ \ (\mathbf{a}_i, \mathbf{c}_{i,j,0}^{\text{VOLE}}) = \mathsf{PCG}_{\text{VOLE}}.\mathsf{Expand}(0, \mathsf{k}_{i,j,0}^{\text{VOLE}}), \\ \text{(b)} \ \ (\mathsf{sk}_i, \mathbf{c}_{j,i,1}^{\text{VOLE}}) = \mathsf{PCG}_{\text{VOLE}}.\mathsf{Expand}(1, \mathsf{k}_{j,i,0}^{\text{VOLE}}). \end{array}$

 - (c) $(\mathbf{a}_i, \mathbf{c}_{i,j,0}^{(\mathsf{OLE},1)}) = \mathsf{PCG}_{\mathsf{OLE}}.\mathsf{Expand}(0, \mathbf{k}_{i,j,0}^{(\mathsf{OLE},1)}),$

 - (c) $(\mathbf{a}_{i}, \mathbf{c}_{i,j,0}^{(OLE,1)}) = \text{PCG}_{\text{OLE}}.\text{Expand}(0, \mathbf{k}_{i,j,0}^{(O.E,1)}),$ (d) $(\mathbf{s}_{i}, \mathbf{c}_{j,i,1}^{(OLE,1)}) = \text{PCG}_{\text{OLE}}.\text{Expand}(1, \mathbf{k}_{j,i,1}^{(OLE,1)}),$ (e) $(\mathbf{a}_{i}, \mathbf{c}_{i,j,0}^{(OLE,2)}) = \text{PCG}_{\text{OLE}}.\text{Expand}(0, \mathbf{k}_{i,j,0}^{(OLE,2)}),$ and (f) $(\mathbf{e}_{i}, \mathbf{c}_{j,i,1}^{(OLE,2)}) = \text{PCG}_{\text{OLE}}.\text{Expand}(1, \mathbf{k}_{j,i,1}^{(OLE,2)}).$
- 4. Output pk.

Tuple. Upon receiving input (tuple, sid, ssid, \mathcal{T}), compute:

5. Let $\widetilde{\mathcal{T}} = \mathcal{T} \setminus \{i\}$, $a_i = \mathbf{a}_i[\mathsf{ssid}], e_i = \mathbf{e}_i[\mathsf{ssid}], s_i = \mathbf{s}_i[\mathsf{ssid}], c_{(i,j,0)}^{\mathsf{VOLE}} = \mathbf{c}_{(i,j,0)}^{\mathsf{VOLE}}[\mathsf{ssid}],$ $c_{(j,i,1)}^{\mathsf{VOLE}} = \mathbf{c}_{(j,i,1)}^{\mathsf{VOLE}}[\mathsf{ssid}], c_{(i,j,0)}^{\mathsf{(OLE},d)} = \mathbf{c}_{(i,j,0)}^{\mathsf{(OLE},d)}[\mathsf{ssid}] \text{ and } c_{(j,i,1)}^{\mathsf{(OLE},d)} = \mathbf{c}_{(j,i,1)}^{\mathsf{(OLE},d)}[\mathsf{ssid}] \text{ for } j \in \mathcal{T} \setminus \{i\} \text{ and } J \in \{1,2\}$ $\mathcal{T} \setminus \{i\}$ and $d \in \{1, 2\}$.

```
6. Compute \delta_{i} = a_{i}(e_{i} + L_{i,\mathcal{T}}\mathsf{sk}_{i}) + \sum_{j \in \widetilde{\mathcal{T}}} \left( L_{i,\mathcal{T}} c_{j,i,1}^{\mathsf{VOLE}} - L_{j,\mathcal{T}} c_{i,j,0}^{\mathsf{VOLE}} + c_{j,i,1}^{(\mathsf{OLE},2)} - c_{i,j,0}^{(\mathsf{OLE},2)} \right)
7. Compute \alpha_{i} = a_{i}s_{i} + \sum_{j \in \widetilde{\mathcal{T}}} \left( c_{j,i,1}^{(\mathsf{OLE},1)} - c_{i,j,0}^{(\mathsf{OLE},1)} \right)
8. Output (sid, ssid, a_{i}, e_{i}, s_{i}, \delta_{i}, \alpha_{i}).
```

Theorem 2. Let PCG_{VOLE} be an rPCG for VOLE correlations and let PCG_{OLE} be an rPCG for OLE correlations. Then, protocol π_{Prep}^{PCG} UC-realizes \mathcal{F}_{Prep} in the $(\mathcal{F}_{KG}, \mathcal{F}_{Setup}^{PCG})$ -hybrid model in the presence of malicious adversaries controlling up to t-1 parties.

We state our simulator, a proof sketch and the full indistinguishability proof in Appendix J, K, and L.

6 Evaluation

In the following, we present the evaluation of the online and the offline phase of our protocol. As [TZ23] published an optimization of the BBS+ signature scheme concurrent to our work, we repeat our evaluation for an optimized version of our protocol and present the results in Appendix N.

Parameters. In the following, we denote the security parameter by λ , the number of servers by n, the security threshold by t, the size of the signed message arrays by k, the number of generated precomputation tuples by N, the order of the elliptic curve's groups \mathbb{G}_1 and \mathbb{G}_2 by p and assume PCGs based on the Ring LPN problem with static leakage and security parameters c and τ , i.e., the R^c -LPN $_{p,\tau}$ assumption.⁴ This assumption is common to state-of-the-art PCG instantiations for OLE correlations [BCG⁺20b].

6.1 Online, Signing Request-Dependent Phase

We evaluate the online, signing request-dependent phase by implementing the protocol, running benchmarks, and reporting the runtime and the communication complexity. For comparison, we also implement and benchmark the non-threshold BBS+ signing algorithm. We open-source our prototype implementation to foster future research in this area. ⁵

Implementation and experimental setup. Our implementation and benchmarks of the online phase are written in Rust and based on the BLS12_381 curve.⁶ Note, since the BLS12_381 curve defines an elliptic curve, we use the additive group notation in the following. This is in contrast to the multiplicative group notation used in the protocol description. Our code, including the benchmarks

⁴ For 128-bit security and $N=2^{20}$, [BCG⁺20b] reports $(c,\tau) \in \{(2,76),(4,16),(8,5)\}$.

 $^{^{5}\ \}mathtt{https://github.com/AppliedCryptoGroup/NI-Threshold-BBS-Plus-Code}$

⁶ We have used [Alg23] for all curve operations.

and rudimentary tests, comprises 1,400 lines. We compiled our code using rustc 1.68.2 (9eb3afe9e).

For our benchmarks, we split the protocol into four phases: Adapt (Steps 6 and 7 of protocol $\pi_{\mathsf{Prep}}^{\mathsf{PCG}}$), Sign (Step 2 of $\pi_{\mathsf{TBBS}+}$), Reconstruct (Step 3a of $\pi_{\mathsf{TBBS}+}$) and Verify (Step 3b of π_{TBBS+}). Adapt and Sign are executed by the servers. Reconstruct and Verify are executed by the client. Together, these phases cover the whole online signing protocol. The runtime of our protocol is influenced by the security threshold t and the message array size k. We perform benchmarks for $2 \le t \le 30$ and $1 \le k \le 50$. The range for parameter t is chosen to provide comparability with [DKL+23] and we deem $k \leq 50$ a realistic setting for the use-cases of credential certificates. Moreover, both ranges illustrate the trend for increasing parameters. The influence of the total number of servers n is insignificant to non-existent. Our benchmarks do not account for network latency, which heavily depends on the location of clients and servers. Network latency, in our protocol, incurs the same overhead as in the non-threshold setting. It can be incorporated by adding the round-trip time of messages up to 2KB over the client's (slowest) server connection to the total runtime. As the online phase of our protocol is non-interactive, we benchmark servers and clients individually. We execute all benchmarks on a single machine with a 14-core Intel Xeon Gold 5120 CPU @ 2.20GHz processor and 64GB of RAM. We repeat each benchmark 100 times to account for statistical deviations and report the average. For comparability, we report the runtime of basic arithmetic operations in Table 1 in Appendix M.

Experimental Results. We report the results of our benchmarks in Figure 3. These results reflect our expectations as outlined in the following. The Adapt phase transforming PCF/PCG outputs to signing request-dependent presignatures involves only field operations and is much faster than the other phases for small t. The runtime increase for larger t stems from the number of field operations scaling quadratically with the number of signers. Signers have to compute a LaGrange coefficient for each other signer. The computation of the LaGrange coefficient scales with t as well. The Sign phase requires the servers to compute k+2 scalar multiplications in \mathbb{G}_1 , each taking 100 times more time than the slowest field operation (cf. Appendix M). The Reconstruct phase involves a single \mathbb{G}_1 scalar multiplication, field operations, and \mathbb{G}_1 additions, depending on the threshold t. The scalar multiplication, being responsible for more than 90% of the phase's runtime for $t \leq 30$, dominates the cost of this phase. The Verify phase requires the client to compute two pairing operations, a single scalar multiplication in \mathbb{G}_2 , k+1 scalar multiplications \mathbb{G}_1 , and multiple additions in \mathbb{G}_1 and \mathbb{G}_2 . The pairing operations and the scalar multiplication in \mathbb{G}_2 are responsible for the constant costs visible in the graph. The scalar multiplications in \mathbb{G}_1 cause the linear increase. The influence of \mathbb{G}_1 and \mathbb{G}_2 additions is insignificant because they take at most 1.4% of scalar multiplication in \mathbb{G}_1 . The Total runtime mainly depends on the size of the signed message array due to the scalar multiplications in the signing and verification step. The number of signers, t, has only a minor influence on the online runtime; increasing the number of signers

from 2 to 30 increases the runtime by 1.14% - 5.52%. Following, the online protocol can essentially tolerate any number of servers as long as the preprocessing, which is expected to scale worse, can be instantiated efficiently for the number of servers and the storage complexity of the generated preprocessing material does not exceed the servers' capacities (cf. Section 6.2).

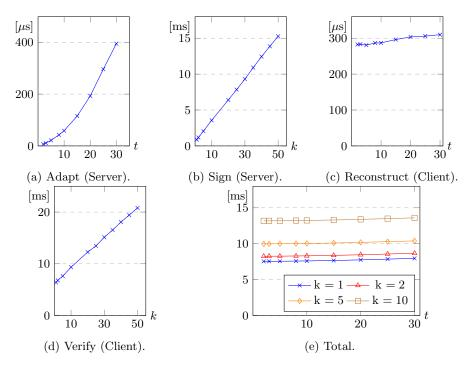


Fig. 3: The runtime of individual protocol phases (a)-(d) and the total online protocol (e). The Adapt phase, describing Steps 5 and 6 of protocol π_{Prep} , and the Reconstruct phase, describing Step 3a of $\pi_{\mathsf{TBBS+}}$, depend on security threshold t. The Sign phase, describing Step 2 of $\pi_{\mathsf{TBBS+}}$, and the signature verification, describing Step 3b of $\pi_{\mathsf{TBBS+}}$, depend on the message array size k.

To measure the overhead of thresholdization, we compare the runtime of our online protocol to the runtime of signature creation in the non-threshold setting in Figure 4. The overhead of our online protocol consists only of a single scalar multiplication in \mathbb{G}_1 , assuming that clients also verify received signatures in the non-threshold setting. This observation reflects our protocol pushing all the overhead of the distributed signing to the offline phase.

Communication complexity. The client has to send one signing request of size $(k \cdot \lceil \log p \rceil) + (t \cdot \lceil \log n \rceil)$ bits to each of the t selected servers. By deriving the signer set via a random oracle, we can reduce the size of the request to $(k \cdot \lceil \log p \rceil)$. Each

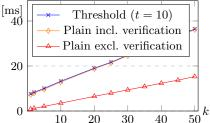


Fig. 4: The total runtime of our online protocol compared to plain, non-threshold signing with and without signature verification in dependence of k. The number of signers t is insignificant (cf. Figure 3e).

selected server has to send a partial signature of size $(3\lceil \log p \rceil + |\mathbb{G}_1|)$. In case of the BLS12_381 curve, $\lceil \log p \rceil$ equals 381 bits whereas $|\mathbb{G}_1|$ equals 762 bits. Parties can also encode \mathbb{G}_1 elements with 381 bits by only sending the x-coordinate of the curve point and requiring the sender to compute the y-coordinate itself.

Note that our UC functionality models a scenario where every signer obtains the final signature. Therefore, the partial signatures are sent to all other signers. However, by incorporating a dedicated client into the model, the signers can send the partial signatures only to the client. While we expect this to be sufficient for real-life settings, it makes the model messier. We emphasize that this request-response behavior is the minimum interaction for MPC protocols. As there is no interaction between the servers, this setting is referred to as non-interactive in the literature $[CGG^+20, ANO^+22]$.

6.2 Offline, Signing Request-Independent Phase

For the offline, signing request-independent phase, we focus on the PCG-based precomputation as PCFs lack efficient instantiations. We compute the communication complexity of the distributed seed generation, the storage complexity of the generated seeds and expanded tuples, and computation complexity of the seed expansion phase. We further implement the seed expansion of the PCGs (Step 3 of protocol $\pi_{\text{Prep}}^{\text{PCG}}$), run benchmarks and report the runtime.

Experimental setup. Our implementation ⁷ and benchmarks are written in Go. Our code, including the benchmarks and rudimentary tests, comprises 5 467 lines. We compiled our code using go 1.21.3. Again, we execute all benchmarks on machines with a 14-core Intel Xeon Gold 5120 CPU @ 2.20GHz processor and 64GB of RAM. Due to the complexity of the benchmarks and the high amount of repetition within a single protocol run, we execute the benchmarks for each choice of parameters just once.

The runtime of the seed expansion is influenced by the number of parties n, the number of generated precomputation tuples N and the Module Ring

⁷ https://github.com/leandro-ro/Threshold-BBS-Plus-PCG

LPN security parameters (c,τ) . For security parameters we fix c=4 and $\tau=16$ which corresponds to 128-bit security [BCG⁺20b]. We compute over a cyclotomic ring as proposed by [BCG⁺20b] and fix the prime p to be the order of the BLS12_381 curve. Our tests have shown that this choice of parameters yields the best performance of the possible choices for the same security level. For the number of parties, we consider $2 \le n \le 10$.8 Further, we consider both the t-out-of-n setting and the n-out-of-n setting as the latter has tremendous potential for optimization as discussed below. For the number of generated triples, we consider $N \in [2^{11}, \ldots, 2^{16}]$. For scenarios with less parties, we also consider $N \in [2^{17}, 2^{18}, 2^{19}]$.

Our benchmarks cover the seed expansion phase of all required PCGs (Step 3 of $\pi_{\mathsf{Prep}}^{\mathsf{PCG}}$). As our PCG instantiations compute over a ring, they also return ring elements each representing an array of N field elements. For example, for a batch of N OLE correlations $\mathbf{a} \cdot \mathbf{b} = \mathbf{c} + \mathbf{d}$ ($\mathbf{a}, \mathbf{b}, \mathbf{c}, \mathbf{d} \in \mathbb{Z}_p^N$), the PCG actually returns four degree-N polynomials $A \cdot B = C + D$. By choosing the ring appropriately (cf. [BCG⁺20b]), each polynomial can be split into N independent OLE correlations over \mathbb{Z}_p . This step does not need to happen in a batch but can be done individually. We report the computation time of the PCG seed expansion, yielding the ring elements, and the time to split a single OLE correlation over \mathbb{Z}_p from a ring element, separately.

n-out-of-n vs. t-out-of-n. The runtime of the seed expansion strongly depends on whether we consider a t-out-of-n or a n-out-of-n setting. To understand this dependency, recall the basic concepts of PCGs (cf. PCG constructions in Appendix D). Parties first compute the desired correlation with sparse polynomials as input values. Then, they expand these preliminary sparse correlations to real random correlations by applying an LPN-based randomization. In our protocol, parties do this for each individual OLE- or VOLE-correlation and then combine the real correlations to get the final precomputation tuples. However, in a real implementation parties can first combine the sparse correlations and then apply the LPN-based randomization, effectively reducing the amount of randomization operations. In the t-out-of-n setting, the signer set is only known during the online phase, i.e., after the randomization step. As the combination itself largely depends on the signer set, parties can only perform the combination steps that are independent of the set. In the n-out-of-n setting, the signer set is already known during the offline phase, i.e., every party has to sign. Parties can therefore perform most of the combinations before randomization. More precisely, in the n-out-of-n setting, each party has to perform six randomizations and split five polynomials, while in the t-out-of-n setting each party performs $3+4\cdot(n-1)$ randomizations and splits just as many polynomials.

Experimental results. In Figure 5 and Figure 6, we display the computation time per signature of the PCG expansion in the *n*-out-of-*n* setting and the *t*-out-of-*n* setting. The computation time per signature increases superlinear with the

⁸ The only prior work implementing the seed expansion [ANO⁺22] is restricted to $n \in \{2,3\}$.

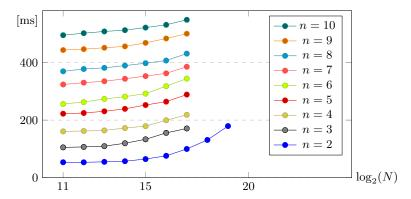


Fig. 5: Computation time of the seed expansion of all required PCGs in the *n*-out-of-*n* setting for different committee sizes $(n \in \{2, ..., 10\})$ dependent on the number of generated precomputation tuples N.

number of signatures (note that the x-axis has a logarithmic scale) and linear with the number of parties n. This is due to the fact that the seed expansion requires multiplication of degree-N polynomials. We perform the multiplication via the Fast Fourier Transformation which scales superlinear with the degree of the polynomial. Both graphs show that the runtime increases with the number N. Nevertheless, as the correlations are expanded from small keys, a large batch size N benefit from the sublinear communication complexity in N of a distributed seed generation.

We further benchmarked the computation time to extract one of N field elements from a degree-N polynomial. The results range from 0.1ms for $N=2^{11}$ to 8.6ms for $N=2^{19}$. This step essentially represents a polynomial evaluation executed via the Horner's method which explains the linear increase in the computation time.

Complexity analysis. Existing fully distributed PCG constructions for OLE-correlations [BCG+20b, ANO+22] do not separate between the PCG seed generation and the PCG evaluation phase. Instead, they merge both phases into one distributed protocol. These distributed protocols make use of secret sharing-based general-purpose MPC protocols optimized for different kinds of operations (binary [NNOB12], field [DPSZ12, DKL+13], or elliptic curve [DKO+20]) as well as a special-purpose protocol for the computation of a two-party distributed point function (DPF) presented in [BCG+20b]. As the PCG-generated preprocessing material utilized in [ANO+22] shows similarities to the material required by our online signing protocol, we derive a distributed PCG protocol for our setting from theirs and analyze the communication complexity accordingly. The analysis yields that the communication complexity of a PCG-based preprocessing instantiating our offline protocol is dominated by

$$26(nc\tau)^2 \cdot (\log N + \log p) + 8n(c\tau)^2 \cdot \lambda \cdot \log N$$

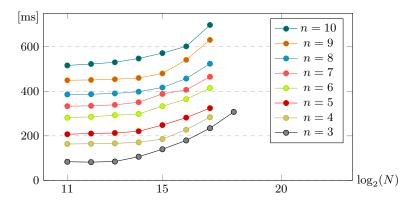


Fig. 6: Computation time of the seed expansion of all required PCGs in the t-out-of-n setting for different committee sizes $(n \in \{2, ..., 10\})$ dependent on the number of generated precomputation tuples N.

bits of communication per party.

Instead of merging the PCG setup with the PCG evaluation in one setup protocol, it is also possible to generate the PCG seeds first, either via a trusted party or another dedicated protocol, and execute the expansion at a later point in time, e.g., when the next batch of presignatures is required. In this scenario, each server stores seeds with a size of at most

$$\log p + 3c\tau \cdot (\lceil \log p \rceil + \lceil \log N \rceil)$$

$$+2(n-1) \cdot c\tau \cdot (\lceil \log N \rceil \cdot (\lambda+2) + \lambda + \lceil \log p \rceil)$$

$$+4(n-1) \cdot (c\tau)^{2} \cdot (\lceil \log 2N \rceil \cdot (\lambda+2) + \lambda + \lceil \log p \rceil)$$

bits if the PCGs are instantiated according to [BCG⁺20b].

When instantiating the precomputation with PCGs, servers must evaluate all of the PCGs' outputs at once. The resulting precomputation material occupies

$$\log p \cdot N \cdot (3 + 6 \cdot (n-1))$$

bits of storage. In [ANO⁺22], the authors report $N=94\,019$ as a reasonable parameter for a PCG-based setup protocol. In [BCG⁺20b], the authors base their analysis on $N=2^{20}=1\,048\,576$. To efficiently apply Fast Fourier Transformation algorithms during the seed expansion, it is necessary to choose N such that it divides p-1. Figure 7 reports the storage complexity depending on the number of servers n for different N. Note that the dependency on the number of servers n stems from the fact that we support any threshold $t \leq n$. In a n-out-of-n settings, servers execute Steps 6 and 7 of $\pi_{\mathsf{Prep}}^{\mathsf{PCG}}$ during the preprocessing, and hence, only store $\log p \cdot 5N$ bits of preprocessing material.

The computation cost of the seed expansion is dominated by the ones of the PCGs for OLE correlations. In [BCG⁺20b], the authors report the computation complexity of expanding a seed of an OLE PCG to involve at most $N(ct)^2(4+2\lfloor \log(p/\lambda)\rfloor)$ PRG operations and $O(c^2N\log N)$ operations in \mathbb{Z}_p . In our protocol, each server P_i has to evaluate 4 OLE-generating PCGs for each other server P_j ; one for each cross term $(a_i \cdot e_j)$, $(a_j \cdot e_i)$, $(a_i \cdot s_j)$, and $(a_j \cdot s_i)$. It follows that the seed expansion in our protocol is dominated by

$$4 \cdot (n-1) \cdot (4 + 2\lfloor \log(p/\lambda) \rfloor) \cdot N \cdot (c\tau)^2$$

PRG evaluations and $O(nc^2N\log N)$ operations in \mathbb{Z}_p .

6.3 Comparison to [DKL⁺23]

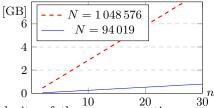


Fig. 7: Storage complexity of the precomputation material required for $N \in \{94\,019, 1\,048\,576\}$ signatures depending on the number of servers n.

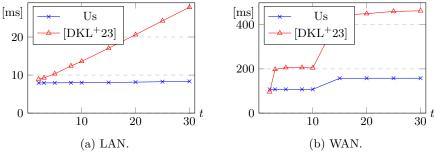


Fig. 8: Runtime of the signing protocol of [DKL⁺23] compared to the network adjusted runtime of our signing protocol in the LAN and WAN setting.

Independently of our work, $[DKL^+23]$ presented the first t-out-of-n threshold BBS+ protocol. While we achieve a non-interactive online signing phase at the cost of a computationally intensive offline phase, their protocol incorporates a lightweight setup independent from the number of generated signatures but requires an interactive signing protocol. In $[DKL^+23]$, the authors provide an experimental evaluation of the interactive signing protocol, to which we will compare our online signing in the following.

 $^{^{9}}$ We thank the authors of [DKL $^{+}$ 23] for sharing concrete numbers of their evaluation.

As our implementation, their implementation is in Rust and based on the BLS12_381 curve. When comparing the benchmarking machines, \mathbb{G}_1 and \mathbb{G}_2 scalar multiplications are 20-30% faster on our machine, while signature verifications are 20% faster on their machine. Although not explicitly stated, the numbers strongly indicate the choice k=1 in [DKL+23]; the reported runtime of non-threshold BBS+ signing is slightly larger than three \mathbb{G}_1 scalar multiplications. Due to the interactivity of their protocol, their benchmarks incorporate network delays for different settings (LAN, WAN). We add network delays to our results to compare our benchmarks to theirs. All machines used in their evaluation are *Google Cloud c2d-standard-4* instances. In the LAN setting, all instances are located at the us-east1-c zone. [DP20] reports a LAN latency of 0.146 ms for this zone. We add a delay of 0.3 ms to our results. In the WAN setting, the first 12 instances in their benchmarks are located in the US, while other machines are in Europe or the US. According to [Kum22], we add 100 ms to our results for t < 13 and 150 ms for t > 13.

In Figure 8, we compare the runtime, including latency, of our online signing protocol to the runtimes reported in $[DKL^+23]$ for the LAN and the WAN setting. The graphs show that our protocol outperforms the one of $[DKL^+23]$ in both settings for every number of servers. The only exception is the runtime for t=2 in the WAN setting. This exception seems caused by an unusually low connection latency between the first two servers and the client in $[DKL^+23]$. The overhead of $[DKL^+23]$ is mainly caused by the two additional rounds of cross-server interaction. This overhead rises with the number of servers as each server has to communicate with each other servers and is especially severe in the WAN setting.

Due to the high efficiency and non-interactivity of our online phase, our protocol is more suited for settings where servers have a sufficiently long setup interval and storage capacities to deal with the complexity of the preprocessing phase. On the other hand, the protocol of [DKL⁺23] is more suited for use cases with more lightweight servers, especially in a LAN environment where the network delay of the additional communication is less significant.

Acknowledgments

The first, third, and fifth authors were supported by the German Research Foundation (DFG) CRC 1119 CROSSING (project S7), by the German Federal Ministry of Education and Research and the Hessen State Ministry for Higher Education, Research and the Arts within their joint support of the National Research Center for Applied Cybersecurity ATHENE, by the European Research Council (ERC) under the European Union's Horizon 2020 and Horizon Europe research and innovation programs (grant CRYPTOLAYER-101044770), and by the Hessen Agentur, LOEWE-Förderrichtlinie 3, 1376/22-81. The second author was partially supported by the Algorand Centres of Excellence programme managed by Algorand Foundation. Any opinions, findings, and conclusions or recommendations expressed in this material are those of the author(s) and do

not necessarily reflect the views of the Algorand Foundation and the United States-Israel Binational Science Foundation (BSF) through Grant No. 2020277.

References

- AHS20. Jean-Philippe Aumasson, Adrian Hamelink, and Omer Shlomovits. A survey of ECDSA threshold signing. *IACR Cryptol. ePrint Arch.*, 2020.
- Alg23. Algorand. BLS12-381 Rust crate. https://github.com/algorand/pairing-plus, 04 2023. (Accessed on 04/18/2023).
- ANO⁺22. Damiano Abram, Ariel Nof, Claudio Orlandi, Peter Scholl, and Omer Shlomovits. Low-bandwidth threshold ECDSA via pseudorandom correlation generators. In *IEEE SP*, 2022.
- AO00. Masayuki Abe and Tatsuaki Okamoto. Provably secure partially blind signatures. In *CRYPTO*, 2000.
- AS22. Damiano Abram and Peter Scholl. Low-communication multiparty triple generation for spdz from ring-lpn. In *PKC*, 2022.
- ASM06. Man Ho Au, Willy Susilo, and Yi Mu. Constant-size dynamic k-TAA. In SCN, 2006.
- BB89. Judit Bar-Ilan and Donald Beaver. Non-cryptographic fault-tolerant computing in constant number of rounds of interaction. In *PODC*, 1989.
- BBDE19. Johannes Blömer, Jan Bobolz, Denis Diemert, and Fabian Eidens. Updatable anonymous credentials and applications to incentive systems. In CCS, 2019.
- BBS04. Dan Boneh, Xavier Boyen, and Hovav Shacham. Short group signatures. In *CRYPTO*, 2004.
- BCG⁺19a. Elette Boyle, Geoffroy Couteau, Niv Gilboa, Yuval Ishai, Lisa Kohl, Peter Rindal, and Peter Scholl. Efficient two-round OT extension and silent non-interactive secure computation. In *CCS*, 2019.
- BCG⁺19b. Elette Boyle, Geoffroy Couteau, Niv Gilboa, Yuval Ishai, Lisa Kohl, and Peter Scholl. Efficient pseudorandom correlation generators: Silent OT extension and more. In *CRYPTO*, 2019.
- BCG⁺20a. Elette Boyle, Geoffroy Couteau, Niv Gilboa, Yuval Ishai, Lisa Kohl, and Peter Scholl. Correlated pseudorandom functions from variable-density LPN. In *FOCS*, 2020.
- BCG⁺20b. Elette Boyle, Geoffroy Couteau, Niv Gilboa, Yuval Ishai, Lisa Kohl, and Peter Scholl. Efficient pseudorandom correlation generators from ring-lpn. In *CRYPTO*, 2020.
- BCG⁺22. Elette Boyle, Geoffroy Couteau, Niv Gilboa, Yuval Ishai, Lisa Kohl, Nicolas Resch, and Peter Scholl. Correlated pseudorandomness from expandaccumulate codes. In *CRYPTO*, 2022.
- BCGI18. Elette Boyle, Geoffroy Couteau, Niv Gilboa, and Yuval Ishai. Compressing vector OLE. In *CCS*, 2018.
- Bea91. Donald Beaver. Efficient multiparty protocols using circuit randomization. In *CRYPTO*, 1991.
- BF01. Dan Boneh and Matthew K. Franklin. Identity-based encryption from the weil pairing. In *CRYPTO*, 2001.
- BL10. Ernie Brickell and Jiangtao Li. A pairing-based DAA scheme further reducing TPM resources. In *TRUST*, 2010.

- BL11. Ernie Brickell and Jiangtao Li. Enhanced privacy ID from bilinear pairing for hardware authentication and attestation. *Int. J. Inf. Priv. Secur. Integr.*, 2011.
- BS23. Alexandre Bouez and Kalpana Singh. One round threshold ECDSA without roll call. In CT-RSA, 2023.
- Cam
06. Jan Camenisch. Anonymous credentials: Opportunities and challenges. In
 $SEC,\,2006.$
- Can01. Ran Canetti. Universally composable security: A new paradigm for cryptographic protocols. In FOCS, 2001.
- CCL⁺20. Guilhem Castagnos, Dario Catalano, Fabien Laguillaumie, Federico Savasta, and Ida Tucker. Bandwidth-efficient threshold EC-DSA. In *PKC*, 2020.
- CDHK15. Jan Camenisch, Maria Dubovitskaya, Kristiyan Haralambiev, and Markulf Kohlweiss. Composable and modular anonymous credentials: Definitions and practical constructions. In *ASIACRYPT*, 2015.
- CDL16. Jan Camenisch, Manu Drijvers, and Anja Lehmann. Anonymous attestation using the strong diffie hellman assumption revisited. In *TRUST*, 2016.
- CGG⁺20. Ran Canetti, Rosario Gennaro, Steven Goldfeder, Nikolaos Makriyannis, and Udi Peled. UC non-interactive, proactive, threshold ECDSA with identifiable aborts. In CCS, 2020.
- CGRS23. Hien Chu, Paul Gerhart, Tim Ruffing, and Dominique Schröder. Practical schnorr threshold signatures without the algebraic group model. In CRYPTO, 2023.
- Cha85. David Chaum. Security without identification: Transaction systems to make big brother obsolete. *Commun. ACM*, 1985.
- Che95. Lidong Chen. Access with pseudonyms. In Cryptography: Policy and Algorithms, 1995.
- Che09. Liqun Chen. A DAA scheme requiring less TPM resources. In *Information Security and Cryptology*, 2009.
- CKL⁺15. Jan Camenisch, Stephan Krenn, Anja Lehmann, Gert Læssøe Mikkelsen, Gregory Neven, and Michael Østergaard Pedersen. Formal treatment of privacy-enhancing credential systems. In *SAC*, 2015.
- CL01. Jan Camenisch and Anna Lysyanskaya. An efficient system for non-transferable anonymous credentials with optional anonymity revocation. In *EUROCRYPT*, 2001.
- CL04. Jan Camenisch and Anna Lysyanskaya. Signature schemes and anonymous credentials from bilinear maps. In *CRYPTO*, 2004.
- CLT22. Guilhem Castagnos, Fabien Laguillaumie, and Ida Tucker. Threshold linearly homomorphic encryption on $\mathbb{Z}/2^k\mathbb{Z}$. In ASIACRYPT, 2022.
- CRR21. Geoffroy Couteau, Peter Rindal, and Srinivasan Raghuraman. Silver: Silent VOLE and oblivious transfer from hardness of decoding structured LDPC codes. In *CRYPTO*, 2021.
- DILO22. Samuel Dittmer, Yuval Ishai, Steve Lu, and Rafail Ostrovsky. Authenticated garbling from simple correlations. In *CRYPTO*, 2022.
- DKL⁺13. Ivan Damgård, Marcel Keller, Enrique Larraia, Valerio Pastro, Peter Scholl, and Nigel P. Smart. Practical covertly secure MPC for dishonest majority or: Breaking the SPDZ limits. In *ESORICS*, 2013.
- ${
 m DKL}^+23.$ Jack Doerner, Yash Kondi, Eysa Lee, abhi shelat, and LakYah Tyner. Threshold bbs+ signatures for distributed anonymous credential issuance. In ${\it IEEE~SP},\,2023.$

- DKLS19. Jack Doerner, Yashvanth Kondi, Eysa Lee, and Abhi Shelat. Threshold ECDSA from ECDSA assumptions: The multiparty case. In SP, 2019.
- DKO⁺20. Anders Dalskov, Marcel Keller, Claudio Orlandi, Kris Shrishak, and Haya Shulman. Securing dnssec keys via threshold ecdsa from generic mpc, 2020.
- DP20. Rick Jones Derek Phanekham. How much is google cloud latency (gcp) between regions? https://cloud.google.com/blog/products/networking/using-netperf-and-ping-to-measure-network-latency, June 2020. (Accessed on 05/04/2023).
- DPSZ12. Ivan Damgård, Valerio Pastro, Nigel P. Smart, and Sarah Zakarias. Multiparty computation from somewhat homomorphic encryption. In CRYPTO, 2012.
- EGM96. Shimon Even, Oded Goldreich, and Silvio Micali. On-line/off-line digital signatures. J. Cryptol., 1996.
- FKL18. Georg Fuchsbauer, Eike Kiltz, and Julian Loss. The algebraic group model and its applications. In CRYPTO, 2018.
- GG18. Rosario Gennaro and Steven Goldfeder. Fast multiparty threshold ECDSA with fast trustless setup. In *CCS*, 2018.
- GGI19. Rosario Gennaro, Steven Goldfeder, and Bertrand Ithurburn. Fully distributed group signatures, 2019.
- GJKR99. Rosario Gennaro, Stanislaw Jarecki, Hugo Krawczyk, and Tal Rabin. Secure distributed key generation for discrete-log based cryptosystems. In *EUROCRYPT*, 1999.
- KG20. Chelsea Komlo and Ian Goldberg. FROST: flexible round-optimized schnorr threshold signatures. In SAC, 2020.
- KMOS21. Yashvanth Kondi, Bernardo Magri, Claudio Orlandi, and Omer Shlomovits. Refresh when you wake up: Proactive threshold wallets with offline devices. In SP, 2021.
- KOR23. Yashvanth Kondi, Claudio Orlandi, and Lawrence Roy. Two-round stateless deterministic two-party schnorr signatures from pseudorandom correlation functions. *IACR Cryptol. ePrint Arch.*, 2023.
- Kum22. Chandan Kumar. How much is google cloud latency (gcp) between regions? https://geekflare.com/google-cloud-latency/, March 2022. (Accessed on 05/04/2023).
- Lin17. Yehuda Lindell. Fast secure two-party ECDSA signing. In CRYPTO, 2017.
- LKWL23. Tobias Looker, Vasilis Kalos, Andrew Whitehead, and Mike Lodder. The BBS Signature Scheme. Internet-Draft draft-irtf-cfrg-bbs-signatures-02, Internet Engineering Task Force, March 2023. (Work in Progress).
- LN18. Yehuda Lindell and Ariel Nof. Fast secure multiparty ECDSA with practical distributed key generation and applications to cryptocurrency custody. In *CCS*, 2018.
- LRSW99. Anna Lysyanskaya, Ronald L. Rivest, Amit Sahai, and Stefan Wolf. Pseudonym systems. In SAC, 1999.
- LS23. Tobias Looker and Orie Steele. Bbs cryptosuite v2023. https://w3c.github.io/vc-di-bbs/, May 2023. (Accessed on 05/04/2023).
- MAT23. MATTR. mattrglobal/bbs-signatures: An implementation of bbs+ signatures for node and browser environments. https://github.com/mattrglobal/bbs-signatures, 04 2023. (Accessed on 04/18/2023).
- Mic23. Microsoft. microsoft/bbs-node-reference: Typescript/node reference implementation of bbs signature. https://github.com/microsoft/bbs-node-reference, 04 2023. (Accessed on 04/18/2023).

- NNOB12. Jesper Buus Nielsen, Peter Sebastian Nordholt, Claudio Orlandi, and Sai Sheshank Burra. A new approach to practical active-secure two-party computation. In *CRYPTO*, 2012.
- OSY21. Claudio Orlandi, Peter Scholl, and Sophia Yakoubov. The rise of paillier: Homomorphic secret sharing and public-key silent OT. In *EUROCRYPT*, 2021.
- Ped91. Torben P. Pedersen. Non-interactive and information-theoretic secure verifiable secret sharing. In *CRYPTO*, 1991.
- PS16. David Pointcheval and Olivier Sanders. Short randomizable signatures. In CT-RSA, 2016.
- RP22. Alfredo Rial and Ania M. Piotrowska. Security analysis of coconut, an attribute-based credential scheme with threshold issuance. *IACR Cryptol. ePrint Arch.*, 2022.
- SA19. Nigel P. Smart and Younes Talibi Alaoui. Distributing any elliptic curve based protocol. In *IMA*, 2019.
- SAB⁺19. Alberto Sonnino, Mustafa Al-Bassam, Shehar Bano, Sarah Meiklejohn, and George Danezis. Coconut: Threshold issuance selective disclosure credentials with applications to distributed ledgers. In *NDSS*, 2019.
- Sha79. Adi Shamir. How to share a secret. Commun. ACM, 1979.
- Tri23. Trinsic. Credential api documentation. https://docs.trinsic.id/reference/services/credential-service/, 04 2023. (Accessed on 04/18/2023).
- TZ23. Stefano Tessaro and Chenzhi Zhu. Revisiting BBS signatures. In EURO-CRYPT, 2023.
- Wik04. Douglas Wikström. Universally composable DKG with linear number of exponentiations. In SCN, 2004.
- WMYC23. Harry W. H. Wong, Jack P. K. Ma, Hoover H. F. Yin, and Sherman S. M. Chow. Real threshold ECDSA. In NDSS, 2023.
- WRK17a. Xiao Wang, Samuel Ranellucci, and Jonathan Katz. Authenticated garbling and efficient maliciously secure two-party computation. In CCS, 2017
- WRK17b. Xiao Wang, Samuel Ranellucci, and Jonathan Katz. Global-scale secure multiparty computation. In CCS, 2017.
- YAY19. Zuoxia Yu, Man Ho Au, and Rupeng Yang. Accountable anonymous credentials. In *Advances in Cyber Security: Principles, Techniques, and Applications.* 2019.

Appendix:

Non-Interactive Threshold BBS+ From Pseudorandom Correlations

A The BBS+ Signature Scheme

Let k be the size of the message arrays, $\mathcal{G} = (\mathbb{G}_1, \mathbb{G}_2, \mathbb{G}_T, p, g_1, g_2, \mathbf{e})$ be a bilinear mapping tuple and $\{h_\ell\}_{\ell \in [0..k]}$ be random elements of \mathbb{G}_1 . The BBS+ signature scheme is defined as follows:

- KeyGen(λ): Sample $x \stackrel{\$}{\leftarrow} \mathbb{Z}_p^*$, compute $y = g_2^x$, and output $(\mathsf{pk}, \mathsf{sk}) = (y, x)$.
- $\operatorname{Sign}_{\operatorname{sk}}(\{m_{\ell}\}_{\ell \in [k]} \in \mathbb{Z}_p^k)$: Sample $e, s \stackrel{\$}{\leftarrow} \mathbb{Z}_p$, compute $A := (g_1 \cdot h_0^s \cdot \prod_{\ell \in [k]} h_{\ell}^{m_{\ell}})^{\frac{1}{x+e}}$ and output $\sigma = (A, e, s)$.
- and output $\sigma = (A, e, s)$.

 Verify_{pk} $(\{m_\ell\}_{\ell \in [k]} \in \mathbb{Z}_p^k, \sigma)$: Output 1 iff $e(A, y \cdot g_2^e) = e(g_1 \cdot h_0^s \cdot \prod_{\ell \in [k]} h_\ell^{m_\ell}, g_2)$

The BBS+ signature scheme is proven strong unforgeable under the q-strong Diffie Hellman (SDH) assumption for pairings of type 1, 2, and 3 [ASM06, CDL16, TZ23]. Intuitively, strong unforgeability states that the attacker is not possible to come up with a forgery even for messages that have been signed before. We refer to [TZ23] for further details.

Optimized scheme of Tessaro and Zhu [TZ23]. Concurrently to our work, Tessaro and Zhu showed an optimized version of the BBS+ signatures, reducing the signature size. In their scheme, the signer samples only one random value, $e \stackrel{\$}{\leftarrow} \mathbb{Z}_p$, computes $A := (g_1 \cdot \prod_{\ell \in [k]} h_\ell^{m_\ell})^{\frac{1}{z+e}}$, and outputs $\sigma = (A, e)$. The verification works as before, with the only difference that the term h_0^s is removed. Note that if the first message m_1 is sampled randomly, then the short version is equal to the original version. While we describe our protocol in the original BBS+ scheme by Au et al. [ASM06], we elaborate on the influence of [TZ23] on our evaluation in Appendix N.

B Universal Composability Framework ([Can01])

We formally model and prove the security of our protocols in the Universal Composability framework (UC). The framework was introduced by Canetti in 2001 [Can01] to analyze the security of protocols formally. The universal composability property guarantees the security of a protocol holds even under concurrent composition. We give a brief intuition and defer the reader to [Can01] for all details.

Like simulation-based proofs, the framework differentiates between real-world and ideal-world execution. The real-world execution consists of n parties P_1, \ldots, P_n executing protocol π , an adversary \mathcal{A} , and an environment \mathcal{Z} . All parties are initialized with security parameter λ and a random tape, and \mathcal{Z} runs on some advice string z. In this work, we consider only static corruption, where the adversary

corrupts parties at the onset of the execution. After corruption, the adversary may instruct the corrupted parties to deviate arbitrarily from the protocol specification. The environment provides inputs to the parties, instructs them to continue the execution of π , and receives outputs from the parties. Additionally, \mathcal{Z} can interact with the adversary.

The real-world execution finishes when \mathcal{Z} stops activating parties and outputs a decision bit. We denote the output of the real-world execution by $\mathsf{REAL}_{\pi,\mathcal{A},\mathcal{Z}}(\lambda,z)$.

The ideal-world execution consists of n dummy parties, an ideal functionality \mathcal{F} , an ideal adversary \mathcal{S} , and an environment \mathcal{Z} . The dummy parties forward messages between \mathcal{Z} and \mathcal{F} , and \mathcal{S} may corrupt dummy parties and act on their behalf in the following execution. \mathcal{S} can also interact with \mathcal{F} directly according to the specification of \mathcal{F} . Additionally, \mathcal{Z} and \mathcal{S} may interact. The goal of \mathcal{S} is to simulate a real-world execution such that the environment cannot tell apart if it is running in the real or ideal world. Therefore, \mathcal{S} is also called the simulator.

Again, the ideal-world execution ends when \mathcal{Z} outputs a decision bit. We denote the output of the ideal-world execution by $\mathsf{IDEAL}_{\mathcal{F},\mathcal{S},\mathcal{Z}}(\lambda,z)$.

Intuitively, a protocol is secure in the UC framework if the environment cannot distinguish between real-world and ideal-world execution. Formally, protocol π UC-realizes \mathcal{F} if for every probabilistic polynomial-time (PPT) adversary \mathcal{A} there exists a PPT simulator \mathcal{S} such that for every PPT environment \mathcal{Z}

$$\{\mathsf{REAL}_{\pi,\mathcal{A},\mathcal{Z}}(1^{\lambda},z)\}_{\lambda\in\mathbb{N},z\in\{0,1\}^*} = \{\mathsf{IDEAL}_{\mathcal{F},\mathcal{S},\mathcal{Z}}(1^{\lambda},z)\}_{\lambda\in\mathbb{N},z\in\{0,1\}^*}.$$

C Anonymous Credentials and Blind Signing

Our online protocol defined in Section 4.2 describes a threshold variant of the BBS+ signature scheme. Since anonymous credentials are one prominent application of BBS+ signatures, we elaborate on this application in the following.

BBS+ signatures can be used to design anonymous credential schemes as follows. To receive a credential, a client sends a signing request to the servers in the form of a message array, which contains its public and private credential information. Public parts of the credentials are sent in clear, while private information is blinded. The client can add zero-knowledge proofs that blinded messages satisfy some predicate. These proofs enable the issuing servers to enforce a signing policy even though they blindly sign parts of the messages. Given a credential, clients can prove in zero-knowledge that their credential fulfills certain predicates without leaking their signature.

Our scheme must be extended by a blind-signing property to realize the described blueprint. Precisely, we require a property called *partially blind* signatures [AO00]. This property prevents the issuer from learning private information about the message to be signed.

To transform our scheme into a partially blind signature scheme, we follow the approach of [ASM06]. Let $\{m_\ell\}_{\ell\in[k]}$ be the set of messages representing the client's credential information. Without loss of generality, we assume that

 m_k is the public part. In order to blind its messages, the client computes a Pedersen commitment [Ped91] on the private messages: $C = h_0^{s'} \cdot \prod_{\ell \in [k-1]} h_\ell^{m_\ell}$ for a random s' and a zero-knowledge proof π that C is well-formed, i.e., that the client knows $(s', \{m_\ell\}_{\ell \in [k-1]})$. The client sends $(\mathcal{T}, C, \pi, m_k)$ and potential zero-knowledge proofs for signing policy enforcement to the servers. Each server P_i for $i \in \mathcal{T}$ replies with $(A_i = (g_1 \cdot C \cdot h_k^{m_k})^{a_i} \cdot h_0^{\alpha_i}, \delta_i, e_i, s_i)$. The client computes e, s, and A as before but outputs signature $(A, e, s^* = s' + s)$ which yields a valid signature.

As the blinding mechanism and the resulting signatures are equivalent in the non-threshold BBS+ setting, we can use existing zero-knowledge proofs for policy enforcement and credential usage from the non-threshold setting [ASM06, CDL16, TZ23].

D Reusable PCG Constructions

In this section, we present constructions of reusable PCGs for VOLE and OLE correlations according to the definitions provided in Section 3 together with the required building blocks and security assumptions. The constructions are derived from the one of [BCG⁺20b].

Notation. Let R be a ring. For two column vectors $\mathbf{u} = (u_1, \dots, u_t) \in R^t$ and $\mathbf{v} = (v_1, \dots, v_t) \in R^t$, we define the outer sum $\mathbf{u} \boxplus \mathbf{v}$ be the vector $(u_i + v_j)_{i,j \in [t]} \in R^{t^2}$. Similar, we define the outer product (or tensor product) $\mathbf{u} \otimes \mathbf{v}$ to be $(u_i \cdot v_j)_{i,j \in [t]} \in R^{t^2}$. The inner product of two t-size vectors $\langle \mathbf{u}, \mathbf{v} \rangle$ is defined as $\left(\sum_{i \in [t]} u_i \cdot v_i \right) \in R$.

Ring Module LPN Assumption. The following definition of the Module Ring LPN assumption introduced by [BCG⁺20b] is taken almost verbatim from the original [BCG⁺20b, Definition 3.2] but adapted to our notation.

Definition 3. Module-LPN

Let $c \geq 2$ be an integer, let $R = \mathbb{Z}_p/F(X)$ for a prime p and degree-N polynomial $F(X) \in \mathbb{Z}_p[X]$ and let $\tau \in \mathbb{N}$ be an integer. Further, let $\mathcal{HW}_{R,\tau}$ denote the distribution of "sparse polynomials" over R obtained by sampling τ noise positions $\alpha \leftarrow [N]^{\tau}$ and τ payloads $\beta \leftarrow (\mathbb{Z}_p^*)^{\tau}$ uniformly at random and outputting $e(X) := \sum_{i \in [\tau]} \beta[i] \cdot X^{\alpha[i]-1}$. Then, for $R = R(\lambda), m = m(\lambda), \tau = \tau(\lambda)$, we say the R^e -LPN_{R,m,τ} problem is hard if for every nonuniform polynomial-time distinguisher A, it holds that

$$\begin{split} |\mathrm{Pr}[\mathcal{A}(\{(\mathbf{a}^{(i)}, \langle \mathbf{a}^{(i)}, \mathbf{e} \rangle + f^{(i)})\}_{i \in [m]}) = 1] \\ - \mathrm{Pr}[\mathcal{A}(\{(\mathbf{a}^{(i)}, u^{(i)})\}_{i \in [m]}) = 1]| \leq \mathrm{negl}(\lambda) \end{split}$$

where the probabilities are taken over $\mathbf{a}^{(1)}, \dots, \mathbf{a}^{(m)} \leftarrow R^{c-1}, u^{(1)}, \dots, u^{(m)} \leftarrow R, \mathbf{e} \leftarrow \mathcal{HW}_{R,\tau}^{c-1}, f^{(1)}, \dots, f^{(m)} \leftarrow \mathcal{HW}_{R,\tau}.$

Distributed Sum of Point Functions (DSPF). We use distributed sum of functions. The definition is taken partially verbatim from [BCG⁺20b, ANO⁺22] but adapted to our notation.

Definition 4 (Distributed Sum of Point Functions). Let \mathbb{G} be an Abelian group, N, τ be positive integers, $f_{\alpha,\beta} : [N] \to \mathbb{G}$ be a sum of τ point functions, parametrized for $\alpha \in [N]^{\tau}$ and $\beta \in \mathbb{G}^{\tau}$, such that $f_{\alpha,\beta}(x) = 0 + \sum_{(i \in [\tau] \ s.t. \ \alpha[i] = x)} \beta[i]$. A 2-party distributed sum of point functions (DSPF) with domain [N], codomain \mathbb{G} , and weight τ is a pair of PPT algorithms (DSPF.Gen, DSPF.Eval) with the following syntax.

- DSPF.Gen takes as input the security parameter 1^{λ} and a description of the sum of point functions $f_{\alpha,\beta}$, specifically, the special positions $\alpha \in [N]^{\tau}$ and the non-zero elements $\beta \in \mathbb{G}^{\tau}$. The output is two keys (K_0, K_1) .
- DSPF.Eval takes as input a DPF key K_{σ} , index $\sigma \in \{0,1\}$ and a value $x \in [N]$, outputting an additive share v_{σ} of $f_{\alpha,\beta}(x)$.

A DSPF should satisfy the following properties:

- Correctness. For every set of special positions $\alpha \in [N]^{\tau}$, set of non-zero elements $\beta \in \mathbb{G}^{\tau}$ and element $x \in [N]$, we have that

$$\begin{aligned} & \Pr[v_0 + v_1 = f_{\alpha,\beta}(x) | (K_0, K_1) \leftarrow \mathsf{DSPF}.\mathsf{Gen}(1^\lambda, \alpha, \beta), \\ & v_\sigma \leftarrow \mathsf{DSPF}.\mathsf{Eval}(K_\sigma, \sigma, x) \ for \ \sigma \in \{0, 1\}] = 1 \end{aligned}$$

- **Security.** There exists a PPT simulator S such that, for every corrupted party $\sigma \in \{0,1\}$, set of special positions $\alpha \in [N]^{\tau}$ and set of non-zero elements $\beta \in \mathbb{G}^{\tau}$, the output of $S(1^{\lambda}, \sigma)$ is computationally indistinguishable from

$$\{K_{\sigma}|(K_0,K_1)\leftarrow\mathsf{DSPF}.\mathsf{Gen}(1^{\lambda},\alpha,\beta)\}$$

We denote the execution of DSPF.Eval (K_{σ}, σ, x) for every $x \in [N]$, i.e. the evaluation over the whole domain [N], by DSPF.FullEval (K_{σ}, σ) .

PCG constructions. The OLE construction is derived from [BCG⁺20b, Fig. 1]. However, we extend it by the reusability feature by deriving the sparse polynomials normally sampled in PCG.Gen by applying a random oracle on seeds provided as input to the programmable key generation PCG.Gen_p.

Construction 3: Reusable PCG for $\mathcal{Y}_{\mathsf{OLE}}^R$

Let λ be the security parameter, $\tau = \tau(\lambda)$ be the noise weight, $c \geq 2$ the compression factor, $p = p(\lambda)$ a modulus, $N = N(\lambda)$ a degree, and $R_p = \mathbb{Z}_p[X]/F(X)$ be a ring for a degree-N $F(X) \in \mathbb{Z}_p[X]$. Further, let (DSPF.Gen, DSPF.Eval) be a FSS scheme for sums of τ^2 -point functions with domain [2N] and range \mathbb{Z}_p . Finally, let $\mathcal{H}: \{0,1\}^{\lambda} \to ([N]^{\tau} \times (\mathbb{Z}_p^*)^{\tau})^c$ be a random oracle.

Correlation: The target correlation $\mathcal{Y}_{\mathsf{OLE}}^R$ over ring R_p is defined as

$$\begin{aligned} \mathsf{mk} &= (\rho_0, \rho_1) \leftarrow \mathsf{Setup}_{\mathsf{OLE}}^R(1^\lambda, \rho_0, \rho_1) \\ &((x_0, z_0), (x_1, z_1)) \leftarrow \mathcal{Y}_{\mathsf{OLE}}^R(1^\lambda, \mathsf{mk}) \text{ such that} \\ &x_0 &= F_0(\rho_0), x_1 = F_1(\rho_1), z_0 \overset{\$}{\leftarrow} R_p, z_1 = x_0 \cdot x_1 - z_0 \\ &(x_\sigma, x_0 \cdot x_1 - z_\sigma) \leftarrow \mathsf{RSample}_{\mathsf{OLE}}^R(1^\lambda, \mathsf{mk}, \sigma, (x_\sigma, z_\sigma)) \text{ where} \\ &x_0 &= F_0(\rho_0), x_1 = F_1(\rho_1) \end{aligned}$$

with F_0 and F_1 being PRGs. As proposed by [BCG⁺20b], R_p can be constructed to be isomorphic to N copies of \mathbb{Z}_p . This allows the direct transformation of one OLE over R_p into N independent OLEs over \mathbb{Z}_p .

Public Input: Random R^c – LPN polynomials $a_2, \ldots a_c \in R_p$, defining the vector $\mathbf{a} = (1, a_2, \dots, a_c).$

PCG.Gen_p $(1^{\lambda}, \rho_0, \rho_1)$:

- 1. Compute $\{(\alpha^{\mathbf{i}}_{\sigma}, \beta^{i}_{\sigma})\}_{i \in [c]} \leftarrow \mathcal{H}(\rho_{\sigma})$ for $\sigma \in \{0, 1\}$ where each $\alpha^{i}_{\sigma} \in [N]^{\tau}$ and each
- 2. For $i, j \in [c]$, sample FSS keys $(K_0^{(i,j)}, K_1^{(i,j)}) \stackrel{\$}{\leftarrow} \mathsf{DSPF.Gen}(1^\lambda, \alpha_0^i \boxplus \alpha_1^j, \beta_0^i \otimes \beta_1^j)$. 3. For $\sigma \in \{0, 1\}$, define $\mathsf{k}_\sigma = (\{(\alpha_\sigma^i, \beta_\sigma^i)\}_{i \in [c]}, \{K_\sigma^{(i,j)}\}_{i,j \in [c]})$.
- 4. Output (k_0, k_1) .

PCG.Expand (σ, k_{σ}) :

- 5. Parse k_σ as $(\{(\alpha^{\mathbf{i}}_\sigma, \beta^i_\sigma)\}_{i \in [c]}, \{K^{(i,j)}_\sigma\}_{i,j \in [c]})$. 6. For $i \in [c]$, define (over \mathbb{Z}_p) the degree < N polynomial:

$$e^i_{\sigma}(X) = \sum_{k \in [\tau]} \beta^i_{\sigma}[k] \cdot X^{\alpha^i_{\sigma}[k]}$$

and compose all e^i_{σ} (for $i \in [c]$) to a length-c vector \mathbf{e}_{σ} .

- 7. For $i, j \in [c]$, compute $u_{\sigma}^{i+c(j-1)} \leftarrow \mathsf{DSPF.FullEval}(\sigma, K_{\sigma}^{(i,j)})$ and view this as a degree < 2N polynomial. Compose all u^i_{σ} (for $i \in [c^2]$) to a length- c^2 vector \mathbf{v}_{σ} $\mod F(X)$.
- 8. Compute $x_{\sigma} = \langle \mathbf{a}, \mathbf{e}_{\sigma} \rangle \mod F(X)$ and $z_{\sigma} = \langle \mathbf{a} \otimes \mathbf{a}, \mathbf{v}_{\sigma} \rangle \mod F(X)$.
- 9. Output (x_{σ}, z_{σ}) .

From the previous construction, we derive a VOLE construction in a straightforward way.

Construction 4: Reusable PCG for \mathcal{Y}_{VOLF}^{R}

Let λ be the security parameter, $\tau = \tau(\lambda)$ be the noise weight, $c \geq 2$ the compression factor, $p = p(\lambda)$ a modulus, $N = N(\lambda)$ a degree, and $R_p = \mathbb{Z}_p[X]/F(X)$ be a ring for a degree-N $F(X) \in \mathbb{Z}_p[X]$. Further, let (DSPF.Gen, DSPF.Eval) be a FSS scheme for sums of τ point functions with domain [N] and range \mathbb{Z}_p . Finally, let $\mathcal{H}: \{0,1\}^{\lambda} \to ([N]^{\tau} \times (\mathbb{Z}_p^*)^{\tau})^c$ be a random oracle.

Correlation: The target correlation \mathcal{Y}_{VOLE}^R over ring R_p is defined as

$$\begin{aligned} \mathsf{mk} &= (\rho, x) \leftarrow \mathsf{Setup}_{\mathsf{OLE}}^R(1^\lambda, \rho, x) \\ &((y, z_0), (x, z_1)) \leftarrow \mathcal{Y}_{\mathsf{OLE}}^R(1^\lambda, \mathsf{mk}) \text{ such that} \\ &y &= F(\rho), z_0 \overset{\$}{\leftarrow} R_p, z_1 = x \cdot y - z_0 \\ &(x, x \cdot F(\rho) - z_0) \leftarrow \mathsf{RSample}_{\mathsf{VOLE}}^R(1^\lambda, \mathsf{mk}, 0, (F(\rho), z_0)) \\ &(F(\rho), x \cdot y - z_1) \leftarrow \mathsf{RSample}_{\mathsf{VOLE}}^R(1^\lambda, \mathsf{mk}, 1, (x, z_1)) \end{aligned}$$

with F being a PRG. As proposed by [BCG⁺20b], R_p can be constructed to be isomorphic to N copies of \mathbb{Z}_p . This allows the direct transformation of one VOLE over R_p into N independent VOLEs over \mathbb{Z}_p .

Public Input: Random R^c – LPN polynomials $a_2, \ldots a_c \in R_p$, defining the vector $\mathbf{a} = (1, a_2, \ldots, a_c)$.

 $\mathsf{PCG}.\mathsf{Gen}_{\mathsf{p}}(1^{\lambda},\rho_0,\rho_1)$:

- 1. Parse ρ_1 as x and compute $\{(\alpha^i, \beta^i)\}_{i \in [c]} \leftarrow \mathcal{H}(\rho_0)$ where $x \in \mathbb{Z}_p^*$, each $\alpha^i \in [N]^\tau$ and each $\beta^i \in (\mathbb{Z}_p^*)^\tau$.
- 2. For $i \in [c]$, sample FSS keys $(K_0^i, K_1^j) \stackrel{\$}{\leftarrow} \mathsf{DSPF}.\mathsf{Gen}(1^\lambda, \alpha^i, x \cdot \beta^i)$.
- 3. For $\sigma \in \{0,1\}$, define $k_{\sigma} = (\rho_{\sigma}, \{K_{\sigma}^i\}_{i \in [c]})$.
- 4. Output (k_0, k_1) .

PCG.Expand (σ, k_{σ}) :

5. If $\sigma = 0$, parse k_0 as $(\rho_0, \{K_0^i\}_{i \in [c]})$ and compute $\{(\alpha^i, \beta^i)\}_{i \in [c]} \leftarrow \mathcal{H}(\rho_0)$ where each $\alpha^i \in [N]^{\tau}$ and each $\beta^i \in (\mathbb{Z}_p^*)^{\tau}$. Then, for $i \in [c]$, define (over \mathbb{Z}_p) the degree < N polynomial:

$$e^{i}(X) = \sum_{k \in [\tau]} \beta^{i}[k] \cdot X^{\alpha^{i}[k]}$$

and compose all e^i (for $i \in [c]$) to a length-c vector **e**.

- 6. If $\sigma = 1$, parse k_1 as $(x, \{K_1^i\}_{i \in [c]})$.
- 7. For $i \in [c]$, compute $u^i_{\sigma} \leftarrow \mathsf{DSPF}$.FullEval (σ, K^i_{σ}) and view the result as a degree < N polynomial. Compose all u^i_{σ} (for $i \in [c]$) to a length-c vector \mathbf{v}_{σ} mod F(X).
- 8. Compute $z_{\sigma} = \langle \mathbf{a}, \mathbf{v}_{\sigma} \rangle \mod F(X)$.
- 9 If
 - $-\sigma = 0$, compute $y = \langle \mathbf{a}, \mathbf{e} \rangle \mod F(X)$ and output (y, z_0)
 - $-\sigma = 1$, output (x, z_1) .

Security. We state the following Theorems:

Theorem 3. Assume the R^c -LPN $_{R_p,1,\tau}$ assumption holds and that DSPF is a secure instantiation of a distributed sum of point functions. Then, Construction 3 is a secure reusable PCG for OLE correlations over R_p in the random oracle model.

Theorem 4. Assume the R^c -LPN $_{R_p,1,\tau}$ assumption holds and that DSPF is a secure instantiation of a distributed sum of point functions. Then, Construction 4 is a secure reusable PCG for VOLE correlations over R_p in the random oracle model.

In the following, we provide a proof sketch for Theorem 3. A proof sketch for Theorem 4 follows in a straight-forward way.

Proof. To show that Construction 3 is a secure reusable PCG, we need to show programmability, pseudorandom \mathcal{Y} -correlated outputs, security and key indistinguishability.

Programmability can be shown, by defining ϕ_{σ} as a function, that first computes $\{(\alpha_{\sigma}^{\mathbf{i}}, \beta_{\sigma}^{\mathbf{i}})\}_{i \in [c]} \leftarrow \mathcal{H}(\rho_{\sigma})$, expands these to $\mathbf{e}_{\sigma} \in R_p^c$ as done in the PCG.Expand algorithm, and then outputs $\langle \mathbf{a}, \mathbf{e}_{\sigma} \rangle$.

Pseudorandom \mathcal{Y} -correlated outputs can be shown via a sequence of games. First, we replace the PRG F_{σ} in \mathcal{Y} by ϕ_{σ} . As the random oracle ensures that the secrets e_*^* are sampled uniformly at random, indistinguishability can be shown via a reduction to the R^c -LPN $_{R_p,1,\tau}$ assumption. Next, we skip the DSPF key generation and full evaluation during the expansion. Instead, we directly sample $z_0 \in_R R_p$ and define $z_1 = x_0 \cdot x_1 - z_0$. Here, indistinguishability can be shown analogously to the correctness proof in [BCG⁺20b]. Note that in the previous game for every $i, j \in [c]$, it holds that

$$e_0^i(X) \cdot e_1^j(X) = \sum_{k,l \in [\tau]} \beta_0^i[k] \cdot \beta_1^j[l] \cdot X^{\alpha_0^i[k] \cdot \alpha_1^j[l]}.$$

Therefore, parties can obtain an additive sharing of this product by fully evaluating the (i,j)-th DSPF instance. It follows that $u_0^{i+c(j-1)} + u_1^{i+c(j-1)} = e_0^i(X) \cdot e_1^j(X)$, and hence, $\mathbf{v} = \mathbf{e}_0 \otimes \mathbf{e}_1$. This observation yields the following relation of the outputs:

$$z_0 + z_1 = \langle \mathbf{a} \otimes \mathbf{a}, \mathbf{v}_0 + \mathbf{v}_1 \rangle = \langle \mathbf{a} \otimes \mathbf{a}, \mathbf{e}_0 + \mathbf{e}_1 \rangle$$
$$= \langle \mathbf{a}, \mathbf{e}_0 \rangle \cdot \langle \mathbf{a}, \mathbf{e}_1 \rangle = x_0 \cdot x_1$$

As the correlation of (x_0, x_1, z_0, z_1) is the same in both games, the computation of x_0 and x_1 remains untouched, and the DSPF implies that each z_{σ} is individually pseudorandom, both games are computationally indistinguishable. In the resulting game, the challenger executes the exact same steps independent of the coin b. Therefore, it follows that any adversary wins the final game with probability exactly $\frac{1}{2}$ which implies that any adversary wins the original security game with probability at most $\frac{1}{2}$ + negl.

As $\mathsf{RSample}^R_\mathsf{OLE}$ executes the same steps as the forward sampling $\mathcal{Y}^R_\mathsf{OLE}$, security can be shown analogously to the pseudorandom \mathcal{Y} -correlated outputs property.

Key indistinguishability follows from the security property of the DSPF scheme via a sequence of game hops. We replace one by one the DSPF-keys in k_{σ} with

ones produced by the DSPF-simulator. Indistinguishability between games can be proven via reductions to the security property of the DSPF scheme. Finally, we remove in one more game the PCG key generation and the assignment of $\rho_{1-\sigma}$ as both steps become redundant. The final game is completely independent of the choice of b such that the success probability of $\mathcal A$ is exactly $\frac{1}{2}$ which shows that the success probability of $\mathcal A$ in the initial game is at most $\frac{1}{2} + \mathsf{negl}(\lambda)$.

E Reusable Pseudorandom Correlation Function

On a high level, a pseudorandom correlation function (PCF) allows two parties to generate a large amount of correlated randomness from short seeds. PCF extends the notion of a pseudorandom correlation generator (PCG) in a similar way as a pseudorandom function extends a pseudorandom generator. While a PCG generates a large batch of correlated randomness during one-time expansion, a PCF allows the creation of correlation samples on the fly.

A PCF consists of two algorithms, Gen and Eval. The Gen algorithm computes a pair of short keys distributed to two parties. Then, each party can locally evaluate the Eval algorithm using its key and public input to generate an output of the target correlation. One example of such a correlation is the oblivious linear evaluation (OLE) correlation, defined by a pair of random values (y_0, y_1) where $y_0 = (a, u)$ and $y_1 = (s, v)$ such that v = as + u. Other meaningful correlations are oblivious transfer (OT) and multiplication triples.

PCFs are helpful in two- and multi-party protocols, where parties first set up correlated randomness and then use this data to speed up the computation [DILO22, ANO⁺22, KOR23].

This section presents our definition of reusable PCFs, extending the definition of programmable PCFs from [BCG⁺20a]. Furthermore, we state constructions of reusable PCFs and argue why they satisfy our new definition in Appendix F.

Our modifications and extensions of the definition [BCG⁺20a] reflect the challenges we faced when using PCFs as black-box primitives in our threshold BBS+ protocol. We present our definition and highlight these challenges and changes in the following.

E.1 Definition

Similar to PCGs, PCFs realize a target correlation \mathcal{Y} . While PCFs output single correlation outputs instead of a bunch of correlation as PCGs, we need to slightly adapt the definition of a target correlation. We emphasize the modification in the following.

We formally define a target correlation as a tuple of probabilistic algorithms (Setup, \mathcal{Y}), where Setup takes two inputs and creates a master key mk. These inputs enable fixing parts of the correlation, e.g., the fixed value s. Algorithm \mathcal{Y} uses the master key and an index i to sample correlation outputs. The index i helps to sample the same value if one of the Setup inputs is identical for multiple invocations. The input i is not necessary for correlations for PCGs since the

output of PCG expansion is a bunch of correlation. For PCFs, the output of the evaluation is a single correlation tuple. Thus, we need the index i to sample the same value if one of the Setup inputs is identical for multiple PCF invocations.

Definition 5 (Reverse-sampleable and indexable correlation with setup). Let $\ell_0(\lambda), \ell_1(\lambda) \leq \text{poly}(\lambda)$ be output length functions. Let (Setup, \mathcal{Y}) be a tuple of probabilistic algorithms, such that Setup on input 1^{λ} and two parameters ρ_0, ρ_1 returns a master key mk; algorithm \mathcal{Y} on input 1^{λ} , mk, and index i returns a pair of outputs $(y_0^{(i)}, y_1^{(i)}) \in \{0, 1\}^{\ell_0(\lambda)} \times \{0, 1\}^{\ell_1(\lambda)}$.

We say that the tuple (Setup, \mathcal{Y}) defines a reverse-sampleable and indexable

We say that the tuple (Setup, \mathcal{Y}) defines a reverse-sampleable and indexable correlation with setup if there exists a probabilistic polynomial time algorithm RSample that takes as input 1^{λ} , mk , $\sigma \in \{0,1\}, y_{\sigma}^{(i)} \in \{0,1\}^{\ell_{\sigma}(\lambda)}$ and i, and outputs $y_{1-\sigma}^{(i)} \in \{0,1\}^{\ell_{1-\sigma}(\lambda)}$, such that for all $\sigma \in \{0,1\}$, for all mk , mk' in the range of Setup for arbitrary but fixed input ρ_{σ} , and all $i \in \{0,1\}^*$ the following distributions are statistically close:

$$\begin{split} &\{(y_0^{(i)},y_1^{(i)})|(y_0^{(i)},y_1^{(i)}) \overset{\$}{\leftarrow} \mathcal{Y}(1^{\lambda},\mathsf{mk},i)\} \\ &\{(y_0^{(i)},y_1^{(i)})|(y_0^{\prime(i)},y_1^{\prime(i)}) \overset{\$}{\leftarrow} \mathcal{Y}(1^{\lambda},\mathsf{mk}^{\prime},i), \\ &y_{\sigma}^{(i)} \leftarrow y_{\sigma}^{\prime(i)},y_{1-\sigma}^{\prime(i)} \leftarrow \mathsf{RSample}(1^{\lambda},\mathsf{mk},\sigma,y_{\sigma},i)\}. \end{split}$$

Given the definition of a reverse-sampleable and indexable correlation with setup, we define our primitive called *strong reusable PCF* (srPCF). Our definition builds on the definition of a strong PCF of Boyle et al. [BCG⁺20a] and extends it by a reusability feature. Note that [BCG⁺20a] presents a separate definition of this reusability feature for PCFs, but this property also affects the other properties of a PCF. Therefore, we merge these definitions. Additionally, the reusability definition of Boyle et al. works only for the semi-honest setting, while our definition covers malicious adversaries. The crucial point to cover malicious adversaries is to allow the corrupted party to choose an arbitrary value as its input to the key generation. Our definitions give this power to the adversary, while the definitions of Boyle et al. use randomly chosen inputs.

A PCF must fulfill two properties. First, the pseudorandomness property intuitively states that the joint outputs of the Eval algorithm are computationally indistinguishable from outputs of the correlation \mathcal{Y} . Second, the security property intuitively guarantees that the PCF output of party $P_{1-\sigma}$ is indistinguishable from a reverse-sampled value. Indistinguishability holds even if the adversary corrupts party P_{σ} and learns its key. Hence, this property provides security against an insider.

Similarly to the notions of weak and strong PRFs, there exist the notions of weak and strong PCFs. For a weak PCF, we consider the Eval algorithm to be executed on randomly chosen inputs, while for a strong PCF, we consider arbitrarily chosen inputs. Boyle et al. [BCG⁺20a] showed a generic transformation from a weak to a strong PCF using a hash function modeled as a programmable random oracle. In Appendix F, we present constructions for weak srPCFs, which then yield strong srPCFs based on the transformation of Boyle et al.

A PCF needs to meet two additional requirements to satisfy the reusability features. First, an adversary cannot learn any information about the other party's input used for the key generation from its own key. This is modeled by the key indistinguishability property and the corresponding game in Figure 11. In the game, the challenger samples two random values and uses one for the key generation. Then, given the corrupted party's key and the random values, the adversary has to identify which of the two random value was used. Second, two efficiently computable functions must exist to compute the reusable parts of the correlation from the setup input and the public evaluation input. Formally, we state the definition of a strong reusable PCF next.

Definition 6 (Strong reusable pseudorandom correlation function (sr-**PCF**)). Let (Setup, \mathcal{Y}) be a reverse-sampleable and indexable correlation with setup which has output length functions $\ell_0(\lambda), \ell_1(\lambda)$, and let $\lambda \leq \eta(\lambda) \leq \mathsf{poly}(\lambda)$ be an input length function. Let (PCF.Gen, PCF.Eval) be a pair of algorithms with the following syntax:

- PCF.Gen $(1^{\lambda}, \rho_0, \rho_1)$ is a probabilistic polynomial-time algorithm that on input the security parameter 1^{λ} and reusable inputs ρ_0, ρ_1 outputs a pair of keys (k_0, k_1) .
- PCF.Eval (σ, k_{σ}, x) is a deterministic polynomial-time algorithm that on input $\sigma \in \{0,1\}$, key k_{σ} and input value $x \in \{0,1\}^{\eta(\lambda)}$ outputs a value $y_{\sigma} \in \{0,1\}$ $\{0,1\}^{\check{\ell}_{\sigma}(\lambda)}$.

We say (PCF.Gen, PCF.Eval) is a strong reusable pseudorandom correlation function (srPCF) for (Setup, \mathcal{Y}), if the following conditions hold:

Strong pseudorandom y-correlated outputs. For every non-uniform adversary A of size $poly(\lambda)$ asking at most $poly(\lambda)$ queries to the oracle $\mathcal{O}_b(\cdot)$, it holds

$$\left| \Pr[\mathsf{Exp}^{\mathsf{s-pr}}_{\mathcal{A}}(\lambda) = 1] - \frac{1}{2} \right| \leq \mathsf{negl}(\lambda)$$

for all sufficiently large λ , where $\mathsf{Exp}^\mathsf{s-pr}_\mathcal{A}(\lambda)$ is as defined in Figure 9. - **Strong security.** For each $\sigma \in \{0,1\}$ and non-uniform adversary \mathcal{A} of size $poly(\lambda)$ asking at most $poly(\lambda)$ queries to oracle $\mathcal{O}_b(\cdot)$, it holds

$$\left|\Pr[\mathsf{Exp}^{\mathsf{s-sec}}_{\mathcal{A},\sigma}(\lambda) = 1] - \frac{1}{2}\right| \leq \mathsf{negl}(\lambda)$$

for all sufficiently large λ , where $\mathsf{Exp}^{\mathsf{s-sec}}_{\mathcal{A},\sigma}(\lambda)$ is as defined in Figure 10.

Programmability. There exist public efficiently computable functions f_0, f_1 , such that for all $x \in \{0,1\}^{\eta(\lambda)}$ and all $\rho_0, \rho_1 \in \{0,1\}^*$

$$\Pr \begin{bmatrix} (\mathsf{k}_0,\mathsf{k}_1) \leftarrow \mathsf{PCF}.\mathsf{Gen}(1^\lambda,\rho_0,\rho_1) \\ (a,c) \leftarrow \mathsf{PCF}.\mathsf{Eval}(0,\mathsf{k}_0,x), & : \\ (b,d) \leftarrow \mathsf{PCF}.\mathsf{Eval}(1,\mathsf{k}_1,x) & b = f_1(\rho_1,x) \end{bmatrix} \geq 1 - \mathsf{negl}(\lambda).$$

```
\mathsf{Exp}^{\mathsf{s-pr}}_{\mathcal{A}}(\lambda) :
                                                                            \mathcal{O}_0(x):
(\rho_0, \rho_1) \leftarrow \mathcal{A}_0(1^{\lambda})
                                                                            if (x, y_0, y_1) \in \mathcal{Q}:
                                                                                 return (y_0, y_1)
\mathsf{mk} \leftarrow \mathsf{Setup}(1^{\lambda}, \rho_0, \rho_1)
(\mathsf{k}_0,\mathsf{k}_1) \leftarrow \mathsf{PCF}.\mathsf{Gen}(1^\lambda,\rho_0,\rho_1) else :
                                                                                   (y_0, y_1) \leftarrow \mathcal{Y}(1^{\lambda}, \mathsf{mk}, x)
Q = \emptyset
                                                                                  \mathcal{Q} = \mathcal{Q} \cup \{(x, y_0, y_1)\}\
b \stackrel{\$}{\leftarrow} \{0,1\}
b' \leftarrow \mathcal{A}_1^{\mathcal{O}_b(\cdot)}(1^{\lambda})
if b = b'return 1
                                                                                  return (y_0, y_1)
                                                                            \mathcal{O}_1(x):
else return 0
                                                                            for \sigma \in \{0, 1\}:
                                                                                   y_{\sigma} \leftarrow \mathsf{PCF.Eval}(\sigma, \mathsf{k}_{\sigma}, x)
                                                                            return (y_0, y_1)
```

Fig. 9: Strong pseudorandom \mathcal{Y} -correlated outputs of a PCF.

- **Key indistinguishability.** For any $\sigma \in \{0,1\}$ and non-uniform adversary $\mathcal{A} = (\mathcal{A}_0, \mathcal{A}_1)$, it holds

$$\Pr[\mathsf{Exp}^{\mathsf{key-ind}}_{\mathcal{A},\sigma}(\lambda) = 1] \leq \frac{1}{2} + \mathsf{negl}(\lambda)$$

for all sufficiently large λ , where $\mathsf{Exp}^{\mathsf{key-ind}}_{\mathcal{A},\sigma}$ is as defined in Figure 11.

Fig. 10: Strong security of a PCF.

E.2 Correlations

Here, we state the correlations required for our PCF-based precomputation protocol (cf. Appendix G.2). As these correlations differ slightly from the correla-

```
 \begin{array}{c} \frac{\mathsf{Exp}_{\mathcal{A},\sigma}^{\mathsf{key}\text{-}\mathsf{ind}}(\lambda):}{b \overset{\$}{\leftarrow} \{0,1\}} \\ \rho_{1-\sigma}^{(0)}, \rho_{1-\sigma}^{(1)} \overset{\$}{\leftarrow} \{0,1\}^* \\ \rho_{1-\sigma} \leftarrow \rho_{1-\sigma}^{(b)} \\ \rho_{\sigma} \leftarrow \mathcal{A}_0(1^{\lambda}) \\ (\mathsf{k}_0,\mathsf{k}_1) \leftarrow \mathsf{PCF}.\mathsf{Gen}(1^{\lambda},\rho_0,\rho_1) \\ b' \leftarrow \mathcal{A}_1(1^{\lambda},\mathsf{k}_{\sigma},\rho_{1-\sigma}^{(0)},\rho_{1-\sigma}^{(1)}) \\ \mathbf{if} \ b' = b \ \mathbf{return} \ 1 \\ \mathbf{else} \ \mathbf{return} \ 0 \end{array}
```

Fig. 11: Key Indistinguishability of a reusable PCF.

tions required by our PCG-based offline phase (cf. Section 5), we state them in the following for completeness.

Our OLE correlation over ring R is given by $c_1 = ab + c_0$, where $a, b, c_0, c_1 \in R$. Moreover, we require a and b being computed by a weak pseudorandom function (PRF). Formally, we define the reverse-sampleable and indexable target correlation with setup (Setup_{OLE}, \mathcal{Y}_{OLE}) over ring R as

$$(k, k') \leftarrow \mathsf{Setup}_{\mathsf{OLE}}(1^{\lambda}, k, k') \,,$$

$$((F_k(i), u), (F_{k'}(i), v)) \leftarrow \mathcal{Y}_{\mathsf{OLE}}(1^{\lambda}, (k, k'), i) \quad \text{such that}$$

$$v = F_k(i) \cdot F_{k'}(i) + u \,,$$

$$(5)$$

where $u \stackrel{\$}{\leftarrow} R, u \in R$ and F being a (PRF) with key k, k'. Note that while the Setup algorithm for our OLE and VOLE correlation essentially is the identity function, the algorithm might be more complex for other correlations. The reverse-sampling algorithm is defined such that $(F_{k'}(i), F_k(i) \cdot F_{k'}(i) + u) \leftarrow \mathsf{RSample}_{\mathsf{OLE}}(1^\lambda, (k, k'), 0, (F_k(i), u), i)$ and $(F_k(i), v - F_k(i) \cdot F_{k'}(i)) \leftarrow \mathsf{RSample}_{\mathsf{OLE}}(1^\lambda, (k, k'), 1, (F_{k'}(i), v), i)$.

Our VOLE correlation is the same as OLE but the value b is fixed over multiple correlation samples, i.e., $\vec{c_1} = \vec{a}b + \vec{c_0}$, where each correlation sample contains one component of the vectors. We formally define the reverse-sampleable and indexable target correlation with setup (Setup_{VOLE}, \mathcal{Y}_{VOLE}) over ring R as

$$(k,b) \leftarrow \mathsf{Setup}_{\mathsf{VOLE}}(1^{\lambda},k,b)\,,$$

$$((F_k(i),u),(b,v)) \leftarrow \mathcal{Y}_{\mathsf{VOLE}}(1^{\lambda},(k,b),i) \quad \text{such that}$$

$$v = F_k(i) \cdot b + u\,,$$

$$(6)$$

where $u \stackrel{\$}{\leftarrow} R, b, v \in R$ and F being a weak pseudorandom function (PRF) with key k. Note that b is fixed over all correlation samples, while u and v are not. The reverse-sampling algorithm is defined such that $(b, F_k(i) \cdot b + u) \leftarrow$

```
\begin{aligned} \mathsf{RSample}_{\mathsf{VOLE}}(1^{\lambda},(k,b),0,(F_k(i),u),i) \quad \text{ and } \quad (F_k(i),v \ - \ F_k(i) \ \cdot \ b) \quad \leftarrow \\ \mathsf{RSample}_{\mathsf{VOLE}}(1^{\lambda},(k,b),1,(b,v),i). \end{aligned}
```

We state PCF constructions realizing these definitions of OLE and VOLE correlations in Appendix F. The VOLE PCF construction is taken from [BCG⁺20a], and the OLE PCF follows a straightforward adaptation of the VOLE PCF.

F Reusable PCF Constructions

This sections presents construction of reusable PCFs for VOLE and OLE correlations as defined in Section 3.2. We first present the reusable PCF for VOLE and then for OLE.

The VOLE construction heavily builds on the constructions of [BCG⁺20a], which provides only weak PCF. However, Boyle et al. presented a generic transformation from weak to strong PCF using a programmable random oracle. This transformation is also straightforwardly applicable to reusable PCFs. Therefore, we state a weak reusable PCF in the following and emphasize that this construction can be extended to a strong reusable PCF in the programmable random oracle model.

The following construction is taken from [BCG⁺20a, Fig. 22]. It builds on a weak PRF F and a function secret sharing for the multiplication of F with a scalar.

```
Construction 5: Reusable PCF for \mathcal{Y}_{\text{VOLE}}

Let \mathcal{F} = \{F_k : \{0,1\}^n \to R\}_{k \in \{0,1\}^\lambda} be a weak PRF and FFS = (FFS.Gen, FFS.Eval) an FSS scheme for \{c \cdot F_k\}_{c \in R, k \in \{0,1\}^\lambda} with weak pseudorandom outputs. Let further \rho_0 \in \{0,1\}^\lambda, \rho_1 \in R.

PCF.Gen<sub>p</sub>(1^\lambda, \rho_0, \rho_1):

1. Set the weak PRF key k \leftarrow \rho_0 and b \leftarrow \rho_1.

2. Sample a pair of FSS keys (K_0^{\text{FFS}}, K_1^{\text{FFS}}) \leftarrow \text{FFS.Gen}(1^\lambda, b \cdot F_k).

3. Output the keys k_0 = (K_0^{\text{FFS}}, k) and k_1 = (K_1^{\text{FFS}}, b).

PCF.Eval(\sigma, k_\sigma, x): On input a random x:

- If \sigma = 0:

1. Let c_0 = -\text{FFS.Eval}(0, K_0^{\text{FFS}}, x).

2. Let a = F_k(x).

3. Output (a, c_0).

- If \sigma = 1:

1. Let c_1 = \text{FFS.Eval}(1, K_1^{\text{FFS}}, x).

2. Output (b, c_1).
```

Theorem 5. Let $R = R(\lambda)$ be a finite commutative ring. Suppose there exists an FSS scheme for scalar multiples of a family of weak pseudorandom functions $\mathcal{F} = \{F_k : \{0,1\}^{\eta} \to R\}_{k \in \{0,1\}^{\lambda}}$. Then, there is a reusable PCF for the VOLE correlation over R as defined in Appendix E.2, given by Construction 5.

Proof. Boyle et al. showed in their proof of [BCG⁺20a, Theorem 5.3] that Construction 5 satisfies pseudorandom \mathcal{Y}_{VOLE} -correlated outputs and security. Although we slightly adapted our definition to consider reusable inputs, their argument still holds. Further, it is easy to see that programmability holds for functions $f_0(\rho_0, x) = F_{\rho_0}(x)$ and $f_1(\rho_1, x) = \rho_1$. Finally, key indistinguishability follows from the secrecy property of the FSS scheme. The secrecy property states that for every function f of the function family, there exists a simulator $\mathcal{S}(1^{\lambda})$ such that the output of \mathcal{S} is indistinguishable from the FSS keys generated correctly using the FFS.Gen-algorithm.

To briefly sketch the proof of key indistinguishability, we define a hybrid experiment, where inside the PCF key generation, we use $\mathcal S$ to simulate FSS keys. These simulated FSS keys are used inside the PCF key, which is given to $\mathcal A_1$. We can show via a reduction to the FSS secrecy that the original $\operatorname{Exp}^{\mathsf{key-ind}}$ game is indistinguishable from the hybrid experiment. For the hybrid experiment, it is easy to see that the adversary can only guess bit b' since the simulated PCF key is independent of $\rho_{1-\sigma}^{(0)}, \rho_{1-\sigma}^{(1)}$ and hence also independent of b. It follows that $\Pr[\operatorname{Exp}_{\mathcal A,\sigma}^{\mathsf{key-ind}}(\lambda)=1] \leq \frac{1}{2} + \mathsf{negl}(\lambda)$.

G PCF-based Threshold Preprocessing Protocol

In this section, we state the PCF-based instantiation of $\mathcal{F}_{\mathsf{Prep}}$. As it is conceptually very similar to the PCG-based instantiation in Section 5, we omit a detailed description and intuition here. We refer the reader to Section 5 for an intuition and a detailed description.

Our protocol $\pi_{\mathsf{Prep}}^{\mathsf{PCF}}$ builds on reusable PCFs for VOLE and OLE correlations. As ssid, which is used to evaluate the PCFs, is provided by the environment, we require strong reusable PCFs.

G.1 Setup Functionality

The setup functionality is identical to $\mathcal{F}^{PCG}_{\mathsf{Setup}}$ just that the functionality generates PCF keys instead of PCG keys. For the sake of completeness, we formally state $\mathcal{F}^{PCF}_{\mathsf{Setup}}$ next.

Functionality
$$\mathcal{F}_{\mathsf{Setup}}^{\mathsf{PCF}}$$

Let (PCF_{VOLE}.Gen, PCF_{VOLE}.Eval) be an srPCF for VOLE correlations and let (PCF_{OLE}.Gen, PCF_{OLE}.Eval) be an srPCF for OLE correlations. The setup functionality interacts with parties P_1, \ldots, P_n and ideal-world adversary \mathcal{S} . Setup:

Upon receiving (setup, sid, $\rho_a^{(i)}$, $\rho_s^{(i)}$, $\rho_e^{(i)}$, sk_i, $\{\mathsf{pk}_\ell^{(i)}\}_{\ell \in [n]}$) from every party P_i send (setup) to $\mathcal S$ and do:

```
1. Check if g_2^{\mathsf{sk}_\ell} = \mathsf{pk}_\ell^{(i)} for every \ell, i \in [n]. If the check fails, send abort to all
          parties and S.
          Else, compute for every pair of parties (P_i, P_j):
        (a) (k_{i,j,0}^{\text{VOLE}}, k_{i,j,1}^{\text{VOLE}}) \leftarrow \text{PCF}_{\text{VOLE}}.\text{Gen}(1^{\lambda}, \rho_a^{(i)}, \text{sk}_j),

(b) (k_{i,j,0}^{(\text{OLE},1)}, k_{i,j,1}^{(\text{OLE},1)}) \leftarrow \text{PCF}_{\text{OLE}}.\text{Gen}(1^{\lambda}, \rho_a^{(i)}, \rho_s^{(j)}), and

(c) (k_{i,j,0}^{(\text{OLE},2)}, k_{i,j,1}^{(\text{OLE},2)}) \leftarrow \text{PCF}_{\text{OLE}}.\text{Gen}(1^{\lambda}, \rho_a^{(i)}, \rho_e^{(j)}).
                                                                                                                   (\mathsf{sid}, \mathsf{k}_{i,j,0}^{\mathsf{VOLE}}, \mathsf{k}_{j,i,1}^{\mathsf{VOLE}}, \mathsf{k}_{i,j,0}^{(\mathsf{OLE},1)}, \mathsf{k}_{j,i,1}^{(\mathsf{OLE},1)}, \mathsf{k}_{i,j,0}^{(\mathsf{OLE},2)})
2. Send
          \mathsf{k}_{j,i,1}^{(\mathsf{OLE},2)})_{j\neq i} to every party P_i.
```

PCF-based Preprocessing Protocol

In this section, we formally present our PCF-based preprocessing protocol in the $(\mathcal{F}_{KG}, \mathcal{F}_{Setup})$ -hybrid model.

Construction 6: $\pi_{\mathsf{Prep}}^{\mathsf{PCF}}$

Let $(\mathsf{PCF}_{\mathsf{VOLE}}.\mathsf{Gen}, \mathsf{PCF}_{\mathsf{VOLE}}.\mathsf{Eval})$ be an srPCF for VOLE correlations and let (PCF_{OLE}.Gen, PCF_{OLE}.Eval) be an srPCF for OLE correlations.

We describe the protocol from the perspective of P_i .

Initialization. Upon receiving input (init, sid), do:

- 1. Send (keygen, sid) to \mathcal{F}_{KG} .
- 2. Upon receiving (sid, sk_i, pk, {pk_ℓ⁽ⁱ⁾}_{ℓ∈[n]}) from \mathcal{F}_{KG} , sample $\rho_a^{(i)}, \rho_s^{(i)}, \rho_e^{(i)} \in \{0, 1\}^{\lambda}$ and send (setup, sid, $\rho_a^{(i)}, \rho_s^{(i)}, \rho_e^{(i)}, \mathsf{sk}_i, \{\mathsf{pk}_{\ell}^{(i)}\}_{\ell\in[n]}$) to $\mathcal{F}_{\mathsf{Setup}}$.

 3. Upon receiving (sid, $\mathsf{k}_{i,j,0}^{\mathsf{VOLE}}, \mathsf{k}_{j,i,1}^{\mathsf{VOLE}}, \mathsf{k}_{j,i,1}^{\mathsf{OLE},1}, \mathsf{k}_{i,j,0}^{\mathsf{OLE},1}, \mathsf{k}_{i,j,0}^{\mathsf{OLE},1}, \mathsf{k}_{i,j,0}^{\mathsf{OLE},2})$
- $k_{j,i,1}^{(\mathsf{OLE},2)})_{j\neq i}$ from $\mathcal{F}_{\mathsf{Setup}},$ output $\mathsf{pk}.$

Tuple. Upon receiving input (tuple, sid, ssid, \mathcal{T}), compute:

```
 \begin{array}{ll} \text{4. for } j \in \mathcal{T} \setminus \{i\}; \\ \text{(a) } (a_i, c_{i,j,0}^{\text{VOLE}}) = \mathsf{PCF}_{\text{VOLE}}.\mathsf{Eval}(0, \mathsf{k}_{i,j,0}^{\text{VOLE}}, \mathsf{ssid}), \\ \text{(b) } (\mathsf{sk}_i, c_{j,i,1}^{\text{VOLE}}) = \mathsf{PCF}_{\text{VOLE}}.\mathsf{Eval}(1, \mathsf{k}_{j,i,0}^{\text{VOLE}}, \mathsf{ssid}), \end{array} 
                      (b) (\mathsf{sk}_{i}, c_{j,i,1}) = \mathsf{PCF}_{\mathsf{OLE}}.\mathsf{Eval}(1, \mathsf{k}_{j,i,0}, \mathsf{ssid}),

(c) (a_{i}, c_{i,j,0}^{(\mathsf{OLE},1)}) = \mathsf{PCF}_{\mathsf{OLE}}.\mathsf{Eval}(0, \mathsf{k}_{i,j,0}^{(\mathsf{OLE},1)}, \mathsf{ssid}),

(d) (s_{i}, c_{j,i,1}^{(\mathsf{OLE},1)}) = \mathsf{PCF}_{\mathsf{OLE}}.\mathsf{Eval}(1, \mathsf{k}_{j,i,1}^{(\mathsf{OLE},1)}, \mathsf{ssid}),

(e) (a_{i}, c_{i,j,0}^{(\mathsf{OLE},2)}) = \mathsf{PCF}_{\mathsf{OLE}}.\mathsf{Eval}(0, \mathsf{k}_{i,j,0}^{(\mathsf{OLE},2)}, \mathsf{ssid}),

(f) (e_{i}, c_{j,i,1}^{(\mathsf{OLE},2)}) = \mathsf{PCF}_{\mathsf{OLE}}.\mathsf{Eval}(1, \mathsf{k}_{j,i,1}^{(\mathsf{OLE},2)}, \mathsf{ssid}).
5. \delta_{i} = a_{i}(e_{i} + L_{i,\mathcal{T}}\mathsf{sk}_{i}) + \sum_{j \in \mathcal{T} \setminus \{i\}} \left( L_{i,\mathcal{T}} c_{j,i,1}^{\mathsf{VOLE}} - L_{j,\mathcal{T}} c_{i,j,0}^{\mathsf{VOLE}} + c_{j,i,1}^{(\mathsf{OLE},2)} - c_{i,j,0}^{(\mathsf{OLE},2)} \right)
6. \alpha_{i} = a_{i}s_{i} + \sum_{j \in \mathcal{T} \setminus \{i\}} \left( c_{j,i,1}^{(\mathsf{OLE},1)} - c_{i,j,0}^{(\mathsf{OLE},1)} \right)
  Finally, output (sid, ssid, a_i, e_i, s_i, \delta_i, \alpha_i).
```

Theorem 6. Let PCF_{VOLE} be an srPCF for VOLE correlations and let PCF_{OLE} be an srPCF for OLE correlations as defined in Appendix E.2. Then, protocol $\pi_{\mathsf{Prep}}^{\mathsf{PCF}}$ UC-realizes $\mathcal{F}_{\mathsf{Prep}}$ in the $(\mathcal{F}_{\mathsf{KG}}, \mathcal{F}_{\mathsf{Setup}})$ -hybrid model in the presence of malicious adversaries controlling up to t-1 parties.

The proof works analogously to the proof of Theorem 2, which is presented in Appendix L. Therefore, we omit the proof of Theorem 6 for the sake of conciseness.

H Ideal Threshold Signature Functionality

In this section, we state our ideal threshold functionality \mathcal{F}_{tsig} on which we base our security analysis of the online protocol (cf. Theorem 1). The functionality is presented in the universal composability (UC) framework and we refer the reader to Appendix B for a brief introduction into the UC framework and its notation. $\mathcal{F}_{\mathsf{tsig}}$ is a modification of the functionality proposed by Canetti et al. [CGG⁺20]. First, we allow the parties to specify a set of signers \mathcal{T} during the signing request. This allows us to account for a flexible threshold of signers instead of requiring all n parties to sign. Second, we model the signed message as an array of messages. This change accounts for signature schemes allowing signing k messages simultaneously, such as BBS+. Third, we remove the identifiability property, the key-refresh, and the corruption/decorruption interface. The key-refresh and the corruption/decorruption interface are not required in our scenario as we consider a static adversary in contrast to the mobile adversary in [CGG⁺20]. Fourth, we allow every party to sign only one message per ssid. Finally, at the end of the signing phase, honest parties might output abort instead of a valid signature. This modification is due to our protocol not providing robustness or identifiable abort.

Next, we state the full formal description of our threshold signature functionality \mathcal{F}_{tsig} .

Functionality \mathcal{F}_{tsig}

The functionality is parameterized by a threshold parameter t. We denote a set of t parties by \mathcal{T} . For a specific session id sid, the sub-procedures Signing and Verification can only be executed once a tuple (sid, \mathcal{V}) is recorded.

Key-generation.

- 1. Upon receiving (keygen, sid) from some party P_i , interpret sid = (\ldots, \mathbf{P}) , where $\mathbf{P} = (P_1, \ldots, P_n)$.
 - If $P_i \in \mathbf{P}$, send to \mathcal{S} and record (keygen, sid, i).
 - Otherwise ignore the message.
- 2. Once (keygen, sid, i) is recorded for all $P_i \in \mathbf{P}$, send (pubkey, sid) to the adversary \mathcal{S} and do:
 - (a) Upon receiving (pubkey, sid, V) from S, record (sid, V).
 - (b) Upon receiving (pubkey, sid) from $P_i \in \mathbf{P}$, output (pubkey, sid, \mathcal{V}) if it is recorded. Else ignore the message.

Signing.

- 1. Upon receiving (sign, sid, ssid, \mathcal{T} , $\mathbf{m} = (m_1, \ldots, m_k)$) with $\mathcal{T} \subseteq \mathbf{P}$, from $P_i \in \mathcal{T}$ and no tuple (sign, sid, ssid, \cdot , \cdot , i) is stored, send to \mathcal{S} and record (sign, sid, ssid, \mathcal{T} , \mathbf{m} , i).
- 2. Upon receiving (sign, sid, ssid, \mathcal{T} , $\mathbf{m} = (m_1, \dots, m_k), i$) from \mathcal{S} , record (sign, sid, ssid, \mathcal{T} , \mathbf{m} , i) if $P_i \in \mathcal{C}$. Else ignore the message.
- 3. Once (sign, sid, ssid, \mathcal{T} , m, i) is recorded for all $P_i \in \mathcal{T}$, send (sign, sid, ssid, \mathcal{T} , m) to the adversary \mathcal{S} .
- 4. Upon receiving (sig, sid, ssid, \mathcal{T} , m, σ , \mathcal{I}) from \mathcal{S} , where $\mathcal{I} \subseteq \mathcal{T} \setminus \mathcal{C}$, do:
 - If there exists a record (sid , \mathbf{m} , σ , 0), output an error.
 - Else, record (sid, $\mathbf{m}, \sigma, \mathcal{V}(\mathbf{m}, \sigma)$), send (sig, sid, ssid, $\mathcal{T}, \mathbf{m}, \sigma$) to all $P_i \in \mathcal{T} \setminus (\mathcal{C} \cup \mathcal{I})$ and send (sig, sid, ssid, \mathcal{T}, \mathbf{m} , abort) to all $P_i \in \mathcal{T} \cap \mathcal{I}$.

Verification.

KeyGen.

Upon receiving (verify, sid, $\mathbf{m} = (m_1, \dots, m_k), \sigma, \mathcal{V}'$) from a party Q, send the tuple (verify, sid, $\mathbf{m}, \sigma, \mathcal{V}'$) to S and do:

- If $\mathcal{V}' = \mathcal{V}$ and a tuple (sid, $\mathbf{m}, \sigma, \beta'$) is recorded, then set $\beta = \beta'$.
- Else, if $\mathcal{V}' = \mathcal{V}$ and less than t parties in \mathbf{P} are corrupted, set $\beta = 0$ and record (sid, $\mathbf{m}, \sigma, 0$).
- Else, set $\beta = \mathcal{V}'(\mathbf{m}, \sigma)$.

Output (verified, sid, $\mathbf{m}, \sigma, \beta$) to Q.

I Proof of Theorem 1

This section presents the proof of our online protocol, i.e., Theorem 1.

Proof. We construct a simulator S that interacts with the environment and the ideal functionality $\mathcal{F}_{\mathsf{tsig}}$. Since the security statement for UC requires that for every real-world adversary \mathcal{A} , there is a simulator S, we allow S to execute \mathcal{A} internally. In the internal execution of \mathcal{A} , S acts as the environment and the honest parties. In particular, S forwards all messages between its environment and A. The adversary \mathcal{A} creates messages for the corrupted parties. These messages are sent to S in the internal execution. Note that this scenario also covers dummy adversaries, which just forward messages received from the environment. An output of S indistinguishable from the output of A in the real-world execution is created by simulating a protocol transcript towards A that is indistinguishable from the real-world execution and outputting whatever A outputs in the simulated execution. Since the protocol $\pi_{\mathsf{TBBS}+}$ is executed in the $\mathcal{F}_{\mathsf{Prep}}$ -hybrid model, S impersonates the hybrid functionality $\mathcal{F}_{\mathsf{Prep}}$ in the internal execution.

We start with presenting our simulator S.

Simulator S

- 1. Upon receiving (init, sid) from corrupted party P_j , send (keygen, sid) on behalf of P_j to $\mathcal{F}_{\mathsf{tsig}}$.
- 2. Upon receiving (pubkey, sid) from $\mathcal{F}_{\mathsf{tsig}}$ simulate the initialization phase of $\mathcal{F}_{\mathsf{Prep}}$ to get pk. In particular, sample sk $\stackrel{\$}{\leftarrow} \mathbb{Z}_p$ and send pk = g_2^{sk} to \mathcal{A} .
- 3. Upon receiving $(ok, Tuple(\cdot, \cdot, \cdot))$ from \mathcal{A} , send $(pubkey, sid, Verify_{pk}(\cdot, \cdot))$ to \mathcal{F}_{tsig} .

Sign.

- 1. Upon receiving (sign, sid, ssid, \mathcal{T} , $\mathbf{m} = \{m_\ell\}_{\ell \in [k]}, i$) from $\mathcal{F}_{\mathsf{tsig}}$ for honest party P_i , simulate the tuple phase of $\mathcal{F}_{\mathsf{Prep}}$ to get $(a_i, e_i, s_i, \delta_i, \alpha_i)$ for P_i . Then, compute $(A_i := (g_1 \cdot \prod_{\ell \in [k]} h_\ell^{m_\ell})^{a_i} \cdot h_0^{\alpha_i}, \delta_i, e_i, s_i)$ and send it to the corrupted parties in \mathcal{T} in the internal execution.
- 2. Upon receiving (sign, sid, ssid, \mathcal{T} , m) from \mathcal{Z} to corrupted party P_j , send message to P_j in the internal execution and o:
 - (a) Upon receiving (tuple, sid, ssid, \mathcal{T}) on behalf of $\mathcal{F}_{\mathsf{Prep}}$ from corrupted party P_j with $j \in \mathcal{T}$ return $(a_j, e_j, s_j, \delta_j, \alpha_j) \leftarrow \mathsf{Tuple}(\mathsf{ssid}, \mathcal{T}, j)$ to P_j .
 - (b) Forward (sign, sid, ssid, \mathcal{T} , m, j) to \mathcal{F}_{tsig} and define an empty set $\mathcal{I}_j = \emptyset$ of honest parties that received signature shares from corrupted party P_i .
 - (c) Upon receiving (sid, ssid, \mathcal{T} , m, $A'_{j,i}$, $\delta'_{j,i}$, $e'_{j,i}$, $s'_{j,i}$) from P_j to honest party P_i in the internal execution, add P_i to $\widehat{\mathcal{I}}_j$.
- 3. Upon receiving (sign, sid, ssid, \mathcal{T} , m) from \mathcal{F}_{tsig} , do:
 - Use tuple $(a_j, e_j, s_j, \delta_j, \alpha_j)$ to compute honestly generated $(A_j, \delta_j, e_j, s_j)$ for $P_j \in \mathcal{T} \cap \mathcal{C}$. Compute honestly generated signature $\sigma = (A, e, s)$ as honest parties do using $(A_\ell, \delta_\ell, e_\ell, s_\ell)$ for $P_\ell \in \mathcal{T}$.
 - For each honest party P_i recompute signature σ_i obtained by P_i as honest parties do by using A'_{j,i}, δ'_{j,i}, e'_{j,i}, s'_{j,i} for P_j ∈ T ∩ C.
 We define set I of honest parties that obtained no or an invalid signa-
 - We define set \mathcal{I} of honest parties that obtained no or an invalid signature. First set, $\mathcal{I} = (\mathcal{T} \setminus \mathcal{C}) \setminus (\bigcap_{j \in \mathcal{T} \cap \mathcal{C}} \widehat{\mathcal{I}}_j)$, i.e., add all honest parties to \mathcal{I} that did not receive signature shares from all corrupted parties in \mathcal{T} . Next, compute $\mathcal{I} = \mathcal{I} \cup \{i : \sigma_i \neq \sigma\}$, i.e., add all honest parties that obtained a signature different to the honestly generated signature. If there exists $\sigma_i \neq \sigma$ such that $\mathsf{Verify}_{\mathsf{pk}}(\mathbf{m}, \sigma_i) = 1$ and $(\mathtt{sig}, \mathsf{sid}, \mathsf{ssid}, \cdot, \mathbf{m}, \sigma_i, \cdot)$ was not sent to $\mathcal{F}_{\mathsf{tsig}}$ before, output fail and stop the execution.
 - Finally, send (sig, sid, ssid, \mathcal{T} , \mathbf{m} , σ , \mathcal{I}) to $\mathcal{F}_{\mathsf{tsig}}$.

Verify. Upon receiving (verify, sid, m, σ , Verify_{pk'} (\cdot, \cdot)) from \mathcal{F}_{tsig} check if

- $\mathsf{Verify}_{\mathsf{pk'}}(\cdot, \cdot) = \mathsf{Verify}_{\mathsf{pk}}(\cdot, \cdot) ,$
- (sig, sid, ssid, \cdot , m, σ , \cdot) was not sent to $\mathcal{F}_{\mathsf{tsig}}$ before
- Verify_{pk} $(\mathbf{m}, \sigma) = 1$.

If the checks hold, output fail and stop the execution.

Lemma 1. If simulator S does not outputs fail, protocol $\pi_{\mathsf{TBBS}+}$ UC-realizes $\mathcal{F}_{\mathsf{tsig}}$ in the $\mathcal{F}_{\mathsf{Prep}}$ -hybrid model in the presence of malicious adversaries controlling up to t-1 parties.

Proof. If the simulator S does not outputs fail, it behaves precisely as the honest parties in real-world execution. Therefore, the simulation is perfect, and no environment can distinguish between the real and ideal worlds.

Lemma 2. Assuming the strong unforgeability of BBS+, the probability that S outputs fail is negligible.

Proof. We show Lemma 2 via contradiction. Given a real-world adversary \mathcal{A} such that simulator \mathcal{S} outputs fail with non-negligible probability, we construct an attacker \mathcal{B} against the strong unforgeability (SUF) of BBS+ with non-negligible success probability. \mathcal{B} simulates the protocol execution towards \mathcal{A} like \mathcal{S} except the following aspects:

- 1. During the simulation of the initialization phase of $\mathcal{F}_{\mathsf{Prep}}$, instead of sampling $\mathsf{sk} \overset{\$}{\leftarrow} \mathbb{Z}_p$ and computing $\mathsf{pk} = g_2^{\mathsf{sk}}$, \mathcal{B} returns pk^* obtained from the SUF-challenger. Since the SUF-challenger samples the key exactly as the simulator \mathcal{S} , this step of the simulations is indistinguishable towards \mathcal{A} .
- 2. During the Sign phase, upon receiving (sign, sid, ssid, \mathcal{T} , m, i) from \mathcal{F}_{tsig} for honest party P_i , the computation of signature shares of the honest parties is modified as follows:
 - Request the signing oracle of the SUF-game on message \mathbf{m} to obtain signature $\sigma = (A, e, s)$. This signature is forwarded to \mathcal{F}_{tsig} on receiving (sign, sid, ssid, \mathcal{T}, \mathbf{m}) from \mathcal{F}_{tsig} .
 - (sign, sid, ssid, \mathcal{T} , m) from \mathcal{F}_{tsig} .

 Compute $(a_j, e_j, s_j, \delta_j, \alpha_j) \leftarrow \text{Tuple}(\text{ssid}, \mathcal{T}, j)$ and (A_j, e_j, s_j) according to the protocol specification for every corrupted party $P_j \in \mathcal{T} \cap \mathcal{C}$.
 - Sample random index $k \stackrel{\$}{\leftarrow} \mathcal{T} \setminus \mathcal{C}$.
 - For all honest parties except P_k sample random signature share, i.e., $\forall P_i \in (\mathcal{T} \setminus \mathcal{C}) \setminus \{P_k\} : (A_i, \delta_i, e_i, s_i) \stackrel{\$}{\leftarrow} (\mathbb{G}_1, \mathbb{Z}_p, \mathbb{Z}_p, \mathbb{Z}_p).$
 - For P_k sample random $\delta_k \stackrel{\$}{\leftarrow} \mathbb{Z}_p$ and compute $e_k = e \sum_{\ell \in \mathcal{T} \setminus \{k\}} e_\ell$, $s_k = s \sum_{\ell \in \mathcal{T} \setminus \{k\}} s_\ell$, and

$$A_k = \frac{A^{\sum_{\ell \in \mathcal{T}} \delta_\ell}}{\prod_{\ell \in \mathcal{T} \setminus \{k\}} A_\ell}.$$

It is easy to see that e_i and s_i are sampled at random by both, \mathcal{S} and \mathcal{B} . Moreover, δ_i is a share of $a(\mathsf{sk} + e)$ in the simulation by \mathcal{S} and since the random value a works as a random mask, it has the same distribution as in the simulation by \mathcal{B} . Finally, the A_i values yield a valid signature in \mathcal{B} . Therefore, the simulation of the Sign phase of \mathcal{B} and \mathcal{S} are indistinguishable to \mathcal{A} .

Finally, \mathcal{B} needs to provide a strong forgery to the SUF-challenger. Here, we use the fact that \mathcal{S} outputs fail with non-negligible probability either in the Sign or the Verify phase. As the interaction of \mathcal{B} with \mathcal{A} is indistinguishable, \mathcal{B} outputs fail with non-negligible probability as well. Whenever \mathcal{B} outputs fail, it forwards the pair (\mathbf{m}^*, σ^*) obtained in the Sign or Verify phase to the SUF-challenger.

It remains to show that \mathcal{B} successfully wins the SUF-game. In order to be a valid forgery, it must hold that (1) Verify_{pk*}(\mathbf{m}^*, σ^*) = 1 and (2) (\mathbf{m}^*, σ^*) was not returned by the signing oracle before. (1) is trivially true, since \mathcal{B} only outputs fail if this condition holds. For (2), we note that \mathcal{A} has never seen σ^* as output from \mathcal{F}_{tsig} , since \mathcal{B} checks that (sig, sid, ssid, \cdot , \mathbf{m}^*, σ^* , \cdot) was not sent to \mathcal{F}_{tsig} before. However, it might happen that \mathcal{B} obtained σ^* as response to a signing request for message \mathbf{m}^* without forwarding it the to \mathcal{F}_{tsig} (this happens if the environment does not instruct all parties in \mathcal{T} to sign). Since the signing oracle samples e and s at random from \mathbb{Z}_p , the probability that σ^* was returned by the signing oracle is $\leq \frac{q}{p}$, where q is the number of oracle requests and p is the size of the field. While q is a polynomial, p is exponential in the security parameter. Thus, the probability that σ^* hits an unseen response from the signing oracle is negligible in the security parameter. It follows that (\mathbf{m}^*, σ^*) is a valid forgery and \mathcal{B} wins the SUF-game.

Since this contradicts the strong unforgeability of BBS+, it follows that the probability that S outputs fail is negligible.

Combining Lemma 1 and Lemma 2 concludes the proof of Theorem 1.

J Simulator for PCG-based Preprocessing

Here, we state our simulator for proving security of our PCG-based preprocessing. Formally, the security is stated in Theorem 2. We provide a proof sketch of our indistinguishability argument in Appendix K and state the full proof in Appendix L.

Simulator for Preprocessing S

Without loss of generality, we assume the adversary corrupts parties P_1, \ldots, P_{t-1} and parties P_t, \ldots, P_n are honest. S internally uses adversary A.

Initialization.

- Upon receiving (keygen, sid) on behalf of F_{KG} from corrupted party P_j, send (init, sid) on behalf of corrupted P_j to F_{Prep}. Then, wait to receive (corruptedShares, sid, {sk_j}_{j∈C}) from A.
- 2: Upon receiving pk from $\mathcal{F}_{\mathsf{Prep}}$, set $\mathsf{pk}_j = g_2^{\mathsf{sk}_j}$ for $j \in \mathcal{C}$ and compute $\mathsf{pk}_i = \left(\mathsf{pk}/(\mathsf{pk}_1^{L_1, \tau} \cdot \ldots \cdot \mathsf{pk}_{t-1}^{L_1, \tau})\right)^{1/L_i, \tau}$, where $\mathcal{T} := \mathcal{C} \cup \{i\}$, for every honest party P_i . Then, send $(\mathsf{sid}, \mathsf{sk}_j, \mathsf{pk}, \{\mathsf{pk}_\ell\}_{\ell \in [n]})$ to every corrupted party P_i .

• Upon receiving (setup, sid, $\rho_a^{(j)}$, $\rho_s^{(j)}$, $\rho_e^{(j)}$, sk'_j, $\{\mathsf{pk}_\ell^{(j)}\}_{\ell\in[n]}$) on behalf of $\mathcal{F}^{\mathsf{PCG}}_{\mathsf{Setup}}$ from every corrupted party P_j , check that $\mathsf{pk}_\ell^{(j)} = \mathsf{pk}_\ell$ and $g_2^{\mathsf{sk'}_j} = \mathsf{pk}_j$ for $j \in \mathcal{C}$ and $\ell \in [n]$. If any check fails, send (abort, sid) to $\mathcal{F}_{\mathsf{Prep}}$.

Otherwise sample $\rho_a^{(i)}$, $\rho_s^{(i)}$, $\rho_e^{(i)}$ and a dummy secret key share $\widehat{\mathsf{sk}}_i$ for every honest party P_i and simulate the computation of $\mathcal{F}^{\mathsf{PCG}}_{\mathsf{Setup}}$ (i.e., compute all the PCG keys using the values received from the corrupted parties and the values sampled for the honest parties).

- 3: Send keys $(\text{sid}, \mathsf{k}^{\mathsf{VOLE}}_{j,\ell,0}, \mathsf{k}^{\mathsf{VOLE}}_{\ell,j,1}, \mathsf{k}^{\mathsf{(OLE},1)}_{j,\ell,0}, \mathsf{k}^{\mathsf{(OLE},1)}_{\ell,j,1}, \mathsf{k}^{\mathsf{(OLE},1)}_{j,\ell,0}, \mathsf{k}^{\mathsf{(OLE},2)}_{j,\ell,0}, \mathsf{k}^{\mathsf{(OLE},2)}_{j,\ell,0})$
 - $\mathsf{k}_{\ell,j,1}^{(\mathsf{OLE},2)})_{\ell \neq j}$ to every corrupted party P_j .

 Send $(\mathsf{ok},\mathsf{Tuple}(\cdot,\cdot,\cdot))$ to $\mathcal{F}_{\mathsf{Prep}}$, where $\mathsf{Tuple}(\mathsf{ssid},\mathcal{T},j)$ computes $(a_j,e_j,s_j,\delta_j,\alpha_j)$ for corrupted party P_j exactly as P_j computes its tuple in the protocol description.

First, expand for every $\ell \in \mathcal{T} \setminus \{j\}$:

$$\begin{split} &(\mathbf{a}_j, \mathbf{c}^{\mathsf{VOLE}}_{j,\ell,0}) = \mathsf{PCG}_{\mathsf{VOLE}}.\mathsf{Expand}(0, \mathsf{k}^{\mathsf{VOLE}}_{j,\ell,0})\,,\\ &(\mathsf{sk}_j, \mathbf{c}^{\mathsf{VOLE}}_{\ell,j,1}) = \mathsf{PCG}_{\mathsf{VOLE}}.\mathsf{Expand}(1, \mathsf{k}^{\mathsf{VOLE}}_{\ell,j,0})\,,\\ &(\mathbf{a}_j, \mathbf{c}^{(\mathsf{OLE},1)}_{j,\ell,0}) = \mathsf{PCG}_{\mathsf{OLE}}.\mathsf{Expand}(0, \mathsf{k}^{(\mathsf{OLE},1)}_{j,\ell,0})\,,\\ &(\mathbf{s}_j, \mathbf{c}^{(\mathsf{OLE},1)}_{\ell,j,1}) = \mathsf{PCG}_{\mathsf{OLE}}.\mathsf{Expand}(1, \mathsf{k}^{(\mathsf{OLE},1)}_{\ell,j,1})\,,\\ &(\mathbf{a}_j, \mathbf{c}^{(\mathsf{OLE},2)}_{j,\ell,0}) = \mathsf{PCG}_{\mathsf{OLE}}.\mathsf{Expand}(0, \mathsf{k}^{(\mathsf{OLE},2)}_{j,\ell,0})\,,\\ &(\mathbf{e}_j, \mathbf{c}^{(\mathsf{OLE},2)}_{\ell,j,1}) = \mathsf{PCG}_{\mathsf{OLE}}.\mathsf{Expand}(1, \mathsf{k}^{(\mathsf{OLE},2)}_{\ell,j,1})\,. \end{split}$$

Next, set $a_j = \mathbf{a}_j[\mathsf{ssid}], e_j = \mathbf{e}_j[\mathsf{ssid}], s_j = \mathbf{s}_j[\mathsf{ssid}], c_{(j,\ell,0)}^{\mathsf{VOLE}} = \mathbf{c}_{(j,\ell,0)}^{\mathsf{VOLE}}[\mathsf{ssid}], c_{(\ell,j,1)}^{\mathsf{VOLE}}[\mathsf{ssid}], c_{(j,\ell,0)}^{(\mathsf{OLE},d)} = \mathbf{c}_{(j,\ell,0)}^{(\mathsf{OLE},d)}[\mathsf{ssid}] \text{ and } c_{(\ell,j,1)}^{(\mathsf{OLE},d)} = \mathbf{c}_{(\ell,j,1)}^{(\mathsf{OLE},d)}[\mathsf{ssid}] \text{ for } \ell \in \mathcal{T} \setminus \{j\} \text{ and } d \in \{1,2\} \text{ and compute}$

$$\begin{split} \alpha_j &= a_j s_j + \sum_{\ell \in \mathcal{T} \backslash \{j\}} c_{\ell,j,1}^{(\mathsf{OLE},1)} - c_{j,\ell,0}^{(\mathsf{OLE},1)} \,, \\ \delta_j &= a_j (L_{j,\mathcal{T}} \mathsf{sk}_j + e_j) \\ &+ \sum_{\ell \in \mathcal{T} \backslash \{j\}} \left(L_{j,\mathcal{T}} c_{\ell,j,1}^{\mathsf{VOLE}} - L_{\ell,\mathcal{T}} c_{j,\ell,0}^{\mathsf{VOLE}} + c_{\ell,j,1}^{(\mathsf{OLE},2)} - c_{j,\ell,0}^{(\mathsf{OLE},2)} \right) \end{split}$$

Tuple. Upon receiving (tuple, sid, ssid, \mathcal{T}) from \mathcal{Z} on behalf of corrupted party P_j , forward message (tuple, sid, ssid, \mathcal{T}) to \mathcal{A} and output whatever \mathcal{A} outputs.

K Indistinguishability Proof Sketch of Theorem 2

We prove indistinguishability between the ideal-world execution and the real-world execution via a sequence of hybrid experiments. We start with Hybrid_0 which is the ideal-world execution and end up in Hybrid_7 being identical to the real-world execution. By showing indistinguishability between each subsequent pair of hybrids, it follows that the ideal and real-world execution are indistinguishable. In particular, we show indistinguishability between the joint distribution of the adversary's view and the outputs of the honest parties in Hybrid_i and Hybrid_{i+1} for $i=0,\ldots,6$. In the following we sketch the proof outline and defer the full proof to Appendix L.

 $\frac{\mathsf{Hybrid}_1:}{\mathsf{the\ ideal}}$ In this hybrid experiment, we inline the description of the simulator \mathcal{S} , the ideal functionality $\mathcal{F}_{\mathsf{Prep}}$ and the outputs of the honest parties. Since this is only a syntactical change, the distribution is identical to the one of Hybrid_0 .

Hybrid₂: Instead of sampling the secret key sk at random from \mathbb{Z}_p , we sample a random polynomial $F(x) \in \mathbb{Z}_p[X]$ of degree t-1 such that $F(j) = \mathsf{sk}_j$ for every $j \in \mathcal{C}$. The secret key is then defined as $\mathsf{sk} = F(0)$.

Note that the adversary knows only t-1 shares of the polynomial which give no information about sk . This is due to the information-theoretically secrecy of Shamir's secret sharing. It follows that Hybrid_1 and Hybrid_2 are perfectly indistinguishable.

 $\frac{\text{Hybrid}_3:}{\text{defined.}}$ In this hybrid, we change the way honest parties' secret key shares are defined. Instead of sampling random dummy key shares, we derive the key shares from the polynomial introduced in the last hybrid. In more detail, the key share of honest party P_i is computed as $\mathsf{sk}_i = F(i)$. This change effects the PCG key generation as the dummy key share is replaced by sk_i for honest party P_i .

To show indistinguishability between Hybrid_2 and Hybrid_3 , we reduce to the key indistinguishability property of the $\mathsf{PCG}_{\mathsf{VOLE}}$ primitive. More specifically, we introduce a sequence of intermediate hybrids where we only change the secret key of a single honest party in each step.

 $\frac{\mathsf{Hybrid}_4:}{\mathsf{public}}$ In this hybrid, we change the computation of the honest party P_i 's public key share pk_i . Instead of interpolating pk_i it is defined as $\mathsf{pk}_i = g_2^{\mathsf{sk}_i}$. As both ways are equivalent, Hybrid_4 is perfectly indistinguishable from Hybrid_3 .

Hybrid₅: In this hybrid, we make the sampling of the honest parties' outputs of the tuple phase explicit. To this end, we compute the tuple values in two steps. First, we sample values for a_i, e_i and s_i , then we compute α_i and δ_i . For sampling, we distinguish between two cases. (1) For every pair of two honest parties (P_i, P_ℓ) the values are sampled from \mathcal{Y}_{VOLE} and \mathcal{Y}_{OLE} . (2) For every pair of one honest party P_i and one corrupted party P_j , we use the reverse-sampling algorithm of the correlations to compute the correlation outputs of the honest party. We illustrate the idea for a_i, s_i and α_i in the following.

After simulating the PCG key generation of $\mathcal{F}^{PCG}_{Setup}$, the experiment computes once and stores for every $i, \ell \in ([N] \setminus \mathcal{C})$ with $i \neq \ell$:

$$\begin{split} &((\mathbf{a}_i, \mathbf{c}_{i,\ell,0}^{(\mathsf{OLE},1)}), \cdot) \in \mathcal{Y}_{\mathsf{OLE}}(1^{\lambda}, (\rho_a^{(i)}, \rho_s^{(\ell)}), [N])\,, \\ &(\cdot, (\mathbf{s}_i, \mathbf{c}_{\ell,i,1}^{(\mathsf{OLE},1)})) \in \mathcal{Y}_{\mathsf{OLE}}(1^{\lambda}, (\rho_a^{(\ell)}, \rho_s^{(i)}), [N])\,, \end{split}$$

and for every $i \in ([N] \setminus \mathcal{C}), j \in ([N] \cap \mathcal{C})$:

$$\begin{split} &(\mathbf{a}_i, \mathbf{c}_{i,j,0}^{(\mathsf{OLE},1)}) \leftarrow \mathsf{RSample}_{\mathsf{OLE}}(1^{\lambda}, (\rho_a^{(i)}, \rho_s^{(j)}), 0, (\mathbf{s}_j, \mathbf{c}_{i,j,1}^{(\mathsf{OLE},1)}), [N]) \\ &(\mathbf{s}_i, \mathbf{c}_{j,i,1}^{(\mathsf{OLE},1)}) \leftarrow \mathsf{RSample}_{\mathsf{OLE}}(1^{\lambda}, (\rho_a^{(j)}, \rho_s^{(i)}), 1, (\mathbf{a}_j, \mathbf{c}_{j,i,0}^{(\mathsf{OLE},1)}), [N]) \end{split}$$

$$\begin{array}{ll} \text{where} & (\mathbf{a}_j, \mathbf{c}_{j,i,0}^{(\mathsf{OLE},1)}) &= \mathsf{PCG}_{\mathsf{OLE}}.\mathsf{Expand}(0, \mathsf{k}_{j,i,0}^{(\mathsf{OLE},1)}) \quad \text{and} \\ (\mathbf{s}_j, \mathbf{c}_{i,j,1}^{(\mathsf{OLE},1)}) &= \mathsf{PCG}_{\mathsf{OLE}}.\mathsf{Expand}(1, \mathsf{k}_{i,j,1}^{(\mathsf{OLE},1)}). \\ &\quad \mathsf{Then}, \text{ during the tuple phase, for every } j \in \mathcal{T} \setminus \{i\} \text{ let } a_i = \mathbf{a}_i[\mathsf{ssid}], s_i = \mathbf{s}_i[\mathsf{ssid}], c_{i,j,0}^{(\mathsf{OLE},1)} &= \mathbf{c}_{i,j,0}^{(\mathsf{OLE},1)}[\mathsf{ssid}], \text{ and } c_{j,i,1}^{(\mathsf{OLE},1)} &= \mathbf{c}_{j,i,1}^{(\mathsf{OLE},1)}[\mathsf{ssid}] \text{ and compute} \end{array}$$

$$\alpha_i = a_i s_i + \sum_{\ell \in \mathcal{T} \backslash \{i\}} c_{\ell,i,1}^{(\mathsf{OLE},1)} - c_{i,\ell,0}^{(\mathsf{OLE},1)} \,.$$

Similar process is done for the computation of δ_i and e_i . A straightforward calculation shows that resulting tuple values satisfy correlation (4). Note that the reverse-sampling and the correlation sampling outputs uniform correlation outputs and hence the correlation is identically distributed as in Hybrid₄. It follows that the view of the environment is indistinguishable in Hybrid₄ and Hybrid₅.

Hybrid₆: Now, we replace the sampling of correlation outputs for calculating honest parties' tuples (cf. case (1) of previous hybrid) with the expansion of the PCG keys, i.e., instead of using outputs of the \mathcal{Y}_{VOLE} and \mathcal{Y}_{OLE} correlations, we run the $\mathsf{PCG}_\mathsf{VOLE}$ and $\mathsf{PCG}_\mathsf{OLE}$ expansions. For running the PCG expansions, we use the keys obtained during the simulation of $\mathcal{F}_{\mathsf{Setup}}^{\mathsf{PCG}}$ in step (2).

Indistinguishability between Hybrid_5 and Hybrid_6 can be shown via reductions to the pseudorandom \mathcal{Y}_{VOLE} -correlated output property of the PCG_{VOLE} primitive and to the pseudorandom \mathcal{Y}_{OLE} -correlated output property of the PCG_{OLE} primitive, respectively. More precisely, a series of intermediate hybrids can be introduce, where in each hop only a single correlation output is replaced by the output of PCG expansions.

Hybrid₇: Finally, we replace the reverse-sampling in case (2) of Hybrid₅ with the $\overline{\text{PCG ex}}$ pansion. The indistinguishability between Hybrid_6 and Hybrid_7 can be shown via a reduction to the security property of the rPCGs.

Hybrid₇ is the real-world execution, which concludes the proof.

\mathbf{L} Full Indistinguishability Proof of Theorem 2

In this section, we provide the full indistinguishability proof of Theorem 2. The simulator is given in Appendix J.

Hybrid₀: The initial experiment Hybrid₀ denotes the ideal-world execution where simulator S is interacting with the corrupted parties, ideal functionality $\mathcal{F}_{\mathsf{Prep}}$ and internally runs real-world adversary A.

 Hybrid_1 : In this hybrid, we inline the description of the simulator \mathcal{S} , the ideal functionality $\mathcal{F}_{\mathsf{Prep}}$ and the outputs of the honest parties. Since this is only a syntactical change, the joint distribution of the adversary's view and the output of the honest parties is identical to the one of Hybrid₀. We state Hybrid₁ as the starting point, and emphasize only on the changes in the following hybrids.

Hybrid₁

Without loss of generality, we assume the adversary corrupts parties P_1, \ldots, P_{t-1} and parties P_t, \ldots, P_n are honest. S internally uses adversary

Initialization.

- \bullet Upon receiving (keygen, sid) on behalf of \mathcal{F}_{KG} from corrupted party P_j , store (init, sid, P_j). Then, wait to receive (corruptedShares, sid, $\{sk_j\}_{j\in\mathcal{C}}$) from \mathcal{A} .
 - Upon receiving (init, sid) from every honest party, sample the secret $\begin{array}{l} \text{key sk} \xleftarrow{\$} \mathbb{Z}_p \text{ and set } \mathsf{pk} = g_2^{\mathsf{sk}}. \text{ Further, set } \mathsf{pk}_j = g_2^{\mathsf{sk}_j} \text{ for } j \in \mathcal{C} \text{ and} \\ \text{compute } \mathsf{pk}_i = \left(\mathsf{pk}/(\mathsf{pk}_1^{L_{1,\mathcal{T}}} \cdot \ldots \cdot \mathsf{pk}_{t-1}^{L_{1,\mathcal{T}}})\right)^{1/L_{i,\mathcal{T}}}, \text{ where } \mathcal{T} := \mathcal{C} \cup \{i\}, \end{array}$ for every honest party P_i .
- Send (sid, sk_j , pk , $\{\mathsf{pk}_\ell\}_{\ell \in [n]}$) to every corrupted party P_j . Upon receiving (setup, sid, $\rho_a^{(j)}$, $\rho_s^{(j)}$, $\rho_e^{(j)}$, sk_j' , $\{\mathsf{pk}_{\ell}^{(j)}\}_{\ell\in[n]})$ on behalf of $\mathcal{F}_{\mathsf{Setup}}^{\mathsf{PCG}}$ from every corrupted party P_j , check that $\mathsf{pk}_\ell^{(j)} = \mathsf{pk}_\ell$ and $g_2^{\mathsf{sk}_j'} = \mathsf{pk}_j$ for $j \in \mathcal{C}$ and $\ell \in [n]$. If any check fails, honest parties output abort.

 Otherwise sample $\rho_a^{(i)}, \rho_s^{(i)}, \rho_e^{(i)}$ and a dummy secret key share $\widehat{\mathsf{sk}}_i$ for every honest party P_i and simulate the computation of $\mathcal{F}^{\mathsf{PCG}}_{\mathsf{Setup}}$ (i.e., compute all the PCG keys using the values received from the corrupted parties and the values sampled for the honest parties).
- $(\mathsf{sid}, \mathsf{k}^{\mathsf{VOLE}}_{j,\ell,0}, \mathsf{k}^{\mathsf{VOLE}}_{\ell,j,1}, \mathsf{k}^{(\mathsf{OLE},1)}_{j,\ell,0})$ • Send $\begin{array}{l} \mathsf{k}^{(\mathsf{OLE},1)}_{\ell,j,1}, \mathsf{k}^{(\mathsf{OLE},2)}_{j,\ell,0}, \mathsf{k}^{(\mathsf{OLE},2)}_{\ell,j,1})_{\ell \neq j} \text{ to every corrupted party } P_j. \\ \mathsf{Store} \quad (\mathsf{ok}, \mathsf{Tuple}(\cdot, \cdot, \cdot)), \quad \text{where} \quad \mathsf{Tuple}(\mathsf{ssid}, \mathcal{T}, j) \end{array}$
 - where Tuple(ssid, \mathcal{T}, j) computes $(a_i, e_i, s_i, \delta_i, \alpha_i)$ for corrupted party P_i exactly as P_i computes its tuple in the protocol description.

First, expand for every $\ell \in \mathcal{T} \setminus \{j\}$:

$$\begin{split} &(\mathbf{a}_j, \mathbf{c}^{\mathsf{VOLE}}_{j,\ell,0}) = \mathsf{PCG}_{\mathsf{VOLE}}.\mathsf{Expand}(0, \mathsf{k}^{\mathsf{VOLE}}_{j,\ell,0})\,,\\ &(\mathsf{sk}_j, \mathbf{c}^{\mathsf{VOLE}}_{\ell,j,1}) = \mathsf{PCG}_{\mathsf{VOLE}}.\mathsf{Expand}(1, \mathsf{k}^{\mathsf{VOLE}}_{\ell,j,0})\,,\\ &(\mathbf{a}_j, \mathbf{c}^{(\mathsf{OLE},1)}_{j,\ell,0}) = \mathsf{PCG}_{\mathsf{OLE}}.\mathsf{Expand}(0, \mathsf{k}^{(\mathsf{OLE},1)}_{j,\ell,0})\,,\\ &(\mathbf{s}_j, \mathbf{c}^{(\mathsf{OLE},1)}_{\ell,j,1}) = \mathsf{PCG}_{\mathsf{OLE}}.\mathsf{Expand}(1, \mathsf{k}^{(\mathsf{OLE},1)}_{\ell,j,1})\,,\\ &(\mathbf{a}_j, \mathbf{c}^{(\mathsf{OLE},2)}_{j,\ell,0}) = \mathsf{PCG}_{\mathsf{OLE}}.\mathsf{Expand}(0, \mathsf{k}^{(\mathsf{OLE},2)}_{j,\ell,0})\,,\\ &(\mathbf{e}_j, \mathbf{c}^{(\mathsf{OLE},2)}_{\ell,j,1}) = \mathsf{PCG}_{\mathsf{OLE}}.\mathsf{Expand}(1, \mathsf{k}^{(\mathsf{OLE},2)}_{\ell,j,1})\,. \end{split}$$

Next, set $a_j = \mathbf{a}_j[\mathsf{ssid}], e_j = \mathbf{e}_j[\mathsf{ssid}], s_j = \mathbf{s}_j[\mathsf{ssid}], c_{(j,\ell,0)}^{\mathsf{VOLE}} = \mathbf{c}_{(j,\ell,0)}^{\mathsf{VOLE}}[\mathsf{ssid}], c_{(\ell,j,1)}^{\mathsf{VOLE}}[\mathsf{ssid}], c_{(j,\ell,0)}^{(\mathsf{OLE},d)} = \mathbf{c}_{(j,\ell,0)}^{(\mathsf{OLE},d)}[\mathsf{ssid}] \text{ and } c_{(\ell,j,1)}^{(\mathsf{OLE},d)} = \mathbf{c}_{(\ell,j,1)}^{(\mathsf{OLE},d)}[\mathsf{ssid}] \text{ for } \ell \in \mathcal{T} \setminus \{j\} \text{ and } d \in \{1,2\} \text{ and compute}$

$$\begin{split} \alpha_j &= a_j s_j + \sum_{\ell \in \mathcal{T} \backslash \{j\}} c_{\ell,j,1}^{(\mathsf{OLE},1)} - c_{j,\ell,0}^{(\mathsf{OLE},1)} \,, \\ \delta_j &= a_j (L_{j,\mathcal{T}} \mathsf{sk}_j + e_j) \\ &\quad + \sum_{\ell \in \mathcal{T} \backslash \{j\}} \left(L_{j,\mathcal{T}} c_{\ell,j,1}^{\mathsf{VOLE}} - L_{\ell,\mathcal{T}} c_{j,\ell,0}^{\mathsf{VOLE}} + c_{\ell,j,1}^{(\mathsf{OLE},2)} - c_{j,\ell,0}^{(\mathsf{OLE},2)} \right) \,. \end{split}$$

• The honest parties P_t, \ldots, P_n output pk.

Tuple.

- Upon receiving (tuple, sid, ssid, \mathcal{T}) from \mathcal{Z} on behalf of corrupted party P_j , forward message (tuple, sid, ssid, \mathcal{T}) to \mathcal{A} and output whatever \mathcal{A} outputs.
- Upon receiving (tuple, sid, ssid, \mathcal{T}) from \mathcal{Z} on behalf of honest party P_i , if (sid, ssid, \mathcal{T} , $\{(a_\ell, e_\ell, s_\ell, \delta_\ell, \alpha_\ell)\}_{\ell \in \mathcal{T}}$) is stored, output (sid, ssid, $a_i, e_i, s_i, \delta_i, \alpha_i$). Otherwise, compute $(a_j, e_j, s_j, \delta_j, \alpha_j) \leftarrow \text{Tuple}(\text{ssid}, \mathcal{T}, j)$ for every corrupted party P_j where $j \in \mathcal{C} \cap \mathcal{T}$ and sample $a, e, s \stackrel{\$}{\leftarrow} \mathbb{Z}_p$ and tuples $(a_i, e_i, s_i, \delta_i, \alpha_i)$ over \mathbb{Z}_p for $i \in \mathcal{H} \cap \mathcal{T}$ such that

$$\begin{split} \sum_{\ell \in \mathcal{T}} a_\ell &= a & \sum_{\ell \in \mathcal{T}} e_\ell = e & \sum_{\ell \in \mathcal{T}} s_\ell = s \\ & \sum_{\ell \in \mathcal{T}} \delta_\ell = a(\mathsf{sk} + e) & \sum_{\ell \in \mathcal{T}} \alpha_\ell = as \end{split}$$

Store (sid, ssid, \mathcal{T} , $\{(a_{\ell}, e_{\ell}, s_{\ell}, \delta_{\ell}, \alpha_{\ell})\}_{\ell \in \mathcal{T}}$) and honest party P_i outputs (sid, ssid, $a_i, e_i, s_i, \delta_i, \alpha_i$).

Hybrid₂: In this hybrid, we change the sampling of the secret key sk. Instead of sampling sk in step 1 from \mathbb{Z}_p , we sample a random polynomial $F \in \mathbb{Z}_p[X]$ of degree t-1 such that $F(j) = \mathsf{sk}_j$ for every $j \in \mathcal{C}$. Further, we define $\mathsf{sk} = F(0)$. Since the polynomial is of degree t-1, t evaluation points are required to fully determine F(x). As the adversary knows only t-1 shares, it cannot learn anything about sk . In detail, for every $\mathsf{sk}' \in \mathbb{Z}_p$ there exists a t-th share that defined the polynomial F(x) such that $F(x) = \mathsf{sk}'$. It follows that the views of the adversary are distributed identically and hence Hybrid_2 and Hybrid_3 are perfectly indistinguishable.

<u>Hybrid</u>₃: Next, we use the polynomial F(x) sampled in step 1 to determine the honest parties' secret key shares. In particular, for every honest party P_i the experiment samples $\mathsf{sk}_i = F(i)$. The secret key shares $\{\mathsf{sk}_i\}_{i\in\mathcal{H}}$ are then used for the simulation of $\mathcal{F}^{\mathsf{PCG}}_{\mathsf{Setup}}$ instead of the dummy key shares. In particular, the correctly sampled key shares of the honest parties are used as input to $\mathsf{PCG}_{\mathsf{VOLE}}$. Gen whenever a secret key share of the honest party is used. Since the experiment does not use the dummy key shares at all after these changes, we remove them completely. Note that the sampling of the honest parties' key shares and the generation of the PCG keys are exactly as in the real-world execution.

Indistinguishability between Hybrid_2 and Hybrid_3 can be shown via a series of reductions to the key indistinguishability property of the VOLE PCG. We briefly sketch the proof outline in the following. We define intermediate hybrids $\mathsf{Hybrid}_{2,\ell,k}$ for $\ell \in \{0,\dots,n-(t-1)\}$ and $k \in [n]$, which only differ in the honest parties' key shares that are used in the generation of the VOLE PCG keys. Recall that for every party P_ℓ we generate a VOLE PCG for every other party P_k , where P_ℓ uses its secret key shares as input. We define $\mathsf{Hybrid}_{2,\ell,k}$ such that the key shares derived from polynomial F(x) are used for the first ℓ honest parties in all VOLE PCG instances and for the $(\ell+1)$ -th honest party in the VOLE PCG instances with the first k other parties. For all other VOLE PCG instances, the dummy key shares are used for the honest parties' key shares.

Note that $\operatorname{Hybrid}_{2,0,0} = \operatorname{Hybrid}_2$ and $\operatorname{Hybrid}_{2,n-(t-1),n} = \operatorname{Hybrid}_3$. To show indistinguishability between $\operatorname{Hybrid}_{2,\ell,k}$ and $\operatorname{Hybrid}_{2,\ell,k+1}$ for every $\ell \in \{0,\dots,n-(t-1)\}$, we make a reduction to the key indistinguishability property of the VOLE PCG. In particular, we construct an adversary $\mathcal{A}^{\mathsf{key-ind}}$ from a distinguisher \mathcal{D}_ℓ which distinguishes between $\operatorname{Hybrid}_{2,\ell,k}$ and $\operatorname{Hybrid}_{2,\ell,k+1}$. Upon receiving the shares of the corrupted parties in the hybrid execution, $\mathcal{A}^{\mathsf{key-ind}}$ forwards the key share of the k+1-th corrupted party to the security game. Then, the security game samples two possible key shares for the ℓ -th honest party $\rho_1^{(0)}, \rho_1^{(1)}$, uses one of them in the VOLE PCG key generation and sends the key k_1 for the corrupted party and $\rho_1^{(0)}$ to $\mathcal{A}^{\mathsf{key-ind}}$. Next, $\mathcal{A}^{\mathsf{key-ind}}$ continues the simulation of hybrid $\mathsf{Hybrid}_{2,\ell,k}$ or $\mathsf{Hybrid}_{2,\ell,k+1}$ by sampling the polynomial F(x) using the corrupted key shares and $\rho_1^{(0)}$. Since $\rho_1^{(0)}$ is a random value in \mathbb{Z}_p , F(x) is also a random polynomial. Finally, $\mathcal{A}^{\mathsf{key-ind}}$ uses k_1 as the output of the simulation of $\mathcal{F}_{\mathsf{Setup}}$.

If k_1 was sampled using $\rho_1^{(0)}$, then the simulated experiment is identical to $\mathsf{Hybrid}_{2,\ell,k+1}$ and otherwise it is identical to $\mathsf{Hybrid}_{2,\ell,k}$. It is easy to see that a

successful distinguisher between these two hybrids allows to easily win the key indistinguishability game. Since we assume the VOLE PCG to satisfy the key indistinguishability property, this leads to a contradiction. Thus, the two hybrids are indistinguishable.

 $\frac{\mathsf{Hybrid_4}}{\mathsf{the}}$ In this hybrid, we derive the honest parties public key shares pk_i from the secret key shares sk_i instead of interpolating them from pk and the corrupted shares. More precisely, in $\mathsf{Hybrid_3}$ the public key share of honest party P_i was computed as

$$\mathsf{pk}_i = \left(\mathsf{pk}/(\mathsf{pk}_1^{L_{1,\mathcal{T}}} \cdot \ldots \cdot \mathsf{pk}_{t-1}^{L_{1,\mathcal{T}}})\right)^{1/L_{i,\mathcal{T}}}\,,$$

where $\mathcal{T}:=\mathcal{C}\cup\{i\}$. In Hybrid_4 the public key share is instead computed as $\mathsf{pk}_i=g_2^{\mathsf{sk}_i}$. We show that both definitions are equivalent.

To this end, note that $\mathsf{sk} = \sum_{\ell \in \mathcal{T}} L_{\ell,\mathcal{T}} \mathsf{sk}_{\ell}$ for every set \mathcal{T} of size t, $\mathsf{pk} = g_2^{\mathsf{sk}_j}$ and $\mathsf{pk}_j = g_2^{\mathsf{sk}_j}$ for $j \in \mathcal{C}$. Using this equation we get for $\mathcal{T} = \mathcal{C} \cup \{i\}$

$$\begin{split} \mathsf{pk}_i &= \left(\frac{\mathsf{pk}}{\mathsf{pk}_1^{L_1, \tau} \cdot \ldots \cdot \mathsf{pk}_{t-1}^{L_1, \tau}}\right)^{1/L_{i, \tau}} \\ \Leftrightarrow \mathsf{pk}_i &= \left(\frac{g_2^{\mathsf{sk}}}{g_2^{L_1, \tau \mathsf{sk}_1} \cdot \ldots \cdot g_2^{L_1, \tau \mathsf{sk}_{t-1}}}\right)^{1/L_{i, \tau}} \\ \Leftrightarrow \mathsf{pk}_i &= \left(\frac{g_2^{\sum_{\ell \in \tau} L_{\ell, \tau} \mathsf{sk}_{\ell}}}{g_2^{L_{1, \tau} \mathsf{sk}_1} \cdot \ldots \cdot g_2^{L_{1, \tau} \mathsf{sk}_{t-1}}}\right)^{1/L_{i, \tau}} \\ \Leftrightarrow \mathsf{pk}_i &= \left(g_2^{L_{i, \tau} \mathsf{sk}_i}\right)^{1/L_{i, \tau}} \\ \Leftrightarrow \mathsf{pk}_i &= g_2^{\mathsf{sk}_i} \end{split}$$

As public key shares are equivalent in both hybrids, the view of the adversary is identical distributed. Hence, Hybrid_3 and Hybrid_4 are perfectly indistinguishable.

Hybrid₅: In this hybrid, we derive the sampling the honest parties' outputs of the tuple phase from correlation samples and reverse sampling. To this end, we distinguish two cases. (1) For every pair of honest parties (P_i, P_ℓ) , the values are sampled from \mathcal{Y}_{VOLE} and \mathcal{Y}_{OLE} . (2) For every pair of one honest party P_i and one corrupted party P_j , we take the output of P_j 's PCG expansion and reverse-sample the output of the honest party. More specifically, after simulating the PCG key generation of $\mathcal{F}_{Setup}^{PCG}$, the experiment computes once and stores for

every
$$i, \ell \in ([N] \setminus \mathcal{C})$$
 with $i \neq \ell$:

$$\begin{split} &((\mathbf{a}_i, \mathbf{c}_{i,\ell,0}^{\mathsf{VOLE}}), \cdot) \in \mathcal{Y}_{\mathsf{VOLE}}(1^{\lambda}, (\rho_a^{(i)}, \mathsf{sk}_{\ell})), [N])\,, \\ &(\cdot, (\mathsf{sk}_i, \mathbf{c}_{\ell,i,1}^{\mathsf{VOLE}})) \in \mathcal{Y}_{\mathsf{VOLE}}(1^{\lambda}, (\rho_a^{(\ell)}, \mathsf{sk}_i), [N])\,, \\ &((\mathbf{a}_i, \mathbf{c}_{i,\ell,0}^{(\mathsf{OLE},1)}), \cdot) \in \mathcal{Y}_{\mathsf{OLE}}(1^{\lambda}, (\rho_a^{(i)}, \rho_s^{(\ell)}), [N])\,, \\ &(\cdot, (\mathbf{s}_i, \mathbf{c}_{\ell,i,1}^{(\mathsf{OLE},1)})) \in \mathcal{Y}_{\mathsf{OLE}}(1^{\lambda}, (\rho_a^{(\ell)}, \rho_s^{(i)}), [N])\,, \\ &((\mathbf{a}_i, \mathbf{c}_{i,\ell,0}^{(\mathsf{OLE},2)}), \cdot) \in \mathcal{Y}_{\mathsf{OLE}}(1^{\lambda}, (\rho_a^{(i)}, \rho_e^{(\ell)}), [N])\,, \\ &(\cdot, (\mathbf{e}_i, \mathbf{c}_{\ell,i,1}^{(\mathsf{OLE},2)})) \in \mathcal{Y}_{\mathsf{OLE}}(1^{\lambda}, (\rho_a^{(\ell)}, \rho_e^{(i)}), [N])\,, \end{split}$$

and for every $i \in ([N] \setminus \mathcal{C}), j \in ([N] \cap \mathcal{C})$:

$$\begin{split} &(\mathbf{a}_i, \mathbf{c}_{i,j,0}^{\mathsf{VOLE}}) \leftarrow \mathsf{RSample}_{\mathsf{VOLE}}(1^\lambda, (\rho_a^{(i)}, \mathsf{sk}_j), 0, (\mathsf{sk}_j, \mathbf{c}_{i,j,1}^{\mathsf{VOLE}}), [N]) \\ &(\mathsf{sk}_i, \mathbf{c}_{j,i,1}^{\mathsf{VOLE}}) \leftarrow \mathsf{RSample}_{\mathsf{VOLE}}(1^\lambda, (\rho_a^{(j)}, \mathsf{sk}_i), 1, (\mathbf{a}_j, \mathbf{c}_{j,i,0}^{\mathsf{VOLE}}), [N]) \,, \\ &(\mathbf{a}_i, \mathbf{c}_{i,j,0}^{(\mathsf{OLE},1)}) \leftarrow \mathsf{RSample}_{\mathsf{OLE}}(1^\lambda, (\rho_a^{(i)}, \rho_s^{(j)}), 0, (\mathbf{s}_j, \mathbf{c}_{i,j,1}^{(\mathsf{OLE},1)}), [N]) \\ &(\mathbf{s}_i, \mathbf{c}_{j,i,1}^{(\mathsf{OLE},1)}) \leftarrow \mathsf{RSample}_{\mathsf{OLE}}(1^\lambda, (\rho_a^{(j)}, \rho_s^{(i)}), 1, (\mathbf{a}_j, \mathbf{c}_{j,i,0}^{(\mathsf{OLE},1)}), [N]) \,, \\ &(\mathbf{a}_i, \mathbf{c}_{i,j,0}^{(\mathsf{OLE},2)}) \leftarrow \mathsf{RSample}_{\mathsf{OLE}}(1^\lambda, (\rho_a^{(i)}, \rho_e^{(j)}), 0, (\mathbf{e}_j, \mathbf{c}_{i,j,1}^{(\mathsf{OLE},2)}), [N]) \,, \\ &(\mathbf{e}_i, \mathbf{c}_{j,i,1}^{(\mathsf{OLE},2)}) \leftarrow \mathsf{RSample}_{\mathsf{OLE}}(1^\lambda, (\rho_a^{(j)}, \rho_e^{(i)}), 1, (\mathbf{a}_j, \mathbf{c}_{j,i,0}^{(\mathsf{OLE},2)}), [N]) \,, \end{split}$$

where

$$\begin{split} &(\mathbf{a}_{j}, \mathbf{c}_{j,i,0}^{\mathsf{VOLE}}) = \mathsf{PCG}_{\mathsf{VOLE}}.\mathsf{Expand}(0, \mathsf{k}_{j,i,0}^{\mathsf{VOLE}})\,,\\ &(\mathsf{sk}_{j}, \mathbf{c}_{i,j,1}^{\mathsf{VOLE}}) = \mathsf{PCG}_{\mathsf{VOLE}}.\mathsf{Expand}(1, \mathsf{k}_{i,j,1}^{\mathsf{VOLE}})\,,\\ &(\mathbf{a}_{j}, \mathbf{c}_{j,i,0}^{(\mathsf{OLE},1)}) = \mathsf{PCG}_{\mathsf{OLE}}.\mathsf{Expand}(0, \mathsf{k}_{j,i,0}^{(\mathsf{OLE},1)})\,,\\ &(\mathbf{s}_{j}, \mathbf{c}_{i,j,1}^{(\mathsf{OLE},1)}) = \mathsf{PCG}_{\mathsf{OLE}}.\mathsf{Expand}(1, \mathsf{k}_{i,j,1}^{(\mathsf{OLE},1)})\,,\\ &(\mathbf{a}_{j}, \mathbf{c}_{j,i,0}^{(\mathsf{OLE},2)}) = \mathsf{PCG}_{\mathsf{OLE}}.\mathsf{Expand}(0, \mathsf{k}_{j,i,0}^{(\mathsf{OLE},2)})\,,\\ &(\mathbf{e}_{j}, \mathbf{c}_{i,j,1}^{(\mathsf{OLE},2)}) = \mathsf{PCG}_{\mathsf{OLE}}.\mathsf{Expand}(1, \mathsf{k}_{i,j,1}^{(\mathsf{OLE},2)})\,, \end{split}$$

Then, during the tuple phase, for every $j \in \mathcal{T} \setminus \{i\}$ let $a_i = \mathbf{a}_i[\mathsf{ssid}], e_i = \mathbf{e}_i[\mathsf{ssid}], s_i = \mathbf{s}_i[\mathsf{ssid}], c_{i,j,0}^{\mathsf{VOLE}} = \mathbf{c}_{i,j,0}^{\mathsf{VOLE}}[\mathsf{ssid}], c_{j,i,1}^{\mathsf{VOLE}}[\mathsf{ssid}], c_{i,j,0}^{\mathsf{(OLE},1)} = \mathbf{c}_{i,j,0}^{\mathsf{(OLE},1)}[\mathsf{ssid}], c_{j,i,1}^{\mathsf{(OLE},2)} = \mathbf{c}_{i,j,0}^{\mathsf{(OLE},2)}[\mathsf{ssid}], \text{ and } c_{j,i,1}^{\mathsf{(OLE},2)} = \mathbf{c}_{j,i,1}^{\mathsf{(OLE},2)}[\mathsf{ssid}] \text{ and compute according to the protocol specification}$

$$\begin{split} \alpha_i = & a_i s_i + \sum_{\ell \in \mathcal{T} \backslash \{i\}} c_{\ell,i,1}^{(\mathsf{OLE},1)} - c_{i,\ell,0}^{(\mathsf{OLE},1)} \\ \delta_i = & a_i (e_i + L_{i,\mathcal{T}} \mathsf{sk}_i) \\ & + \sum_{\ell \in \mathcal{T} \backslash \{i\}} \left(L_{i,\mathcal{T}} c_{\ell,i,1}^{\mathsf{VOLE}} - L_{\ell,\mathcal{T}} c_{i,\ell,0}^{\mathsf{VOLE}} + c_{\ell,i,1}^{(\mathsf{OLE},2)} - c_{i,\ell,0}^{(\mathsf{OLE},2)} \right) \,. \end{split}$$

We show that the resulting tuple outputs satisfy the same correlation as before. In particular, we show $\sum_{\ell\in\mathcal{T}}\alpha_\ell=as$ and $\sum_{\ell\in\mathcal{T}}\delta_\ell=a(\mathsf{sk}+e)$, where $a=\sum_{\ell\in\mathcal{T}}a_\ell=\sum_{\ell\in\mathcal{T}}F_{\rho_a^{(\ell)}}(x),\ e=\sum_{\ell\in\mathcal{T}}e_\ell=\sum_{\ell\in\mathcal{T}}F_{\rho_e^{(\ell)}}(x)$ and $s=\sum_{\ell\in\mathcal{T}}s_\ell=\sum_{\ell\in\mathcal{T}}F_{\rho_s^{(\ell)}}(x)$. First, we show $\sum_{\ell\in\mathcal{T}}\alpha_\ell=as$:

$$\begin{split} \sum_{\ell \in \mathcal{T}} \alpha_{\ell} &= \sum_{\ell \in \mathcal{T}} \left(a_{\ell} s_{\ell} + \sum_{k \in \mathcal{T} \backslash \{\ell\}} (c_{k,\ell,1}^{(\mathsf{OLE},1)} - c_{\ell,k,0}^{(\mathsf{OLE},1)}) \right) \\ &= \sum_{\ell \in \mathcal{T}} a_{\ell} s_{\ell} + \sum_{\ell \in \mathcal{T}} \sum_{k \in \mathcal{T} \backslash \{\ell\}} \left(c_{k,\ell,1}^{(\mathsf{OLE},1)} - c_{k,\ell,0}^{(\mathsf{OLE},1)} \right) \\ &= \sum_{\ell \in \mathcal{T}} a_{\ell} s_{\ell} + \sum_{\ell \in \mathcal{T}} \sum_{k \in \mathcal{T} \backslash \{\ell\}} \left(F_{\rho_{a}^{(k)}}(x) \cdot F_{\rho_{s}^{(\ell)}}(x) \right) \\ &= \sum_{\ell \in \mathcal{T}} a_{\ell} s_{\ell} + \sum_{\ell \in \mathcal{T}} \sum_{k \in \mathcal{T} \backslash \{\ell\}} a_{k} s_{\ell} \\ &= \sum_{\ell \in \mathcal{T}} \sum_{k \in \mathcal{T}} a_{k} s_{\ell} \\ &= \sum_{\ell \in \mathcal{T}} a_{k} \sum_{k \in \mathcal{T}} s_{\ell} \\ &= as \end{split}$$

Next, we show $\sum_{\ell \in \mathcal{T}} \delta_{\ell} = a(\mathsf{sk} + e)$:

$$\begin{split} \sum_{\ell \in \mathcal{T}} \delta_{\ell} &= \sum_{\ell \in \mathcal{T}} \left(a_{\ell}(L_{\ell,\mathcal{T}} \mathsf{sk}_{\ell} + e_{\ell}) + \sum_{k \in \mathcal{T} \backslash \{\ell\}} L_{\ell,\mathcal{T}} c_{k,\ell,1}^{\mathsf{VOLE}} - L_{k,\mathcal{T}} c_{\ell,k,0}^{\mathsf{VOLE}} \right. \\ &\quad + c_{k,\ell,1}^{(\mathsf{OLE},2)} - c_{\ell,k,0}^{(\mathsf{OLE},2)} \Big) \\ &= \sum_{\ell \in \mathcal{T}} a_{\ell}(L_{\ell,\mathcal{T}} \mathsf{sk}_{\ell} + e_{\ell}) + \sum_{\ell \in \mathcal{T}} \sum_{k \in \mathcal{T} \backslash \{\ell\}} L_{\ell,\mathcal{T}} c_{k,\ell,1}^{\mathsf{VOLE}} - L_{\ell,\mathcal{T}} c_{k,\ell,0}^{\mathsf{VOLE}} \\ &\quad + c_{k,\ell,1}^{(\mathsf{OLE},2)} - c_{k,\ell,0}^{(\mathsf{OLE},2)} \\ &= \sum_{\ell \in \mathcal{T}} a_{\ell}(L_{\ell,\mathcal{T}} \mathsf{sk}_{\ell} + e_{\ell}) + \sum_{\ell \in \mathcal{T}} \sum_{k \in \mathcal{T} \backslash \{\ell\}} a_{k}(L_{\ell,\mathcal{T}} \mathsf{sk}_{\ell} + a_{k} e_{\ell} \\ &= \sum_{\ell \in \mathcal{T}} \sum_{k \in \mathcal{T}} a_{\ell}(L_{\ell,\mathcal{T}} \mathsf{sk}_{\ell} + e_{\ell}) \\ &= \sum_{\ell \in \mathcal{T}} \sum_{k \in \mathcal{T}} a_{k}(L_{\ell,\mathcal{T}} \mathsf{sk}_{\ell} + e_{\ell}) \\ &= \sum_{k \in \mathcal{T}} \sum_{\ell \in \mathcal{T}} a_{k}(L_{\ell,\mathcal{T}} \mathsf{sk}_{\ell} + e_{\ell}) \\ &= \sum_{k \in \mathcal{T}} \sum_{\ell \in \mathcal{T}} a_{\ell}(L_{\ell,\mathcal{T}} \mathsf{sk}_{\ell} + e_{\ell}) \\ &= \sum_{k \in \mathcal{T}} a_{k} \left(\sum_{\ell \in \mathcal{T}} L_{\ell,\mathcal{T}} \mathsf{sk}_{\ell} + e_{\ell} \right) \\ &= a_{\ell}(\mathsf{sk} + e_{\ell}) \end{split}$$

As the tuple values of the honest parties still satisfy the same correlation as in Hybrid_4 , Hybrid_4 and Hybrid_5 are indistinguishable. Note that the reverse-sampling and the correlation sampling outputs uniform correlation outputs and hence the correlation is identically distributed as in Hybrid_4 .

 $\begin{array}{l} \underline{\mathsf{Hybrid}_6}\text{: In this hybrid, we replace the correlation sampling of values of a pair of } \\ \overline{\mathsf{honest}} \ \mathrm{parties} \ \mathrm{with} \ \mathsf{PCG} \ \mathrm{expansions} \ (\mathrm{cf. \ case} \ (1) \ \mathrm{of} \ \mathsf{Hybrid}_5). \ \mathsf{For} \ \mathrm{example, \ instead} \ \mathrm{of} \ \mathrm{sampling} \ ((\mathbf{a}_i, \mathbf{c}^\mathsf{VOLE}_{i,\ell,0}), \cdot) \in \mathcal{Y}_\mathsf{VOLE}(1^\lambda, (\rho_a^{(i)}, \mathsf{sk}_\ell), [N]), \ \mathrm{party} \ P_i \ \mathrm{computes} \ (\mathbf{a}_i, \mathbf{c}^\mathsf{VOLE}_{i,\ell,0}) = \mathsf{PCG}_\mathsf{VOLE}. \mathsf{Expand}(0, \mathsf{k}^\mathsf{VOLE}_{i,\ell,0}). \ \mathsf{The} \ \mathrm{same} \ \mathrm{change} \ \mathrm{is} \ \mathrm{applied} \ \mathrm{to} \ \mathrm{all} \ \mathsf{VOLE} \ \mathrm{and} \ \mathsf{OLE} \ \mathrm{correlations}. \end{array}$

Indistinguishability can be shown via a series of reductions to the pseudorandom \mathcal{Y}_{VOLE} - and \mathcal{Y}_{OLE} -correlated output property of the PCGs. In more detail, we construct a sequence of hybrid experiments where only a single correlation sampling is replaced by a PCG expansion. Then, in the reduction to the pseudorandom correlated output property, in case the challenge bit is 0, the reduction simulates the hybrid where the output is sampled from the correlation, and in case the challenge bit is 1, the output is the PCG expansion. A distinguisher between any pair of hybrid experiments in the sequence helps to construct a successful adversary against the pseudorandom correlated output property. We

conclude that Hybrid_5 and Hybrid_6 are indistinguishable under the assumption of reusable PCGs.

 $\underline{\mathsf{Hybrid}_7}$: Finally, we replace the reverse-sampling in case (2) of Hybrid_5 with the corresponding PCG expansion. For instance, instead of computing

$$(\mathbf{a}_i, \mathbf{c}_{i,j,0}^{\mathsf{VOLE}}) \leftarrow \mathsf{RSample}_{\mathsf{VOLE}}(1^{\lambda}, (\rho_a^{(i)}, \mathsf{sk}_j), 0, (\mathsf{sk}_j, \mathbf{c}_{i,j,1}^{\mathsf{VOLE}}), [N])$$

the honest party computes

$$(\mathbf{a}_i, \mathbf{c}^{\mathsf{VOLE}}_{i,j,0}) = \mathsf{PCG}_{\mathsf{VOLE}}.\mathsf{Expand}(0, \mathsf{k}^{\mathsf{VOLE}}_{i,j,0}).$$

The same change is applied for all other reverse-sampling algorithms.

Analog to the indistinguishability between Hybrid_5 and Hybrid_6 , we can show indistinguishability between Hybrid_6 and Hybrid_7 via a sequence of hybrid experiments. In each hybrid one reverse sampling is replaced by the PCG expansion. Indistinguishability between adjacent hybrids is reduced to the security property of the PCG. Since the only change between two adjacent hybrids is the fact whether the correlation output of an honest party is reverse-sampled given the output of a corrupted party or taken as the PCG expansion, it is easy to see that a distinguisher between these hybrids can be used to construct a successful adversary against the security property.

We end up in Hybrid_7 where all correlation outputs and reverse-sampling outputs are replaced by PCG expansions. As this hybrid does not use any reverse-sampling anymore, we can get rid of the tuple function Tuple .

Now, Hybrid_7 is identical to the real-world execution which concludes the proof.

M Benchmarks of Basic Arithmetic Performance

We report the runtime of basic arithmetic operations in Table 1. The presented numbers might help the reader to assess the performance of system used for benchmarking and provides details for comparisons.

Table 1: Runtime of basic arithmetic operations in the BLS12_381 curve on our evaluation machine. The bit-size of the curve's group order p is 255. The error terms report standard deviation.

Operation	Time
\mathbb{Z}_p addition	$5.092 \text{ ns } \pm 1.049 \text{ ns}$
\mathbb{Z}_p multiplication	$32.045 \text{ ns } \pm 1.556 \text{ ns}$
\mathbb{Z}_p inverse	$2.713~\mu s~\pm 101.973~ns$
\mathbb{G}_1 addition	$1.102~\mu s~\pm 48.571~ns$
\mathbb{G}_2 addition	$3.668~\mu s~\pm 96.867~ns$
\mathbb{G}_1 scalar multiplication	$279.146~\mu s~\pm 14.763~\mu s$
\mathbb{G}_2 scalar multiplication	$0.952 \text{ ms } \pm 0.04 \mu \text{s}$
Pairing	$2.403~\mathrm{ms}~\pm 56.976~\mu\mathrm{s}$

N Evaluation Considering [TZ23]

Concurrently to our work, Tessaro and Zhu [TZ23] proposed and proved security of a more compact BBS+ signature scheme removing the nonce s, and hence, reducing the signature size by one element in \mathbb{Z}_p . The proposed extension translates to our protocol in a straight-forward way as follows. We do no longer need public parameter h_0 . The preprocessing protocol does not generate the shares s_i or α_i . When answering a signing request, the servers compute A_i differently, i.e., $A_i := (g_1 \cdot \prod_{\ell \in [k]} h_\ell^{m_\ell})^{a_i}$, and do not send s_i . The reconstruction of a signature ignores s and outputs the tuple (A, e). When verifying a signature, parties now check if $e(A, y \cdot g_2^e) = e(g_1 \cdot \prod_{\ell \in [k]} h_\ell^{m_\ell}, g_2)$. In the following we call the described protocol the lean version of our protocol.

For us, their optimization has the advantage of removing the necessity of the α values computed during the preprocessing and the computation of the g^{s_i} and g^s term in the signing and verification process. In order to quantify the benefits of this optimization, we have repeated the evaluation presented in Section 6 for the lean version of our protocol and report the changes here.

Online, Signing Request-Dependent Phase. For the online phase, we have implemented the lean version of the protocol and executed benchmarks. The scope of the implementation and the setup of our benchmarks remains unchanged. The results of our benchmarks are reported in Figure 12. The comparison to the non-threshold protocol, also optimized according to [TZ23], is displayed in Figure 13. The size of signing requests does not change in the lean version of our protocol. The size of partial signatures sent by the servers reduces to $(2\lceil \log p \rceil + |\mathbb{G}_1|)$.

Offline, Signing Request-Independent Phase. For the offline phase, we derive the benchmarks for the lean version of our protocol from the original one. To this end, we have measured the execution time of the expansion steps that are removed by the lean version and deduct them from the total runtime. The results are displayed in Figure 15 and Figure 16. In the n-out-of-n setting of the lean version, each party performs four randomization and splits three polynomials. In the t-out-of-n setting, each party performs $2+3\cdot(n-1)$ randomizations and splits just as many polynomials. The time to extract one of the N field elements from a degree-N polynomial remains unchanged.

The communication complexity of a distributed PCG-based preprocessing protocol instantiating the offline, signing request-independent phase of the lean version of our protocol is dominated by a factor of

$$13(nc\tau)^2 \cdot (\log N + \log p) + 4n(c\tau)^2 \cdot \lambda \cdot \log N.$$

In case, the preprocessing decouples seed generation from seed evaluation, servers have to store seeds with a size of at most

$$\log p + 2c\tau \cdot (\lceil \log p \rceil + \lceil \log N \rceil)$$

$$+2 \cdot (n-1) \cdot c\tau \cdot (\lceil \log N \rceil \cdot (\lambda+2) + \lambda + \lceil \log p \rceil)$$

$$+2(n-1) \cdot (c\tau)^{2} \cdot (\lceil \log 2N \rceil \cdot (\lambda+2) + \lambda + \lceil \log p \rceil)$$

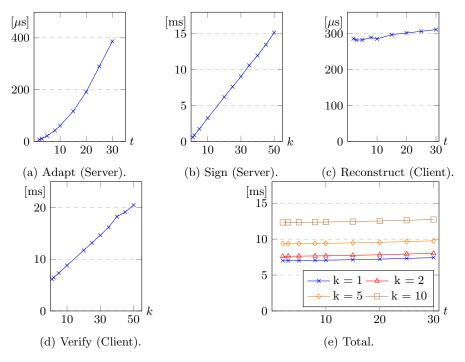


Fig. 12: The runtime of individual phases (a)-(d) and the total online protocol (e) in the protocol version optimized according to [TZ23]. The Adapt phase, describing Steps 5 and 6 of protocol π_{Prep} , and the Reconstruct phase, describing Step 3a of $\pi_{\mathsf{TBBS+}}$, depend on security threshold t. The Sign phase, describing Step 2 of $\pi_{\mathsf{TBBS+}}$, and the signature verification, describing Step 3b depend on the message array size k.

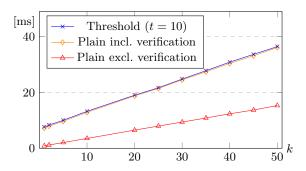


Fig. 13: The total runtime of the lean version of our online protocol in comparison to plain, non-threshold signing (also optimied according to [TZ23]) with and without signature verification in dependence of the size of the message array k. As depicted in Figure 12e, the influence of the number of signers t is insignificant. We choose t=10.

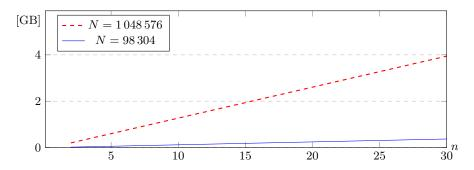


Fig. 14: Storage complexity of the preprocessing material in the lean version of our protocol required for $N \in \{98\,304, 1\,048\,576\}$ signatures depending on the number of servers n.

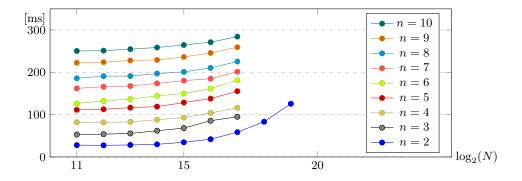


Fig. 15: Computation time in the lean version of our protocol of the seed expansion of all required PCGs in the n-out-of-n setting for different committee sizes $(n \in \{2, \ldots, 10\})$ dependent on the number of generated precomputation tuples N.

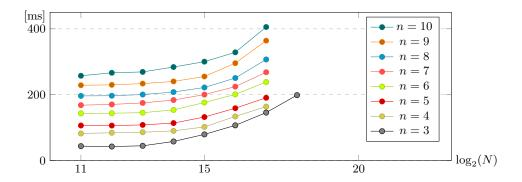


Fig. 16: Computation time in the lean version of our protocol of the seed expansion of all required PCGs in the *t*-out-of-*n* setting for different committee sizes $(n \in \{2, ..., 10\})$ dependent on the number of generated precomputation tuples N.

bits. The expanded precomputation material occupies

$$\log p \cdot (1 + N \cdot (2 + 4 \cdot (n-1)))$$

bits of storage. In Figure 14, we report the concrete storage complexity of the preprocessing material of the lean version of our protocol when instantiating the with $N \in \{98\,304, 1\,048\,576\}$ and p=255 according to the BLS12_381 curve used by our implementation.

The computation cost of the seed expansion is still dominated by the ones of the PCGs for OLE correlations. However, we do no longer need the OLE-generating PCGs for the cross terms $a_i \cdot s_j$, and $a_j \cdot s_i$. It follows that the computation complexity of the seed expansion in the lean version of our protocol is dominated by

$$2 \cdot (n-1) \cdot (4+2|\log(p/\lambda)|) \cdot N \cdot (ct)^2$$

PRG evaluations and $O(nc^2N\log N)$ operations in \mathbb{Z}_p .